

## Magnetic tuning of band topology evidenced by exotic quantum oscillations in the Dirac semimetal EuMnSb<sub>2</sub>

Kan Zhao, Xuejiao Chen, Zhaosheng Wang, Jinyu Liu, Jiating Wu, Chuanying Xi, Xiaodong Lv, Lei Li, Zhicheng Zhong, Philipp Gegenwart

### Angaben zur Veröffentlichung / Publication details:

Zhao, Kan, Xuejiao Chen, Zhaosheng Wang, Jinyu Liu, Jiating Wu, Chuanying Xi, Xiaodong Lv, Lei Li, Zhicheng Zhong, and Philipp Gegenwart. 2023. "Magnetic tuning of band topology evidenced by exotic quantum oscillations in the Dirac semimetal EuMnSb<sub>2</sub>." *Physical Review B* 107 (8): L081112. <https://doi.org/10.1103/physrevb.107.l081112>.

### Nutzungsbedingungen / Terms of use:

licgercopyright

Dieses Dokument wird unter folgenden Bedingungen zur Verfügung gestellt: / This document is made available under these conditions:

#### Deutsches Urheberrecht

Weitere Informationen finden Sie unter: / For more information see:

<https://www.uni-augsburg.de/de/organisation/bibliothek/publizieren-zitieren-archivieren/publiz/>



# Magnetic tuning of band topology evidenced by exotic quantum oscillations in the Dirac semimetal EuMnSb<sub>2</sub>

Kan Zhao<sup>1,2,\*</sup>, Xuejiao Chen<sup>3,†</sup>, Zhaosheng Wang<sup>4,‡</sup>, Jinyu Liu<sup>5</sup>, Jiating Wu<sup>4</sup>, Chuanying Xi<sup>4</sup>, Xiaodong Lv<sup>3</sup>, Lei Li<sup>6</sup>, Zhicheng Zhong<sup>3,7,§</sup> and Philipp Gegenwart<sup>1,§</sup>

<sup>1</sup>Experimentalphysik VI, Center for Electronic Correlations and Magnetism, University of Augsburg, 86159 Augsburg, Germany

<sup>2</sup>School of Physics, Beihang University, Beijing 100191, China

<sup>3</sup>CAS Key Laboratory of Magnetic Materials and Devices and Zhejiang Province Key Laboratory of Magnetic Materials and Application Technology, Ningbo Institute of Materials Technology and Engineering, Chinese Academy of Sciences, Ningbo 315201, China

<sup>4</sup>Anhui Province Key Laboratory of Condensed Matter Physics at Extreme Conditions, High Magnetic Field Laboratory of the Chinese Academy of Sciences, Hefei 230031, China

<sup>5</sup>Department of Physics and Astronomy, University of California, Irvine, California 92697, USA

<sup>6</sup>Frontiers Science Center for Flexible Electronics, Xi'an Institute of Flexible Electronics (IFE) and Xi'an Institute of Biomedical Materials and Engineering, Northwestern Polytechnical University, 127 West Youyi Road, Xi'an 710072, China

<sup>7</sup>College of Materials Science and Opto-Electronic Technology, University of Chinese Academy of Sciences, Beijing 100049, China



(Received 9 February 2022; revised 19 December 2022; accepted 7 February 2023; published 22 February 2023)

Interplay between magnetism and electronic band topology is of central current interest in topological matter research. We use quantum oscillations as a powerful tool to probe the evolution of band topology in the Dirac semimetal EuMnSb<sub>2</sub>. The Eu local 4*f* magnetic moments display different antiferromagnetic states below 25 K and a field-polarized phase above 16 T. Upon cooling from 65 K into the field-polarized state, an exotic temperature-dependent shift of oscillation peaks arises, accompanied by the development of nonzero Berry phase and a huge unconventional splitting of the oscillations. Band-structure calculations confirm the change from trivial to nontrivial band topology induced by the ferromagnetic Eu state, classifying EuMnSb<sub>2</sub> as a unique magnetic topological semimetal.

DOI: [10.1103/PhysRevB.107.L081112](https://doi.org/10.1103/PhysRevB.107.L081112)

Topological materials have received increasing attention in recent years due to their intriguing physical properties and potential applications [1–12]. Magnetism can introduce novel transport phenomena to topological systems. Quantum anomalous Hall effect has first been realized in the Cr-doped ferromagnetic (FM) topological insulator (Bi,Sb)<sub>2</sub>Te<sub>3</sub> [13] and later in the intrinsic magnetic topological insulator MnBi<sub>2</sub>Te<sub>4</sub> [14,15]. Under time reversal symmetry breaking, Dirac semimetal will be converted into magnetic Weyl semimetal, with emergent magnetic monopole and chiral anomaly [8–10,12]. Recently, the magnetic Weyl semimetal state has been realized in kagome FM Co<sub>3</sub>Sn<sub>2</sub>S<sub>2</sub> [16,17].

The layered manganese pnictides AMn(Bi/Sb)<sub>2</sub> (A = Ca, Sr, Ba, Eu, and Yb) were reported to host Dirac or Weyl fermions, related to their two-dimensional (2D) Bi/Sb layers [18–39]. The interplay between magnetism and Dirac dispersion induces novel quantum states: EuMnBi<sub>2</sub> and BaMnSb<sub>2</sub> show a bulk quantum Hall effect due to magnetically confined 2D Dirac fermions [26,40,41]. YbMnBi<sub>2</sub> probably features a

magnetic Weyl fermion state, due to spin degeneracy lifted by a canted FM component [31].

Splitting of the spin degeneracy of Dirac bands by magnetism has been claimed to be responsible for the nontrivial Berry phase of SrMnSb<sub>2</sub> with Mn vacancy [30]. However, the small net moment seems insufficient to achieve sizable band splitting [38,42–44]. Taking into account the large moment of Eu<sup>2+</sup>, the more promising system would be EuMn(Bi/Sb)<sub>2</sub>. The Shubnikov–de Haas (SdH) oscillation period in EuMnBi<sub>2</sub> is as low as 20 T [45], hindering a spin-splitting analysis, because the charge carriers will already approach the quantum limit, before Eu moments are fully polarized. This is different in EuMnSb<sub>2</sub>, with oscillation period around 100 T [46].

In this Letter, we report exotic quantum oscillations in Dirac semimetal EuMnSb<sub>2</sub>: an unusual temperature-dependent shift of the high-field quantum oscillation pattern and spin splitting arises upon cooling to the field-polarized state of Eu moments. Berry phase analysis and accompanying band-structure calculations for the antiferromagnetic (AFM) low-field and FM high-field Eu states confirm the emergent nontrivial band topology.

We refer to the Supplemental Material for details on synthesis, structural, and magnetic characterization [47] (see also Refs. [48–58] therein) and start with the magnetic properties of EuMnSb<sub>2</sub> shown in Fig. 1. Above 30 K [Fig. 1(a)], the susceptibility is isotropic along three crystal axes, consistent with the absent orbital component of Eu<sup>2+</sup> moments. Upon

\*Corresponding author: kan\_zhao@buaa.edu.cn

†These authors contributed equally to this work.

‡Corresponding author: zhong@nimte.ac.cn

§Corresponding author: philipp.gegenwart@physik.uni-augsburg.de

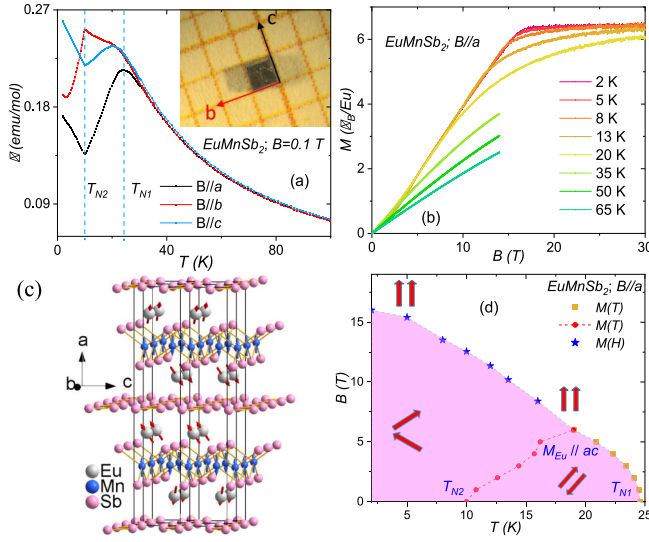


FIG. 1. Magnetic structure and phase diagram of  $\text{EuMnSb}_2$ . (a) Low-temperature susceptibility of  $\text{EuMnSb}_2$  for  $B//a$ ,  $B//b$ , and  $B//c$  under 0.1 T, with an optical image of the single crystal as an inset. (b) Isothermal magnetization  $M(H)$  of  $\text{EuMnSb}_2$  for  $B//a$  up to 30 T at various temperatures. (c) The crystal and magnetic structure of  $\text{EuMnSb}_2$ . Mn sublattices exhibit a C-type AFM order below 350 K. Eu sublattices exhibit an A-type AFM order below 10 K with three-dimensional magnetic orders. (d) Phase diagram of  $\text{EuMnSb}_2$  under  $B//a$ , including the magnetic susceptibility and magnetization data (see text).

cooling, two subsequent phase transitions are resolved. Consistent with neutron scattering [59–61],  $\text{Eu}^{2+}$  moments order in the canted A-type AFM structure below 24 K [46,60,62], which further rotates from the  $ac$  plane towards the  $b$  axis at  $T_{N2} = 10$  K [47,61], clearly evidenced by the  $\chi(T)$  dependence along the three axes. Figure 1(c) [61] shows the orientations of Mn and Eu moments below 10 K.

To map the phase diagram of Eu order for  $B//a$ , we conducted magnetic susceptibility in various fields, shown in Fig. S2(b) [47], and magnetization measurements up to 32 T at different temperatures, displayed in Fig. 1(b). Similar as in its sister compound  $\text{EuMnBi}_2$  [26], the Eu moment saturates at  $6.5\mu_B$  for 16 T at 2 K, slightly below  $7\mu_B$ . Figure 1(d) shows the derived phase diagram for  $B//a$  with indicated Eu spin orientations.

While SdH oscillations are visible already at low fields within the AFM regime and influenced by the Eu-moment rotation (cf. Fig. S5 [47]), we focus on the field-polarized state above 16 T in Fig. 2. Similar as  $(\text{Sr/Ba})\text{MnSb}_2$  [30,40],  $\text{EuMnSb}_2$  exhibits more pronounced SdH oscillations with current along the  $a$  axis [Fig. 2(a)], compared to the  $bc$  plane case [Fig. S4(a)]. To clarify the Landau level (LL) structure, we analyze the SdH oscillations in the conductivity tensors, according to the formula  $\sigma_a = 1/\rho_a$  and  $\sigma_{xx} = \rho_{xx}/(\rho_{xx}^2 + \rho_{xy}^2)$ . Interestingly, the SdH oscillations of  $\sigma_{xx}$  and  $\sigma_a$  resemble each other [see Fig. 2(b) (below 5 K) and Fig. S7(a) (15 K)]. Therefore, both SdH oscillations directly reflect the density of states in the LLs [26].

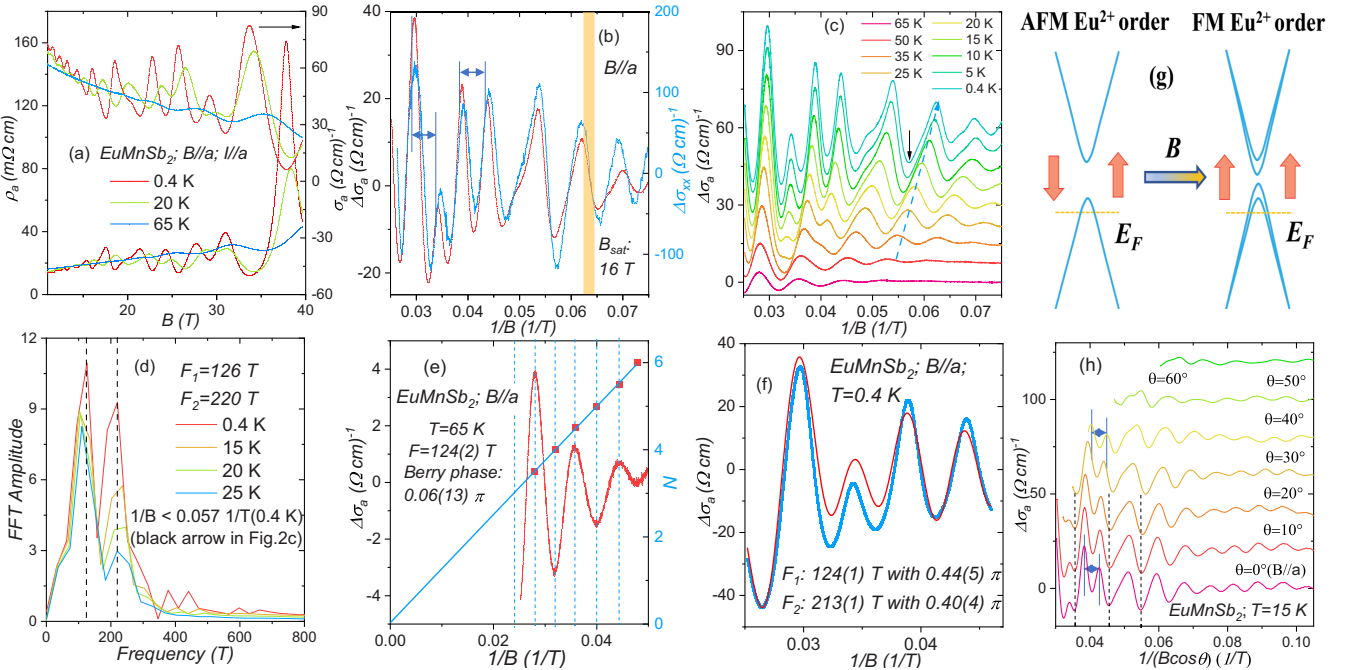


FIG. 2. High-field SdH investigation of  $\text{EuMnSb}_2$ . (a) Out-of-plane resistivity ( $\rho_a$ ) (left) and corresponding conductivity  $\sigma_a$  (right) for  $B//a$  between 11 and 39 T at 0.4, 20, and 65 K, respectively. (b) Quantum oscillations in the out-of-plane,  $\sigma_a$  (0.4 K), and the in-plane conductivity,  $\sigma_{xx}$  (5 K) vs  $1/B$  for  $B//a$ . (c) Quantum oscillations of  $\sigma_a$  vs  $1/B$  for  $B//a$  up to 39 T at various temperatures, which are shifted for clarity. (d) FFT spectra of  $\Delta\sigma_a$  for  $B//a$  under high field at various temperatures. (e) Landau level fan diagram of  $\Delta\sigma_a$  at 65 K. The colored lines represent linear fits with integer LL indices assigned to the minimum of conductivity. (f) Quantum oscillations of  $\Delta\sigma_a$  at 0.4 K with  $1/B < 0.046 \text{ T}^{-1}$ , together with a two-band LK formula fitting curve in red. (g) Qualitative illustration of the spin splitting of the Dirac band from AFM to FM Eu order under magnetic field. (h) Angular dependence of high-field SdH oscillations at 15 K (see text).

Figure 2(c) presents the field dependence of magnetotransport for EuMnSb<sub>2</sub> at various temperatures for  $B//a$  up to 39 T. Generally, thermal fluctuations only lead to an oscillation damping but not to a shift of the peak values, as found for SrMnSb<sub>2</sub> [30]. By contrast, as marked by the dashed nonvertical lines, oscillation peaks are not temperature independent, but significantly shift upon cooling. Similar as in EuMnBi<sub>2</sub> [26], the Eu polarized moment in high fields  $B//a$  continuously increases upon cooling from 65 K [Fig. 1(c)], which seems closely related with the shift of the oscillation peaks.

In addition to the oscillation peak shift [cf. Fig. 2(c)], the huge splitting of the oscillations, indicated by the blue arrows in Fig. 2(b), is most striking. The fast Fourier transformation (FFT) analysis of the oscillations at  $1/B < 0.057 \text{ T}^{-1}$  is shown for different temperatures between 0.4 and 25 K in Fig. 2(d). It displays the two frequencies 126 and 220 T. This is ascribed to the splitting of the Dirac bands in the FM Eu state under high field. Note, that this splitting cannot be explained by the ordinary (Zeeman) spin splitting of quantum oscillations for the following reasons. (1) For the related SrMnSb<sub>2</sub> [30] the Zeeman splitting is restricted to  $T$  below 1.6 K and fields above 40 T. (2) As observed, e.g., in ZrTe<sub>5</sub> [63], Zeeman energy  $E_Z = g\mu_B B$  should gradually increase the oscillation splitting as lower LLs are occupied in contrast to the observed equal distance of  $0.005 \text{ T}^{-1}$ , as marked by the two blue arrows in Fig. 2(b). (3) The strong change in the ratio of peak amplitudes in high field and their significant temperature dependence speaks against the Zeeman origin of oscillation splitting.

At high  $T$  the thermally disordered Eu moments cannot influence the electronic structure, and similarly as for SrMnSb<sub>2</sub> [38] a negligible Berry curvature is expected. Indeed, as shown in Fig. 2(e), the intercept on the LL index axis obtained from the extrapolation of the linear fit in the LL fan diagram is almost zero, i.e.,  $0.03(6)$  at 65 K, with the single oscillation frequency 124 T. Figure 2(f) compares the 0.4 K oscillations in blue with a two-band Lifshitz-Kosevich fit in red [47], similar as applied in other topological semimetals [64]. The fit results frequencies of 124 and 213 T (that are almost identical to those from the FFT analysis) and corresponding Berry phases of  $0.44(5)\pi$  and  $0.40(4)\pi$ , respectively. The left panel of Fig. 2(g) sketches the spin degenerate Dirac band in the low-field region at 15 K, with a single oscillation frequency of 126 T, as observed in Figs. S4(d) and S4(e). Upon further cooling, the FM Eu state induces band splitting as schematically shown in the right panel of Fig. 2(g), with two nontrivial oscillations at 124 and 213 T.

To further study the origin of the unusual spin splitting, we measured the field-angle dependence of SdH oscillations when tilting the field from  $B//a$  towards the  $bc$  plane. Figure 2(h) shows  $\sigma_a$  plotted against  $1/B \cos \theta$  at 15 K in the FM Eu state. For the cylindrical quasi-2D Dirac bands in (Sr/Ba)MnSb<sub>2</sub>, the overall behavior of the quantum oscillations plotted versus  $1/B \cos \theta$  is almost independent of  $\theta$ , except for a slight phase shift above  $70^\circ$  [30,40]. As shown in Fig. 2(h), similar behavior has been observed for EuMnSb<sub>2</sub> only for  $\theta < 20^\circ$ . At larger angles, the oscillation pattern deviates from the vertical dashed line. This implies that the topology of Dirac bands is modified under tilted Eu

moment orientation, leading to deviation from simple cylindrical quasi-2D Dirac bands in EuMnSb<sub>2</sub>.

The normalized distance of oscillation peak at 15 K, indicated by arrows in Fig. 2(h), has identical spacing (of  $0.0044 \text{ T}^{-1}$ ) up to an angle of  $\theta = 40^\circ$ . In the case of the  $g$  factor not exhibiting a large variation with the angle, the Zeeman effect scales with applied magnetic field so that the quantum oscillation splitting would be independent of angle. Thus, the angular-dependent distance of the oscillation peak should be attributed to the dominating spin splitting of Dirac bands in EuMnSb<sub>2</sub>.

To gain further insight, we performed density functional theory (DFT) calculations of the electronic properties for the corresponding Eu<sup>2+</sup> magnetic configurations in EuMnSb<sub>2</sub>. The magnetic order of Mn is fixed in AFM-C type along the  $a$  axis because of its strong exchange interaction, while the magnetic direction of Eu can be altered by external magnetic field and temperature. For simplicity, the calculated magnetic ground state is AFM-A type of Eu along the  $b$  axis. The mBJ band structure of EuMnSb<sub>2</sub> with this magnetic configuration is shown in Fig. 3(a) [47]. There exists nearly linear Dirac bands from Sb- $p$  orbital contributions around high symmetry points  $Y$  (0,0.5,0), as presented in the right side zoomed band structures of Fig. 3(a), where its band gap is about 0.16 eV. The double degeneracy of any  $k$  vector is realized by symmetry operator  $(\bar{1}|0,0,0)$  that combines space inversion symmetry and time reversal symmetry.

The strong external magnetic field turns the magnetic configuration of Eu into the FM state [Fig. 1(d)]. Such a change of spin configuration causes modification of the electronic band structure because of the spin-textured band effect [65–68]. As shown in Fig. 3(b), four top doubly degenerate valence bands of Sb- $p$  orbitals in AFM state are split in the FM case and the band gap decreases to 0.08 eV. Zoomed band structures around high symmetry points  $Y$  [right side of Fig. 3(b)] also clearly show the splitting of the degenerate linear bands. Because of hole doping [47], realistic Fermi energy slightly crosses the two Dirac bands near  $Y$  with high Fermi velocity [as shown in Fig. 3(e)], in contrast to the low Fermi velocity of trivial bands at the  $\Gamma$  point. As shown in Fig. S18, the two quantum oscillation frequencies observed at 0.4 K under high field have been further verified by the DFT calculations [47].

In addition, the touching node line along the high symmetry path  $T$  to  $Z$  (0.5,0.5,0.5) is still kept in the FM case. It is attributed to the nonsymmorphic glide plane  $(m_y|0,0,\frac{1}{2})'$  generating the two-dimensional irreducible representation  $G_2G_2(2)$  [as shown in Fig. 3(b) and Fig. S11]. Here  $m_y$  shows mirror at  $k_y = 0$ ,  $(0,0,\frac{1}{2})$  means translated half distance along out of plane and time reversal symmetry combines with these two operators. Furthermore, we construct an enclosed  $k$  path around the  $T$  point to calculate the Wilson loop which shows a  $\pi$  Berry phase (Figs. S12 and S13) [69]. Here, the quantized nontrivial geometrical phase of occupied electrons might make a contribution to the quantum oscillation signal. Moreover, we calculated the Berry curvature located at  $k_z = 0$  for the whole plane and enlarge the region around the  $Y$  point (0,0.5,0) for two occupied states as illustrated in Figs. 3(c) and 3(d). It can be seen that there are Berry curvature peaks near this  $Y$  point. Two Berry curvature peaks' symbols for the



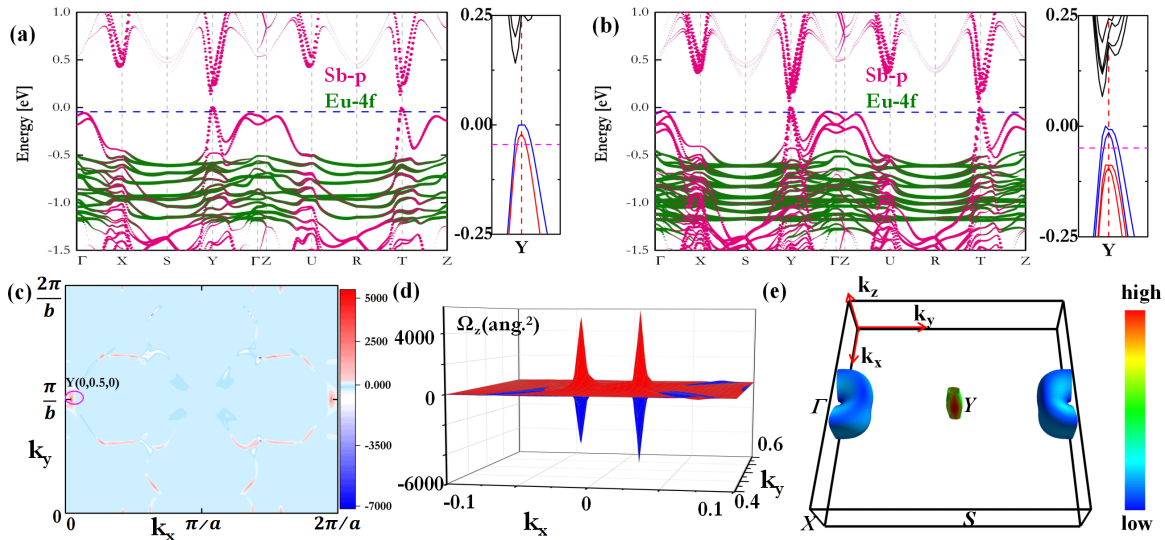


FIG. 3. Electronic properties of  $\text{EuMnSb}_2$ . The mBJ orbital projected band structures with Eu in (a) AFM-A and (b) FM spin configurations, with the spin configuration of Mn fixed in AFM-C type. Doping of 0.01 holes per unit cell reduces  $E_F$  (indicated by dashed lines crossing the Dirac bands) by 0.045 eV (a) and 0.05 eV (b), respectively. (c) Color plot of Berry curvature distribution at the  $k_z = 0$  plane for the band structure of (b), calculated by GGA +  $U$ . (d) Berry curvature distribution near the Y point (0,0.5,0) on the  $k_z = 0$  plane (first and second valence bands in red and blue, respectively). (e) Bulk Fermi surface of FM Eu state with  $E_F = -50$  meV.

specific occupied states [red or blue of Fig. 3(d)] are the same, which might be similar to the two same chiral Weyl points with a small gap. Owing to occupied top linear band electrons contributing to the transport signal, the peak of Berry curvature around the Y point and the nodal line along the T to Z path provides important theoretical insight into the anomalous experimental results.

The complex magnetic phase diagram with different configurations of  $\text{Eu}^{2+}$  localized 4f magnetic moments is key to understand the anomalous quantum oscillations in  $\text{EuMnSb}_2$ . The observed spin splitting of degenerate Sb-p orbital Dirac bands and emergence of nontrivial Berry curvature, indicated by the exotic temperature dependence of the quantum oscillations, opens an interesting perspective to design and control novel topological phases by the help of local 4f electrons.

In conclusion, we observe anomalous magneto quantum transport with a modification of SdH oscillation pattern with temperature in the magnetic topological semimetal  $\text{EuMnSb}_2$ . Our results comprehensively demonstrate the entire process how magnetism modifies the Dirac band with spin degeneracy to acquire a nonzero Berry phase.  $\text{EuMnSb}_2$  semimetal in large magnetic field exemplifies the intriguing quantum transport behavior arising in magnetic topological materials.

The authors thank Igor Mazin, Yuri Skourski, Zhiming Wang, Zhaoliang Liao, Zhigao Sheng, Johannes Knolle, and Valentin Leeb for helpful discussions and experimental support. This work was partially supported by the Science Center of the National Science Foundation of China (52088101), the National Key R&D Program of China (Grants No. 2021YFA0718900 and No. 2017YFA0303602), the Key Research Program of Frontier Sciences of CAS (Grant No. ZDBS-LY-SLH008), the National Nature Science Foundation of China (Grants No. 11974365 and No. 51931011), and K. C. Wong Education Foundation (GJTD-2020-11). The work in Augsburg was supported by the German Science Foundation through SPP1666 (Project No. 220179758), TRR80 (Project No. 107745057), and via the Sino-German Cooperation Group on Emergent Correlated Matter. The work in Beijing was supported by the National Natural Science Foundation of China (Grant No. 12274015), the Beijing Nova Program (Grant No. Z211100002121095), and the Fundamental Research Funds for the Central Universities. The work in Hefei was supported by the National Natural Science Foundation of China (Grant No. 11874359). A portion of this work was performed on the Steady High Magnetic Field Facilities, High Magnetic Field Laboratory, Chinese Academy of Sciences, and supported by the High Magnetic Field Laboratory of Anhui Province.

[1] Z. Wang, Y. Sun, X.-Q. Chen, C. Franchini, G. Xu, H. Weng, X. Dai, and Z. Fang, *Phys. Rev. B* **85**, 195320 (2012).  
 [2] Z. Wang, H. Weng, Q. Wu, X. Dai, and Z. Fang, *Phys. Rev. B* **88**, 125427 (2013).  
 [3] Z. Liu, J. Jiang, B. Zhou, Z. Wang, Y. Zhang, H. Weng, D. Prabhakaran, S. K. Mo, H. Peng, P. Dudin *et al.*, *Nat. Mater.* **13**, 677 (2014).

[4] Z. Liu, B. Zhou, Y. Zhang, Z. Wang, H. Weng, D. Prabhakaran, S.-K. Mo, Z. Shen, Z. Fang, X. Dai *et al.*, *Science* **343**, 864 (2014).  
 [5] M. N. Ali, Q. Gibson, S. Jeon, B. B. Zhou, A. Yazdani, and R. Cava, *Inorg. Chem.* **53**, 4062 (2014).  
 [6] M. Neupane, S.-Y. Xu, R. Sankar, N. Alidoust, G. Bian, C. Liu, I. Belopolski, T.-R. Chang, H.-T. Jeng, H. Lin *et al.*, *Nat. Commun.* **5**, 3786 (2014).

- [7] T. Liang, Q. Gibson, M. N. Ali, M. Liu, R. Cava, and N. Ong, *Nat. Mater.* **14**, 280 (2015).
- [8] H. Weng, C. Fang, Z. Fang, B. A. Bernevig, and X. Dai, *Phys. Rev. X* **5**, 011029 (2015).
- [9] B. Q. Lv, H. M. Weng, B. B. Fu, X. P. Wang, H. Miao, J. Ma, P. Richard, X. C. Huang, L. X. Zhao, G. F. Chen *et al.*, *Phys. Rev. X* **5**, 031013 (2015).
- [10] S.-Y. Xu, I. Belopolski, N. Alidoust, M. Neupane, G. Bian, C. Zhang, R. Sankar, G. Chang, Z. Yuan, C.-C. Lee *et al.*, *Science* **349**, 613 (2015).
- [11] Y. Zhang, Y.-W. Tan, H. L. Stormer, and P. Kim, *Nature (London)* **438**, 201 (2005).
- [12] X.-L. Qi and S.-C. Zhang, *Rev. Mod. Phys.* **83**, 1057 (2011).
- [13] C.-Z. Chang, J. Zhang, X. Feng, J. Shen, Z. Zhang, M. Guo, K. Li, Y. Ou, P. Wei, L.-L. Wang *et al.*, *Science* **340**, 167 (2013).
- [14] Y. Deng, Y. Yu, M. Z. Shi, Z. Guo, Z. Xu, J. Wang, X. H. Chen, and Y. Zhang, *Science* **367**, 895 (2020).
- [15] C. Liu, Y. Wang, H. Li, Y. Wu, Y. Li, J. Li, K. He, Y. Xu, J. Zhang, and Y. Wang, *Nat. Mater.* **19**, 522 (2020).
- [16] E. Liu, Y. Sun, N. Kumar, L. Muechler, A. Sun, L. Jiao, S.-Y. Yang, D. Liu, A. Liang, Q. Xu *et al.*, *Nat. Phys.* **14**, 1125 (2018).
- [17] Q. Wang, Y. Xu, R. Lou, Z. Liu, M. Li, Y. Huang, D. Shen, H. Weng, S. Wang, and H. Lei, *Nat. Commun.* **9**, 3681 (2018).
- [18] J. Park, G. Lee, F. Wolff-Fabris, Y. Y. Koh, M. J. Eom, Y. K. Kim, M. A. Farhan, Y. J. Jo, C. Kim, J. H. Shim, and J. S. Kim, *Phys. Rev. Lett.* **107**, 126402 (2011).
- [19] K. Wang, D. Graf, H. Lei, S. W. Tozer, and C. Petrovic, *Phys. Rev. B* **84**, 220401(R) (2011).
- [20] K. Wang, D. Graf, L. Wang, H. Lei, S. W. Tozer, and C. Petrovic, *Phys. Rev. B* **85**, 041101(R) (2012).
- [21] J. He, D. Wang, and G. Chen, *Appl. Phys. Lett.* **100**, 112405 (2012).
- [22] G. Lee, M. A. Farhan, J. S. Kim, and J. H. Shim, *Phys. Rev. B* **87**, 245104 (2013).
- [23] Y. F. Guo, A. J. Princep, X. Zhang, P. Manuel, D. Khalyavin, I. I. Mazin, Y. G. Shi, and A. T. Boothroyd, *Phys. Rev. B* **90**, 075120 (2014).
- [24] L.-L. Jia, Z.-H. Liu, Y.-P. Cai, T. Qian, X.-P. Wang, H. Miao, P. Richard, Y.-G. Zhao, Y. Li, D.-M. Wang *et al.*, *Phys. Rev. B* **90**, 035133 (2014).
- [25] Y. Feng, Z. Wang, C. Chen, Y. Shi, Z. Xie, H. Yi, A. Liang, S. He, J. He, Y. Peng *et al.*, *Sci. Rep.* **4**, 5385 (2014).
- [26] H. Masuda, H. Sakai, M. Tokunaga, Y. Yamasaki, A. Miyake, J. Shiogai, S. Nakamura, S. Awaji, A. Tsukazaki, H. Nakao *et al.*, *Sci. Adv.* **2**, e1501117 (2016).
- [27] J. Liu, J. Hu, H. Cao, Y. Zhu, A. Chuang, D. Graf, D. Adams, S. Radmanesh, L. Spinu, I. Chiorescu *et al.*, *Sci. Rep.* **6**, 30525 (2016).
- [28] L. Li, K. Wang, D. Graf, L. Wang, A. Wang, and C. Petrovic, *Phys. Rev. B* **93**, 115141 (2016).
- [29] A. Wang, I. Zaliznyak, W. Ren, L. Wu, D. Graf, V. O. Garlea, J. B. Warren, E. Bozin, Y. Zhu, and C. Petrovic, *Phys. Rev. B* **94**, 165161 (2016).
- [30] J. Liu, J. Hu, Q. Zhang, D. Graf, H. Cao, S. Radmanesh, D. Adams, Y. Zhu, G. Cheng, X. Liu *et al.*, *Nat. Mater.* **16**, 905 (2017).
- [31] S. Borisenko, D. Evtushinsky, Q. Gibson, A. Yaresko, K. Koepernik, T. Kim, M. Ali, J. van den Brink, M. Hoesch, A. Fedorov *et al.*, *Nat. Commun.* **10**, 3424 (2019).
- [32] S. Huang, J. Kim, W. Shelton, E. Plummer, and R. Jin, *Proc. Natl. Acad. Sci. U.S.A.* **114**, 6256 (2017).
- [33] J. B. He, Y. Fu, L. X. Zhao, H. Liang, D. Chen, Y. M. Leng, X. M. Wang, J. Li, S. Zhang, M. Q. Xue *et al.*, *Phys. Rev. B* **95**, 045128 (2017).
- [34] J. Liu, J. Hu, D. Graf, T. Zou, M. Zhu, Y. Shi, S. Che, S. Radmanesh, C. Lau, L. Spinu *et al.*, *Nat. Commun.* **8**, 646 (2017).
- [35] R. Kealhofer, S. Jang, S. M. Griffin, C. John, K. A. Benavides, S. Doyle, T. Helm, P. J. W. Moll, J. B. Neaton, J. Y. Chan *et al.*, *Phys. Rev. B* **97**, 045109 (2018).
- [36] C. Yi, S. Yang, M. Yang, L. Wang, Y. Matsushita, S. Miao, Y. Jiao, J. Cheng, Y. Li, K. Yamaura *et al.*, *Phys. Rev. B* **96**, 205103 (2017).
- [37] K. Zhao, E. Golias, Q. H. Zhang, M. Krivenkov, A. Jesche, L. Gu, O. Rader, I. I. Mazin, and P. Gegenwart, *Phys. Rev. B* **97**, 115166 (2018).
- [38] S. V. Ramankutty, J. Henke, A. Schipphorst, R. Nutakki, S. Bron, G. Araizi-Kanoutas, S. Mishra, L. Li, Y. Huang, T. Kim *et al.*, *SciPost Physics* **4**, 010 (2018).
- [39] R. Yang, M. Corasaniti, C. C. Le, Z. Y. Liao, A. F. Wang, Q. Du, C. Petrovic, X. G. Qiu, J. P. Hu, and L. Degiorgi, *Phys. Rev. Lett.* **124**, 137201 (2020).
- [40] H. Sakai, H. Fujimura, S. Sakuragi, M. Ochi, R. Kurihara, A. Miyake, M. Tokunaga, T. Kojima, D. Hashizume, T. Muro *et al.*, *Phys. Rev. B* **101**, 081104 (2020).
- [41] J. Liu, J. Yu, J. L. Ning, H. Yi, L. Miao, L. Min, Y. Zhao, W. Ning, K. Lopez, Y. Zhu *et al.*, *Nat. Commun.* **12**, 4062 (2021).
- [42] Y. Liu, T. Ma, L. Zhou, W. E. Straszheim, F. Islam, B. A. Jensen, W. Tian, T. Heitmann, R. A. Rosenberg, J. M. Wilde *et al.*, *Phys. Rev. B* **99**, 054435 (2019).
- [43] J. Ling, Y. Liu, Z. Jin, S. Huang, W. Wang, C. Zhang, X. Yuan, S. Liu, E. Zhang, C. Huang *et al.*, *Chin. Phys. B* **27**, 017504 (2018).
- [44] J. S. You, I. Lee, E. Choi, Y. Jo, J. Shim, and J. S. Kim, *Curr. Appl. Phys.* **19**, 230 (2019).
- [45] H. Masuda, H. Sakai, M. Tokunaga, M. Ochi, H. Takahashi, K. Akiba, A. Miyake, K. Kuroki, Y. Tokura, and S. Ishiwata, *Phys. Rev. B* **98**, 161108(R) (2018).
- [46] L. Zhang, Z. Sun, A. Wang, Y. Xia, X. Mi, L. Zhang, M. He, Y. Chai, T. Wu, R. Wang *et al.*, *Phys. Rev. B* **104**, 205108 (2021).
- [47] See Supplemental Material at <http://link.aps.org/supplemental/10.1103/PhysRevB.107.L081112> for additional details on methods and results, which includes Refs. [48–58].
- [48] P. E. Blöchl, *Phys. Rev. B* **50**, 17953 (1994).
- [49] J. P. Perdew, A. Ruzsinszky, G. I. Csonka, O. A. Vydrov, G. E. Scuseria, L. A. Constantin, X. Zhou, and K. Burke, *Phys. Rev. Lett.* **100**, 136406 (2008).
- [50] F. Tran and P. Blaha, *Phys. Rev. Lett.* **102**, 226401 (2009).
- [51] G. Kresse and J. Furthmüller, *Phys. Rev. B* **54**, 11169 (1996).
- [52] H. T. Stokes and D. M. Hatch, *J. Appl. Crystallogr.* **38**, 237 (2005).

- [53] Y. Xu, L. Elcoro, Z.-D. Song, B. J. Wieder, M. Vergniory, N. Regnault, Y. Chen, C. Felser, and B. A. Bernevig, *Nature (London)* **586**, 702 (2020).
- [54] L. Elcoro, B. J. Wieder, Z. Song, Y. Xu, B. Bradlyn, and B. A. Bernevig, *Nat. Commun.* **12**, 5965(2021).
- [55] A. A. Mostofi, J. R. Yates, Y.-S. Lee, I. Souza, D. Vanderbilt, and N. Marzari, *Comput. Phys. Commun.* **178**, 685 (2008).
- [56] Q. Wu, S. Zhang, H.-F. Song, M. Troyer, and A. A. Soluyanov, *Comput. Phys. Commun.* **224**, 405 (2018).
- [57] M. Kawamura, *Comput. Phys. Commun.* **239**, 197 (2019).
- [58] P. M. C. Rourke and S. R. Julian, *Comput. Phys. Commun.* **183**, 324 (2012).
- [59] J.-R. Soh, P. Manuel, N. M. B. Schröter, C. J. Yi, F. Orlandi, Y. G. Shi, D. Prabhakaran, and A. T. Boothroyd, *Phys. Rev. B* **100**, 174406 (2019).
- [60] D. Gong, S. Huang, F. Ye, X. Gui, J. Zhang, W. Xie, and R. Jin, *Phys. Rev. B* **101**, 224422 (2020).
- [61] J. M. Wilde, S. X. M. Riberolles, A. Das, Y. Liu, T. W. Heitmann, X. Wang, W. E. Straszheim, S. L. Bud'ko, P. C. Canfield, A. Kreyssig *et al.*, *Phys. Rev. B* **106**, 024420 (2022).
- [62] Z. Sun, A. Wang, H. Mu, H. H. Wang, Z. F. Wang, T. Wu, Z. Y. Wang, X. Y. Zhou, and X. H. Chen, *npj Quantum Mater.* **6**, 94 (2021).
- [63] Y. Liu, X. Yuan, C. Zhang, Z. Jin, A. Narayan, C. Luo, Z. Chen, L. Yang, J. Zou, X. Wu *et al.*, *Nat. Commun.* **7**, 12516 (2016).
- [64] J. Liu, P. Liu, K. Gordon, E. Emmanouilidou, J. Xing, D. Graf, B. C. Chakoumakos, Y. Wu, H. Cao, D. Dessau *et al.*, *Phys. Rev. B* **100**, 195123 (2019).
- [65] P. Jiang, L. Li, Z. Liao, Y. Zhao, and Z. Zhong, *Nano Lett.* **18**, 3844 (2018).
- [66] P. Jiang, C. Wang, D. Chen, Z. Zhong, Z. Yuan, Z.-Y. Lu, and W. Ji, *Phys. Rev. B* **99**, 144401 (2019).
- [67] Z. Liao, P. Jiang, Z. Zhong, and R.-W. Li, *npj Quantum Mater.* **5**, 30 (2020).
- [68] H. Yang, Q. Liu, Z. Liao, L. Si, P. Jiang, X. Liu, Y. Guo, J. Yin, M. Wang, Z. Sheng *et al.*, *Phys. Rev. B* **104**, 214419 (2021).
- [69] Y. Sun, Y. Zhang, C.-X. Liu, C. Felser, and B. Yan, *Phys. Rev. B* **95**, 235104 (2017).