

T/B scaling without quasiparticle mass divergence: YbCo₂Ge₄

Akito Sakai, Kentaro Kitagawa, Kazuyuki Matsubayashi, Makoto Iwatani,
Philipp Gegenwart

Angaben zur Veröffentlichung / Publication details:

Sakai, Akito, Kentaro Kitagawa, Kazuyuki Matsubayashi, Makoto Iwatani, and Philipp Gegenwart. 2016. "T/B scaling without quasiparticle mass divergence: YbCo₂Ge₄." *Physical Review B* 94 (4): 041106(R). <https://doi.org/10.1103/physrevb.94.041106>.

Nutzungsbedingungen / Terms of use:

licgercopyright

Dieses Dokument wird unter folgenden Bedingungen zur Verfügung gestellt: / This document is made available under these conditions:

Deutsches Urheberrecht

Weitere Informationen finden Sie unter: / For more information see:

<https://www.uni-augsburg.de/de/organisation/bibliothek/publizieren-zitieren-archivieren/publiz/>





T/B scaling without quasiparticle mass divergence: YbCo_2Ge_4

Akito Sakai,¹ Kentaro Kitagawa,² Kazuyuki Matsubayashi,³ Makoto Iwatani,⁴ and Philipp Gegenwart¹

¹*Experimental Physics VI, Center for Electronic Correlations and Magnetism, University of Augsburg, Germany*

²*Department of Physics, University of Tokyo, Tokyo 113-0033, Japan*

³*Department of Engineering Science, University of Electro-Communications, Chofu, Tokyo 182-8585, Japan*

⁴*Graduate School of Integrated Arts and Sciences, Kochi University, Kochi 780-8520, Japan*

(Received 16 March 2016; revised manuscript received 28 June 2016; published 8 July 2016)

YbCo_2Ge_4 is a clean paramagnetic Kondo lattice which displays non-Fermi-liquid behavior. We report a detailed investigation of the specific heat, magnetic Grüneisen parameter (Γ_{mag}), and temperature derivative of the magnetization (M) on a high-quality single crystal at temperatures down to 0.1 K and magnetic fields up to 7 T. Γ_{mag} and dM/dT display a divergence upon cooling and obey T/B scaling. Similar behavior has previously been found in several other Yb-based Kondo lattices and related to a zero-field quantum critical point without fine tuning of pressure or composition. However, in the approach of $B \rightarrow 0$ the electronic heat capacity coefficient of YbCo_2Ge_4 saturates at low T , excluding ferromagnetic quantum criticality. This indicates that T/B scaling is insufficient to prove a zero-field quantum critical point.

DOI: 10.1103/PhysRevB.94.041106

Zero-temperature continuous phase transitions, called quantum critical points (QCPs) have been discussed in the context of non-Fermi-liquid (NFL) behavior or unconventional superconductivity [1]. Ce- or Yb-based Kondo lattices, whose ground state sensitively depends on the balance between on-site Kondo screening and intersite magnetic couplings, are prototype materials to study quantum criticality. QCPs have been realized experimentally in several $4f$ -electron-based compounds by composition, pressure, or magnetic field tuning [2]. However, there is an increasing number of materials that are suggested to display quantum criticality upon cooling without tuning any of these parameters. Prominent examples include CeNi_2Ge_2 [3], CeRhSn [4], CeCoIn_5 [5], $\text{Pr}_2\text{Ir}_2\text{O}_7$ [6], $\beta\text{-YbAlB}_4$ [7–9], and the quasicrystal $\text{Au}_{51}\text{Al}_{34}\text{Yb}_{15}$ [10].

It is very unlikely that a compound is accidentally located at such a special point in multidimensional phase space. Chemical substitution studies on CeNi_2Ge_2 indeed suggest that this compound is actually located slightly beyond the QCP on the paramagnetic side [11], though the crossover between quantum critical and Fermi-liquid behavior in the undoped material is too low in T to be detectable. Relatedly, for CeCoIn_5 the QCP is masked by superconductivity and the conclusion of zero-field quantum criticality relies on extrapolation [5]. On the other hand, for CeRhSn [4] and $\text{Pr}_2\text{Ir}_2\text{O}_7$ [6] zero-field quantum criticality originates from strong geometrical frustration which effectively suppresses long-range order. An even more exotic scenario would be the existence of an extended quantum critical regime. Such a quantum critical phase may be sensitive to the application of magnetic fields but stable over a substantial range of applied pressure. Evidence for pressure insensitivity of NFL behavior has been reported for $\beta\text{-YbAlB}_4$ [9] and $\text{Au}_{51}\text{Al}_{34}\text{Yb}_{15}$ [10]. However, the nature of a quantum critical phase, instead of singular QCP, remains unclear.

In this Rapid Communication, we discuss a new Yb-based Kondo lattice, YbCo_2Ge_4 [12], which displays similar temperature over magnetic field, T/B scaling behavior as found previously for $\beta\text{-YbAlB}_4$ [7,8], and the quasicrystal $\text{Au}_{51}\text{Al}_{34}\text{Yb}_{15}$. Note, that in contrast to the case of field-induced QCPs [13,14], it involves the applied field B and not a

tuning parameter $r = (B - B_c)/B_c$, because the critical field $B_c = 0$. We observe a divergence of the magnetic Grüneisen parameter and the temperature derivative of the magnetization dM/dT upon cooling in the limit of zero field similar as in the above mentioned examples. However, the heat capacity coefficient is almost constant in the respective T - B range, excluding quantum criticality as the origin of T/B scaling.

Our material of interest, YbCo_2Ge_4 , is a new stoichiometric Yb-based paramagnetic Kondo lattice [12]. It crystallizes in an orthorhombic structure with two differing Ge sites but only one Co and Yb atomic position, respectively. Clean single crystals, with low residual resistivity $\rho_0 = 2.4 \mu\Omega \text{ cm}$ display NFL behavior such as a $-\ln T$ dependence of the specific heat coefficient C/T between 0.4 and 10 K, enhancement of the nuclear quadrupole resonance (NQR) spin-lattice relaxation rate $(T_1 T)^{-1}$ upon cooling below 100 K, and a $(\rho - \rho_0) \sim T^{1.4}$ dependence between 0.1 and 1.4 K at ambient pressure and zero field [12]. These NFL effects have been interpreted in terms of a QCP without the necessity of fine tuning. Interestingly, the effective moment estimated from the magnetic susceptibility between 30 and 200 K is $\mu_{\text{eff}} = 5.5 \mu_B$, which is larger than the isotropic value for Yb^{3+} of $4.54 \mu_B$, indicating a nearly pure Ising crystalline electric field ground doublet $|J_z \sim \pm 7/2\rangle$ separated by 200 K from the first excited state and thus an almost trivalent valency of Yb [12]. The bulk magnetic susceptibility indicates that the orthorhombic b axis is the magnetic easy direction, while c and a are both hard directions. The low- T magnetic anisotropy amounts to ~ 10 .

A small (0.5 mg mass) high-quality single crystal with improved residual resistivity ratio (RRR) $\rho(300 \text{ K})/\rho(0 \text{ K}) \sim 40$, corresponding to $\rho_0 = 1.8 \mu\Omega \text{ cm}$ was grown by the flux method as described in [12]. The magnetic Grüneisen parameter was directly obtained from the magnetocaloric effect measurement in quasiadiabatic conditions, $\Gamma_{\text{mag}} = T^{-1}(dT/dB)_S$, by utilizing the alternating field technique in a dilution refrigerator [15]. For details, see the Supplemental Material (SM) [16]. The low- T specific heat was measured utilizing both the relaxation and the quasiadiabatic heat-pulse technique and complemented by data taken in the physical property measurement system at elevated T .

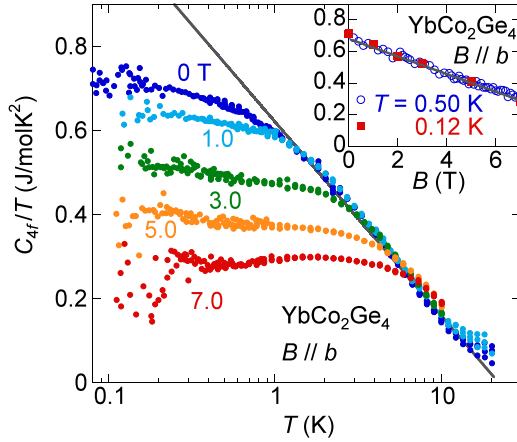


FIG. 1. Temperature dependence of the 4f-electronic contribution of the specific heat divided by temperature, C_{4f}/T , at different fields $B \parallel b$. C_{4f} is obtained after subtracting the nuclear contribution $C_n \sim 1/T^2$ and phonon contribution estimated from the measurement of the reference material LuCo_2Ge_4 [16]. The solid line indicates $C_{4f}/T \sim \ln(T_0/T)$, where $T_0 = 22$ K. The inset displays the magnetic field dependence of C_{4f}/T at 0.12 and 0.5 K.

We first focus on the low-temperature heat capacity. Figure 1 shows the 4f part of the electronic specific heat coefficient after subtraction of nuclear and phonon contributions (cf. SM [16]). While a logarithmic divergence at zero field was observed down to ~ 0.4 K at $B = 0$ previously [12], our result shows a clear deviation from $-\ln T$ below 1 K. This difference may be related to an improvement of the sample quality. A downward convex shape of C/T versus $\ln T$ has often been ascribed to NFL behavior at three-dimensional antiferromagnetic (AF) QCPs. In this case, $C/T = \gamma - c\sqrt{T}$, as shown by Hertz, Millis, and Moriya [17–19]. However, as will be discussed later, this scenario would be incompatible with the temperature dependence of the magnetic Grüneisen parameter and $-dM/dT$. Therefore, we attribute the saturation of the heat capacity coefficient to a crossover from NFL to Fermi-liquid (FL) behavior. With increasing magnetic field, this crossover is shifted to higher temperatures. Similar nondiverging behavior of C_{4f}/T is also observed in the field dependence plotted in the inset of Fig. 1. C_{4f}/T increases almost linearly with decreasing field in a wide field region as indicated by the solid line, except for a very small additional enhancement around zero field at $T = 0.1$ K. Importantly, the heat capacity data indicate a saturation of the quasiparticle mass, incompatible with zero-field quantum criticality.

We now turn to the magnetic Grüneisen parameter. Figure 2(a) shows the temperature dependence of Γ_{mag} at various magnetic fields along the b axis. At $B = 0.05$ T, $\Gamma_{\text{mag}}(T)$ diverges down to the lowest temperature in contrast with the saturation of C_{4f}/T at $B = 0$. With increasing field, Γ_{mag} is suppressed and saturates upon cooling. At the lowest measured field of $B = 0.05$ T a strong divergence is found upon cooling from 1 K (cf. the inset of Fig. 2). The deviation found below 0.3 K is in accordance with the observed T/B scaling (see below). Interestingly, a similar strong T^{-2} divergence of the magnetic Grüneisen parameter has been found for YbRh_2Si_2 at $B_c = 0.06$ T for temperatures above 0.3 K and associated

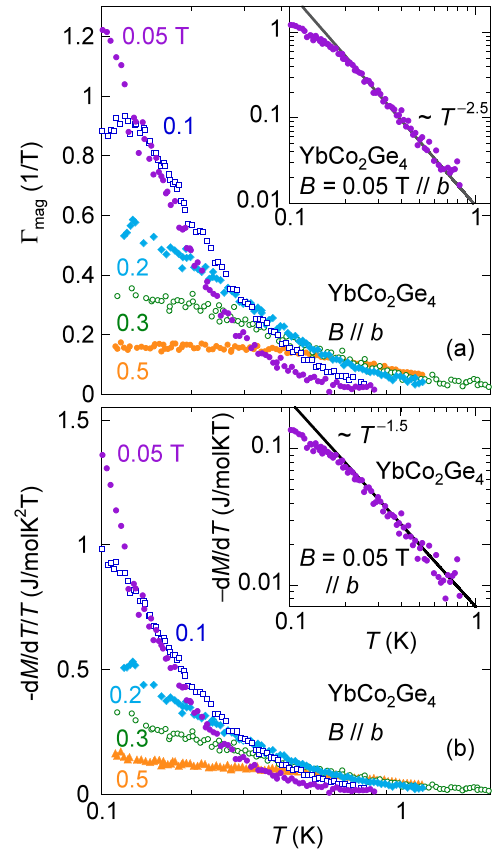


FIG. 2. Temperature dependence of the magnetic Grüneisen parameter Γ_{mag} (a) and $-(dM/dT)/T = \Gamma_{\text{mag}}C/T$ calculated using the heat capacity (b) under various magnetic fields applied parallel to the b axis versus a logarithmic temperature scale. The inset in (a) shows a double-logarithmic plot of Γ_{mag} vs T for $B = 0.05$ T. The solid line represents a $T^{-2.5}$ dependence. The inset in (b) displays the respective $-dM/dT$ behavior. The solid line indicates a $T^{-1.5}$ dependence.

with ferromagnetic (FM) fluctuations [20]. In order to study the possible effect of FM fluctuations in YbCo_2Ge_4 we now concentrate on the temperature derivative of the magnetization, which can be calculated using $-dM/dT = \Gamma_{\text{mag}}C$ from the data of the heat capacity and magnetic Grüneisen parameter.

Figure 2(b) shows the temperature dependence of $-(dM/dT)/T$ at $B \parallel b$. Qualitatively similar behavior as for $\Gamma_{\text{mag}}(T)$ is found. We focus on the data at 0.05 T displayed in the inset of Fig. 2(b). As indicated by the solid line, $-dM/dT \sim T^{-1.5}$, down to 0.2 K. This is a remarkably strong divergence. It implies a $T^{-0.5}$ divergence of the magnetization at small fields, similar as in $\beta\text{-YbAlB}_4$ [8]. The same exponent (-0.5) was also found for the differential susceptibility $\chi(T)$ in $\text{Au}_{51}\text{Al}_{34}\text{Yb}_{15}$ [10] and the Knight shift in YbRh_2Si_2 [21] and a rather similar one (-0.7) for $\chi(T)$ in $\text{YbRh}_2(\text{Si}_{0.95}\text{Ge}_{0.05})_2$ [22]. Such divergences in the $q = 0$ susceptibility indicate the presence of FM fluctuations.

Figure 3 shows the isothermal field dependence of the magnetic Grüneisen parameter (a) and temperature derivative of the magnetization (b). The solid lines indicate the magnetic field dependencies at asymptotically low temperatures as deduced from the scaling behavior

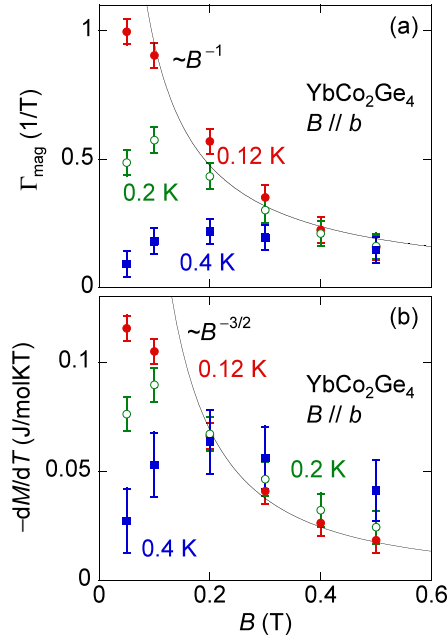


FIG. 3. Magnetic field dependence of Γ_{mag} (a) and $-dM/dT$ (b) for YbCo_2Ge_4 at $B \parallel b$ at various differing temperatures. The solid lines in (a) and (b) indicate B^{-1} and $B^{-3/2}$ dependencies, respectively.

discussed below. These are $\Gamma_{\text{mag}} = (0.095 \pm 0.01)T^{-1}B^{-1}$ and $-dM/dT \sim B^{-3/2}$, respectively. Note that the deviation of the data at 0.12 K at low magnetic fields is caused by the finite temperature effect and fully consistent with the T/B scaling behavior discussed next. Similar exponents for Γ_{mag} and $-dM/dT$ were found in $\beta\text{-YbAlB}_4$ [8] and $\text{Au}_{51}\text{Al}_{34}\text{Yb}_{15}$ [10]. For $\text{YbRh}_2(\text{Si}_{0.95}\text{Ge}_{0.05})_2$ a slightly different behavior, $-dM/dT \sim B^{-4/3}$, has been observed [23].

For $\beta\text{-YbAlB}_4$ a characteristic T/B scaling in the temperature derivative of the magnetization has been observed, which was interpreted as a signature of the zero-field QCP, since there is no critical field subtracted from the applied field [8]. In Figure 4, we show that our data for YbCo_2Ge_4 display the very same type of scaling. The lines indicate the asymptotic temperature dependencies in the limits of small T/B (FL

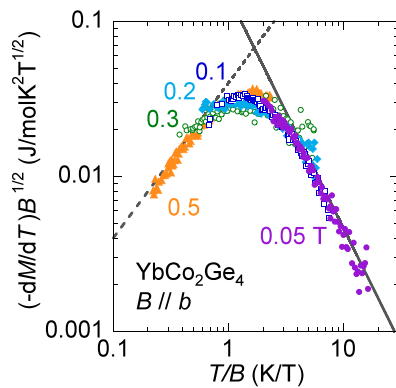


FIG. 4. Scaling plot for the temperature derivative of the magnetization $-dM/dT$, measured at various different magnetic fields. The solid and broken lines represent $-dM/dT \propto T^{-3/2}B$ and $-dM/dT \propto TB^{-3/2}$, respectively.

regime) and large T/B (NFL regime), where $-dM/dT \propto TB^{-3/2}$ (broken line) and $-dM/dT \propto T^{-3/2}B$ (solid line), respectively. The measured data, without exception, collapse on a single curve, spanning two orders of magnitude in T/B . This scaling involves the crossover between the FL and NFL regimes in wide regions of phase space where the Zeeman energy plays the role of the upper boundary of the FL regime [8].

For $\beta\text{-YbAlB}_4$ such scaling has been interpreted in terms of a FL breakdown due to unconventional quantum criticality [8]. However, the clear lack of a quasiparticle mass divergence in YbCo_2Ge_4 excludes this possibility for the latter material. Furthermore, it has been proposed, that zero-field quantum criticality in $\beta\text{-YbAlB}_4$ is not accidental, but rather indicates a quantum critical state or (pressure insensitive) quantum critical phase [8]. Hydrostatic pressure experiments of the electrical resistivity have shown that long-range AF ordering sets in only at pressures beyond 2.5 GPa, while at low pressures a NFL behavior is realized [9]. Similar observations have also been made in the case of $\text{Au}_{51}\text{Al}_{34}\text{Yb}_{15}$ quasicrystal [10]. For $\beta\text{-YbAlB}_4$ an intermediate valence state with $\text{Yb}^{+2.75}$ has been found by x-ray photoemission spectroscopy at 25 K [24] and a mixed valence state has been deduced from the bulk magnetic properties of $\text{Au}_{51}\text{Al}_{34}\text{Yb}_{15}$ quasicrystal as well [10]. The NFL effects on the latter system have been proposed to arise from quantum valence criticality [25]. However, it seems unlikely that a stoichiometric material is naturally located close to such a special point in multiparameter phase space. For YbCo_2Ge_4 , quantum valence critical scenarios can be excluded from the large effective moment observed in the Curie-Weiss behavior of the magnetic susceptibility, which proves a stable Yb^{3+} state in this material [12].

The T/B scaling and divergence of the magnetic Grüneisen parameter taken together would suggest a zero-field FM QCP in YbCo_2Ge_4 . However, the C/T data at low temperatures are clearly incompatible with the theoretical expectation of a logarithmic or even weak power-law divergence for three-dimensional or two-dimensional FM QCPs, respectively [17–19]. Therefore, we need to exclude quantum criticality as the origin of the observed T/B scaling. Previous ^{59}Co NMR/NQR measurements on YbCo_2Ge_4 have found that the spin-lattice relaxation rate $1/T_1T$ increases upon cooling from high temperatures and bends over around 1 K [12]. As shown in the SM [16], the scattering of the data is quite large and does not allow one to distinguish a true saturation from a weak power-law divergence suggested by our dM/dT analysis. Since $1/T_1T$ is proportional to the q averaged susceptibility, disparate behavior between the spin-lattice relaxation rate and the bulk susceptibility may also signal competing finite q and $q = 0$ fluctuations [21]. Another possibility is that a small concentration of paramagnetic impurities, being hardly visible in our heat capacity and the previous NQR measurements (which both were done on crystals of the same batch with very good RRR ~ 40), has a strong influence on the temperature dependence of the magnetization and the magnetic Grüneisen parameter for Kondo lattices with strong FM correlations.

More generally, our results thus indicate that T/B scaling and the divergent magnetic Grüneisen parameter are insufficient for proving a zero-field QCP and confirmation by other properties is required. For geometrically frustrated

CeRhSn, a zero-field QCP has indeed been demonstrated by an additional divergence of the (thermal) Grüneisen ratio $\Gamma \sim \alpha/C$ of thermal expansion to specific heat [4]. Unfortunately, crystals of YbCo₂Ge₄, similar as for β -YbAlB₄, are much too small for high-resolution thermal expansion measurements. From electrical resistivity, displaying power-law behavior with exponents below 2, it is typically difficult to unambiguously prove that a material is located exactly at a QCP. Previous measurements on YbCo₂Ge₄ have been described by a NFL $\Delta\rho \sim T^{1.4}$ dependence between 0.1 and 1.4 K [12], however, it is impossible to exclude a crossover to T^2 behavior below 0.2 K. Preliminary hydrostatic pressure experiments indicate that long-range ordering is observed above 3 GPa at $T > 2$ K, supporting our view that the material is located close to, but not directly at a QCP.

To summarize, the magnetic Grüneisen parameter and temperature derivative of the magnetization in YbCo₂Ge₄

indicate T/B scaling with zero critical field. Since the heat capacity coefficient saturates, however, zero-field quantum criticality is excluded. Interestingly, similar behavior in the magnetic Grüneisen parameter has previously been found in several other Yb-based heavy-fermion metals. Our study indicates that T/B scaling and a respective divergence of the magnetic Grüneisen parameter cannot be taken as direct evidence for a zero-field QCP.

We thank M. Garst and Y. Uwatoko for useful discussions. This work has been partially supported in Japan by projects KAKENHI No. 15K13523 and No. 26707018, and in Germany by the JSPS program for Postdoctoral Fellow Research Abroad. P.G. acknowledges the hospitality of the Aspen Center for Physics (NSF Grant No. 1066293).

-
- [1] N. D. Mathur, F. M. Grosche, S. R. Julian, I. R. Walker, D. M. Freye, R. K. W. Haselwimmer, and G. G. Lonzarich, *Nature (London)* **394**, 39 (1998).
 - [2] H. v. Löhneysen, A. Rosch, M. Vojta, and P. Wölfle, *Rev. Mod. Phys.* **79**, 1015 (2007).
 - [3] R. KÜchler, N. Oeschler, P. Gegenwart, T. Cichorek, K. Neumaier, O. Tegus, C. Geibel, J. A. Mydosh, F. Steglich, L. Zhu, and Q. Si, *Phys. Rev. Lett.* **91**, 066405 (2003).
 - [4] Y. Tokiwa, C. Stingl, M.-S. Kim, T. Takabatake, and P. Gegenwart, *Sci. Adv.* **1**, e1500001 (2015).
 - [5] Y. Tokiwa, E. D. Bauer, and P. Gegenwart, *Phys. Rev. Lett.* **111**, 107003 (2013).
 - [6] Y. Tokiwa, J. J. Ishikawa, S. Nakatsuji, and P. Gegenwart, *Nat. Mater.* **13**, 356 (2014).
 - [7] S. Nakatsuji, K. Kuga, Y. Machida, T. Tayama, T. Sakakibara, Y. Karaki, H. Ishimoto, S. Yonezawa, Y. Maeno, E. Pearson, G. G. Lonzarich, L. Balicas, H. Lee, and Z. Fisk, *Nat. Phys.* **4**, 603 (2008).
 - [8] Y. Matsumoto, S. Nakatsuji, K. Kuga, Y. Karaki, N. Horie, Y. Shimura, T. Sakakibara, A. H. Nevidomskyy, and P. Coleman, *Science* **331**, 316 (2011).
 - [9] T. Tomita, K. Kuga, Y. Uwatoko, P. Coleman, and S. Nakatsuji, *Science* **349**, 506 (2015).
 - [10] K. Deguchi, S. Matsukawa, N. K. Sato, T. Hattori, K. Ishida, H. Takakura, and T. Ishimasa, *Nat. Mater.* **11**, 1013 (2012).
 - [11] T. Fukuhara, H. Kadowaki, N. Aso, T. Takeuchi, T. Kuwai, J. Sakurai, and K. Maezawa, *J. Phys. Soc. Jpn.* **71**, 1360 (2002).
 - [12] K. Kitagawa, Y. Kishimoto, M. Iwatani, T. Nishioka, M. Matsumura, K. Matsubayashi, Y. Uwatoko, S. Maki, J.-I. Yamaura, T. Hattori, and K. Ishida, *arXiv:1407.8274*.
 - [13] L. Zhu, M. Garst, A. Rosch, and Q. Si, *Phys. Rev. Lett.* **91**, 066404 (2003).
 - [14] M. Garst and A. Rosch, *Phys. Rev. B* **72**, 205129 (2005).
 - [15] Y. Tokiwa and P. Gegenwart, *Rev. Sci. Instrum.* **82**, 013905 (2011).
 - [16] See Supplemental Material at <http://link.aps.org/supplemental/10.1103/PhysRevB.94.041106> for details on the adiabatic magnetocaloric effect measurements, the estimation of the 4*f*-electron contribution to the specific heat C_{4f} , and the comparison of the magnetic susceptibility with the ⁵⁹Co-NQR spin-lattice relaxation rate.
 - [17] J. A. Hertz, *Phys. Rev. B* **14**, 1165 (1976).
 - [18] A. J. Millis, *Phys. Rev. B* **48**, 7183 (1993).
 - [19] T. Moriya and T. Takimoto, *J. Phys. Soc. Jpn.* **64**, 960 (1995).
 - [20] Y. Tokiwa, T. Radu, C. Geibel, F. Steglich, and P. Gegenwart, *Phys. Rev. Lett.* **102**, 066401 (2009).
 - [21] K. Ishida, K. Okamoto, Y. Kawasaki, Y. Kitaoka, O. Trovarelli, C. Geibel, and F. Steglich, *Phys. Rev. Lett.* **89**, 107202 (2002).
 - [22] P. Gegenwart, J. Custers, Y. Tokiwa, C. Geibel, and F. Steglich, *Phys. Rev. Lett.* **94**, 076402 (2005).
 - [23] P. Gegenwart, Y. Tokiwa, K. Neumaier, C. Geibel, and F. Steglich, *Physica B (Amsterdam)* **359-361**, 23 (2005).
 - [24] M. Okawa, M. Matsunami, K. Ishizaka, R. Eguchi, M. Taguchi, A. Chainani, Y. Takata, M. Yabashi, K. Tamasaku, Y. Nishino, T. Ishikawa, K. Kuga, N. Horie, S. Nakatsuji, and S. Shin, *Phys. Rev. Lett.* **104**, 247201 (2010).
 - [25] S. Watanabe and K. Miyake, *Phys. Rev. Lett.* **105**, 186403 (2010).