

Spectral properties of heterostructures containing half-metallic ferromagnets in the presence of local many-body correlations

A. Weh, J. Otsuki, H. Schnait, H. G. Evertz, Ulrich Eckern, A. I. Lichtenstein, Liviu Chioncel

Angaben zur Veröffentlichung / Publication details:

Weh, A., J. Otsuki, H. Schnait, H. G. Evertz, Ulrich Eckern, A. I. Lichtenstein, and Liviu Chioncel. 2020. "Spectral properties of heterostructures containing half-metallic ferromagnets in the presence of local many-body correlations." *Physical Review Research* 2 (4): 043263. <https://doi.org/10.1103/physrevresearch.2.043263>.

Spectral properties of heterostructures containing half-metallic ferromagnets in the presence of local many-body correlations

A. Weh^{1,*}, J. Otsuki², H. Schnait³, H. G. Evertz³, U. Eckern¹, A. I. Lichtenstein^{4,5} and L. Chioncel^{6,7}

¹Theoretical Physics II, Institute of Physics, University of Augsburg, 86135 Augsburg, Germany

²Research Institute for Interdisciplinary Science, Okayama University, Okayama 700-8530, Japan

³Institute of Theoretical and Computational Physics, Graz University of Technology, 8010 Graz, Austria

⁴Institute of Theoretical Physics, University of Hamburg, Jungiusstraße 9, 20355 Hamburg, Germany

⁵The Hamburg Centre for Ultrafast Imaging, Luruper Chaussee 149, 22761 Hamburg, Germany

⁶Augsburg Center for Innovative Technologies, University of Augsburg, 86135 Augsburg, Germany

⁷Theoretical Physics III, Center for Electronic Correlations and Magnetism, Institute of Physics, University of Augsburg, 86135 Augsburg, Germany



(Received 10 July 2020; revised 27 October 2020; accepted 28 October 2020; published 19 November 2020)

In this work, we investigate models for bulk, bi-, and multilayers containing half-metallic ferromagnets (HMFs), at zero and at finite temperature, in order to elucidate the effects of strong electronic correlations on the spectral properties (density of states). Our focus is on the evolution of the finite-temperature many-body induced tails in the half-metallic gap. To this end, the dynamical mean-field theory (DMFT) is employed. For the bulk, a Bethe lattice model is solved using a matrix product states based impurity solver at zero temperature and a continuous-time quantum Monte Carlo (CT-QMC) solver at finite temperature. We demonstrate numerically, in agreement with the analytical result, that the tails vanish at the Fermi level at zero temperature. In order to study multilayers, taken to be square lattices within the layers, we use the real-space DMFT extension with the CT-QMC impurity solver. For bilayers formed by the HMF with a band or correlated insulator, we find that charge fluctuations between the layers enhance the finite-temperature tails. In addition, in the presence of interlayer hopping, a coherent quasiparticle peak forms in the otherwise correlated insulator. In the multilayer heterostructure setup, we find that by suitably choosing the model parameters, the tails at the HMF-Mott insulator interface can be reduced significantly and that a high spin polarization is conceivable, even in the presence of long-ranged electrostatic interactions.

DOI: [10.1103/PhysRevResearch.2.043263](https://doi.org/10.1103/PhysRevResearch.2.043263)

I. INTRODUCTION

A half-metal is a material that has a metallic density of states at the Fermi level for one spin channel and simultaneously a band gap for the other spin channel. This extreme asymmetry between the spin channels is the source of great promise for spintronic application [1,2]. Half-metallic electrodes could provide fully spin-polarized currents and large magnetoresistance in giant magnetoresistance and tunnel magnetoresistance devices [2].

Density-functional theory (DFT) [3–6] studies have identified a number of half-metallic bulk compounds, including Heusler alloys [7], double perovskites, transition-metal oxides, chalcogenides, and pnictides. Some of these proposed materials have been realized in experiments. Within DFT, the ground states of these materials are accessible from a single-

particle picture. However, whenever many-body effects are essential, the band theory is expected to fail [8]. In particular, in metallic ferromagnets spin fluctuations play a crucial role [9]. Therefore, the scattering of charge carriers on such magnetic excitations is expected to influence the macroscopic properties of these materials including transport.

Contrary to the itinerant ferromagnets in which states near the Fermi level are quasiparticles for both spin projections, in half-metallic ferromagnets (HMFs) an important role is played by incoherent nonquasiparticle (NQP) states. These occur near the Fermi level in the energy gap [10–13], and their tails cross the Fermi level and produce significant depolarization effects [2]. The density of the NQP states vanishes at the Fermi level but increases strongly on an energy scale of the order of the characteristic magnon frequency. Note the clear distinction between the minority and majority half-metallic cases, corresponding to almost empty and almost full occupation of the insulating spin channel. While for the minority gap HMF the NQP states are located just above the Fermi level, for the majority gap HMF they appear just below the Fermi level. The NQP states are expected to contribute to several physical properties such as polarization, specific heat, and transport [2,14]. In the limit of very strong interactions and close to a completely polarized band, a significant

*andreas.weh@physik.uni-augsburg.de

Published by the American Physical Society under the terms of the Creative Commons Attribution 4.0 International license. Further distribution of this work must maintain attribution to the author(s) and the published article's title, journal citation, and DOI.

logarithmic singularity exists in the imaginary part of the Green's function, which corresponds to a finite jump in the density of states [15]. Edwards and Herz investigated the stability of the saturated ferromagnetic state using Green's function methods, which agree in the limit of large interactions with variational calculations [16].

It should be noted that dynamical mean-field theory (DMFT) yields qualitatively similar results in the limit of large U/t [17]: The saturated ferromagnetic state is stable; however, for realistic values of U its stability is far from being obvious. (As usual, U and t denote the local interaction and the hopping amplitude, respectively.) DMFT [18–21] in combination with first-principles [22,23] calculations have been performed for the prototype HMF, NiMnSb [24], other Heusler alloys [25,26], zinc-blende structure compounds [27,28], and CrO₂ [29]. Using cluster approaches beyond the local DMFT, the many-body features were found to be enhanced [30,31]. While these effects have been studied for bulk half-metallic systems, less is known for heterostructures containing half-metals except some specific cases of zinc-blende structures [32,33].

In this paper, we describe the behavior of the many-body induced tails in the half-metallic gap for bulk systems as well as for multilayers using model studies. In our approach, we consider bi- and multilayers consisting of a finite number of half-metallic layers in contact with different numbers of metallic or insulating layers. It is expected that away from the interface half-metallicity is preserved on the HMF side. At the interface region, parameter optimization is important to preserve half-metallicity. This involves the control of electronic states in the vicinity of the gap to increase the spin polarization (i.e., reduce the interaction-induced tails) at finite temperatures. In order to produce a half-metal in the interface, a band gap at the Fermi level either in the minority- or majority-spin spectral function (density of states) needs to be created.

Using different single-band Hubbard Hamiltonians on distinct layers allows for optimization of their parameters such as the magnitude of the interlayer hoppings, strength of local interactions, on-site energies, and Zeeman splittings. Therefore, we study such Hubbard Hamiltonians [34] for the multilayer using the DMFT and its real space extension (R-DMFT) [35,36]. R-DMFT considers a purely local self-energy for the strong electron correlation in the layers. To study electronic charge reconstruction, we extend the Hubbard Hamiltonian to include long-ranged Coulomb repulsion between the layers. We treat the latter on a mean-field level, calculating the electrostatic potential self-consistently from the Poisson equation. For a multilayer of five HMFs and the same number of Mott insulator layers, the effect of the long-ranged repulsion is found to lead to a slight redistribution of charges in the metallic channel.

The focus of our analysis is on a narrow energy range around the Fermi level. We show that by analytic continuation of the self-energy (instead of the Green's function) to real energies, robust numerical results can be obtained. Some preliminary results have been reported recently [37]. We demonstrate that many-body effects (described by DMFT) lead to a dynamical reduction of the Hartree part of the self-energy. Therefore, the splitting between majority and minority spin channels is reduced. Furthermore, a temperature-dependent

tail emerges in the half-metallic gap, reducing the polarization at high temperatures. The magnitude of these effects can be modified by the optimization of Hamiltonian parameters. We expect that our results will be useful for a systematic engineering of heterostructures containing half-metals with desired properties.

The paper is organized as follows. After the introductory section, we provide in Sec. II the computational details and discuss the relevant parameters and methods used to solve the bulk system as well as the multilayer setup. For completeness, we have included the derivation of the R-DMFT equations in Appendix B. The results section, Sec. III, starts with a discussion of the finite-temperature behavior of the half-metallic gap, in particular, of the results for the spectral function and the susceptibility, and compares them with previous calculations. The analytic continuations of the self-energy and the Green's function for the finite-temperature spectral functions are compared in Appendix A. This is followed by the results for the bilayer structure, Sec. III B 1, where a square lattice is considered within the layers. In Sec. III B 2, we consider a heterostructure of five half-metallic and five Mott insulator layers. Finally, Sec. IV presents the conclusions of our work.

II. COMPUTATIONAL METHOD

We use a single-band Hubbard model to describe correlation effects in bulk, bi- and multilayer systems. The system Hamiltonian reads:

$$\hat{H} = \sum_{i,\sigma} \tilde{\epsilon}_{i\sigma} \hat{n}_{i\sigma} + \sum_{ij,\sigma} t_{ij} \hat{c}_{i\sigma}^\dagger \hat{c}_{j\sigma} + \sum_i U_i \hat{n}_{i\uparrow} \hat{n}_{i\downarrow}. \quad (1)$$

Here $\hat{c}_{i\sigma}^\dagger$ and $\hat{c}_{i\sigma}$ are the fermionic creation and annihilation operators at site i with spin σ . We denote the number operator at site i with $\hat{n}_{i\sigma} = \hat{c}_{i\sigma}^\dagger \hat{c}_{i\sigma}$. The on-site contributions are $\tilde{\epsilon}_{i\sigma} = \epsilon_i + \sigma h_i - \mu - U_i/2$, with the on-site energy ϵ_i , the magnetic splitting h_i , and the chemical potential μ . Furthermore, the parameters t_{ij} are the hopping matrix elements, and U_i is the Hubbard interaction. The hopping matrix is Hermitian, $t_{ij} = t_{ji}^*$. While there exists a solution for a one-dimensional system [38], we cannot solve this problem in general in higher dimensions. The dynamical mean-field theory (DMFT) [18–21], however, provides a nonperturbative approach which is applicable for any range of parameters and is exact in the limit of infinite coordination number. It is furthermore exact for both solvable limits, the noninteracting case, $U_i = 0$, and the atomic limit, $t_{ij} = 0$.

Continuous-time quantum Monte Carlo (CT-QMC) methods are a tool of choice to solve correlated electron problems [39]. In the context of DMFT, the Hubbard model in the limit of infinite coordination number maps onto that of the single-impurity Anderson model (SIAM), which leads to invaluable insight into the Mott transition [20]. Being an action-based method, it allows the simulation of effective low-energy models after integrating out high-energy degrees of freedom. Further applications of the CT-QMC include, e.g., formulations along the Keldysh contour, applications within the cluster extensions of DMFT to include spatial fluctuations [40], the dual fermion approach [41], or the dynamical vertex approximation [42]. The CT-QMC methods have different formulations: The interaction expansion (CT-INT) [43], the

auxiliary-field (CT-AUX) [44], and the hybridization expansion (CT-HYB) [45]. We use the CT-HYB formulation for all finite-temperature results presented here, since the efficiency of the segment picture was shown for single-band problems [39].

CT-QMC operates on “imaginary time,” and therefore an analytical continuation is necessary to produce spectral functions on the real-frequency axis. This is an ill-conditioned problem and limits the precision of calculated spectral functions. This issue may be especially severe for multiorbital problems with complicated spectral lines. A solution to this problem is to do time evolution directly on the real time axis utilizing matrix product state (MPS) based impurity solvers [46–49]. These solvers allow for a precise discretization of the hybridization function (with several hundred bath sites per spin) and have been shown to yield excellent results even for sharp peaks at high energies in the spectral function [48]. They have been generalized to multiorbital impurity solvers [50–52] by employing tensor-network representations of the impurity model, while still keeping very good results at all energies, with moderate computational cost. For the present work, we have extended the MPS solver presented in Refs. [49,50] to allow for magnetically polarized calculations at zero temperature, $T = 0$. We calculate the ground state using the density matrix renormalization group (DMRG) [53,54] and we perform the time evolution using time-evolving block decimation (TEBD) [55,56].

III. RESULTS

Section III A addresses the correlation effects for the bulk setup for a semicircular density of states (DOS), which is realized by the Bethe lattice with infinite coordination number. The results presented here address the mechanism of gap closing as a function of temperature for the bulk HMF. Next, in Sec. III B, we investigate the spectral function of bilayers made of a metal, a band insulator, or a Mott insulator attached to the HMF. In particular, we study the changes induced by stacking a larger number of layers. Contrary to the Bethe DOS in the bulk case, for the bi- and multilayers we use the DOS of a square lattice within the layers.

A. Finite-temperature behavior of minority spin gap in bulk

In the one-band model, Eq. (1), a simple way to generate the half-metallic ferromagnetic state is to introduce a sufficiently strong spin splitting such that one spin subband is empty (or full) in the Hartree-Fock (Stoner) picture. Section III A discusses the results for a homogeneous Hubbard Hamiltonian Eq. (1) of a Bethe lattice with infinite coordination number with half-bandwidth $D = 1$ eV, spin splitting $h = 0.5$ eV, on-site energy $\epsilon - \mu = 1.5$ eV, and on-site interaction $U = 2$ eV. Difficulties in solving the Hubbard model for such a saturated ferromagnet are well known [10].

For the real-frequency results at zero temperature, the hybridization of the Bethe lattice $\Delta_\sigma(E) = (D/2)^2 G_\sigma(E)$ was discretized using 251 bath sites per spin. We find the ground state $|GS\rangle$ ($T = 0$) to be almost fully polarized ($n_\downarrow \approx 10^{-6}$, $n_\uparrow = 0.342$). The interacting Green’s function and in turn the spectral function were calculated [48] from the time-

evolved $\hat{c}_\downarrow^{(\dagger)} |GS\rangle$ and $\hat{c}_\uparrow^{(\dagger)} |GS\rangle$. This was done using time steps of 0.05 eV^{-1} , up to a maximal time of $t_{\max} = 150 \text{ eV}^{-1}$. A linear prediction [48,57] was performed for the Green’s functions during the last 20 DMFT iterations up to a maximal time of $t_{\max} = 1500 \text{ eV}^{-1}$, so that no dampening of the time series was required. For the singular-value decompositions, a truncated weight of $t_w = 10^{-10}$ together with a maximal matrix dimension of 700 was chosen. This maximal dimension was reached during the time evolution of $\hat{c}_\downarrow^{(\dagger)} |GS\rangle$ at $t = 100 \text{ eV}^{-1}$. The truncated weight always remained below 10^{-8} .

For the QMC results at finite temperature, we compute the self-energy via the ratio of the two-particle Green’s function F_σ and the one-particle Green’s function G_σ [58]:

$$F_\sigma(\tau - \tau') = \langle c_\sigma(\tau) c_{-\sigma}^+(\tau) c_{-\sigma}(\tau') c_\sigma^+(\tau') \rangle_{\text{seff}}, \quad (2)$$

$$\Sigma_\sigma(i\omega_n) = U F_\sigma(i\omega_n) / G_\sigma(i\omega_n). \quad (3)$$

The brackets $\langle \cdot \rangle_{\text{seff}}$ denote the average in the effective impurity model. This provides more accurate results than the Dyson equation, such that the Padé analytic continuation [59,60] of the self-energy is reasonably accurate. We calculate the spectral function from the analytically continued self-energy:

$$A_\sigma(E) = -\frac{1}{\pi} \text{Im} \int_{-D}^D dE' \frac{\rho(E')}{E - E' + \tilde{\epsilon}_\sigma - \tilde{\Sigma}_\sigma(E)}, \quad (4)$$

where $\rho(E)$ is the one-particle density of states of the noninteracting lattice and $\tilde{\Sigma}(E)$ is the Padé analytic continuation of the self-energy, Eq. (3).

Figure 1(a) displays the results of the DMFT calculations for zero, low ($T = 0.02 \text{ eV}$), and high ($T = 0.25 \text{ eV}$) temperature. The dotted line shows the Hartree-Fock (HF) solution as a reference. We first discuss the $T \equiv 0$ spectrum. As the \downarrow spin is completely depleted, the result for the \uparrow spin are nearly identical to the HF result. The \uparrow -spin electrons are almost uncorrelated, and the magnitude of the self-energy $\Sigma_\uparrow(E)$ is negligibly small. For the \downarrow spin, we see two main effects of correlations. First, the size of the gap is reduced compared to the HF approximation. For low energies, there is a dynamical reduction of the (static) Hartree self-energy (compare Fig. 2). Additionally, a many-body satellite appears at $E \approx 3.5 \text{ eV}$ in $A_\downarrow(E)$, as shown in Fig. 1(a). At low temperature $T = 0.02 \text{ eV}$, the QMC result for the spectral function Eq. (4) is in good agreement with the real-frequency results for zero temperature. There is a deviation for the satellite; however, analytic continuation is not expected to resolve features this high in energy well. At high temperature, $T = 0.25 \text{ eV}$, we obtain a tail crossing the Fermi level $E = 0$ shown in Fig. 1(a), which depolarizes the HMF. Because of the tail, the \downarrow spin is now partially filled, resulting in correlation effects also in the \uparrow spin. The many-body satellite is visible in both spin channels for the high temperature.

Previous calculations [24] used a simplified quantum Monte Carlo scheme within the so-called exact enumeration technique [20], and therefore results for high temperature ($T = 0.25 \text{ eV}$) only were accessible. Our high- T results differ from the previous ones [24], which show additional peaks in the spectral function. In contrast to the previous calculations [24], we determine the spectra from the analytically

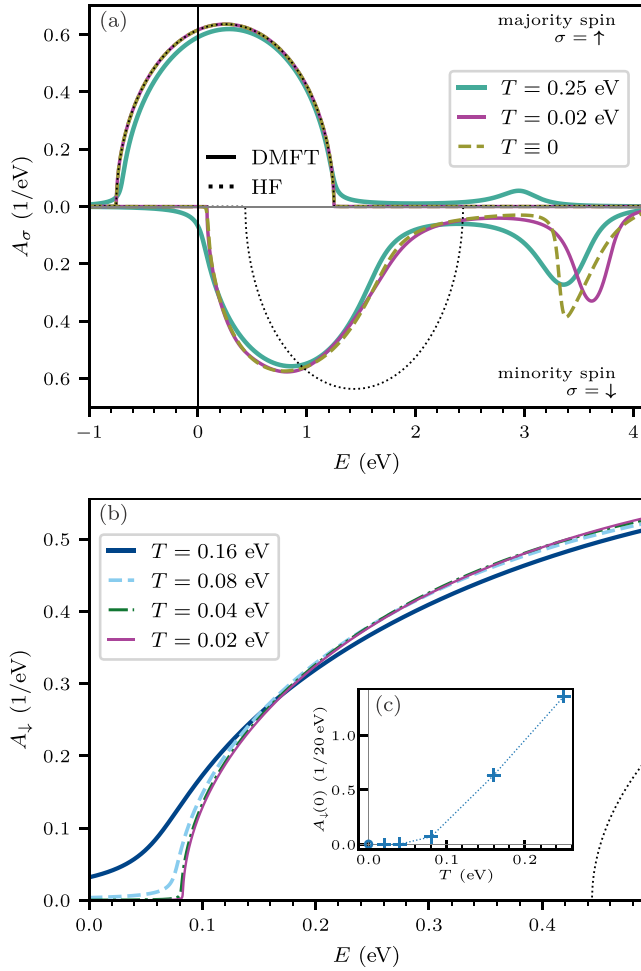


FIG. 1. (a) Spin-resolved spectral function $A_\sigma(E)$ for the bulk half-metal. Black dotted lines correspond to the Hartree-Fock (HF) approximation. At high temperatures ($T = 0.25$ eV), the tail of the spectral function $A_\downarrow(E)$ crosses the Fermi energy, while for low enough temperatures ($T \leq 0.02$ eV) the half-metallic gap is preserved. (b) Evolution of the tail in the minority spin spectral function $A_\downarrow(E)$ with temperature, the lowest temperature corresponding to the low T result of panel (a). Again, the black dotted line shows the HF result. The inset (c) displays the T dependence of the spectral weight $A_\downarrow(E = 0)$. Crosses indicate finite temperatures shown in panel (b) as well as $T = 0.25$ eV; the circle corresponds to $T \equiv 0$.

continued self-energy using Eq. (4). In fact, we demonstrate in Appendix A that a Padé continuation of the Green's function—instead of the self-energy Eq. (3)—causes the appearance of these spurious features in the spectral function.

Figure 1(b) shows the temperature dependence of the spectral function for the minority spin, $A_\downarrow(E)$, in particular its tail crossing the Fermi level. The highest temperature is $T = 0.16$ eV, and subsequent lines correspond to always half the previous value. The disappearance of the spectral weight at the Fermi level with decreasing temperature is apparent. A specific many-body feature in HMFs is attributed to spin-polaron processes [11]: The down-spin electron excitations forbidden in the one-electron description of HMFs arise due to the superposition of up-spin electron excitations and virtual magnons. In model calculations, the existence of this feature

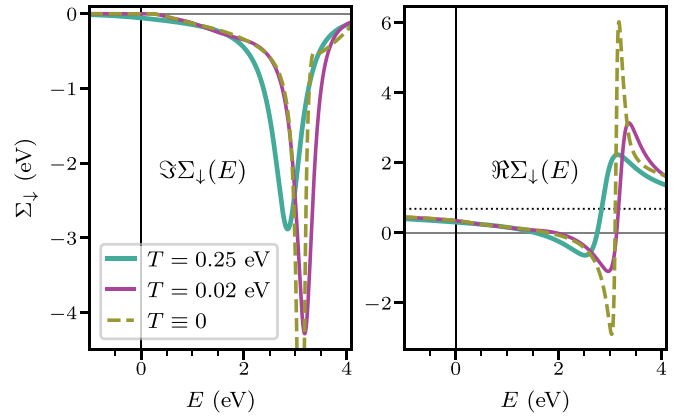


FIG. 2. Imaginary (left) and real (right) part of the down-spin self-energy $\Sigma_\downarrow(E)$ for the bulk half-metal. The dotted line for the real part indicates the HF result. The peak in $\text{Im}\Sigma_\downarrow(E)$ for $T \equiv 0$ (truncated in the figure) extends downward until -9.1 eV.

has been shown by perturbation-theory arguments for the broad-band case [10] (cf. next paragraph), and in the opposite, infinite- U limit [2,11]. An analytic approximation allows us to explore the shape of the temperature dependence of the spectral function for the minority spins considering a contact electron-magnon interaction described by the exchange parameter [2,11,15]. According to this theory, a nonlinear temperature dependence is obtained from the competing effects of the magnon contribution to the residue of the Green's function, $\approx T^{3/2}$, with the shift of the band edge states being proportional to $T^{5/2}$. By a direct fit $A_\downarrow(E = 0) \propto T^\alpha$ to the data in the inset of Fig. 1(c), an exponent α in the range of $3/2$ to 2 is obtained.

Considering the perturbation-theory arguments in more detail, we first note that for a completely depleted down-spin channel as depicted in Fig. 1(a) for $T \equiv 0$ and $T = 0.02$ eV, it is evident that an added up-electron (or hole) is not subject to interactions. Therefore, the *up-spin* self-energy $\Sigma_\uparrow(E)$ vanishes. On the other hand, there is a significant contribution to the *down-spin* self-energy, $\Sigma_\downarrow(E)$, due to scattering at up-spin electron-hole pairs that arise because of electronic correlations [2,10,11,15,61] (while down-spin electron-hole pairs are not possible as the minority spin channel is depleted). The ferromagnetic instability is triggered by the scattering of the down electron and the up hole, and hence this electron-hole triplet “bound-state” can be considered a magnon [2,10]. In perturbation theory, the following expression for the imaginary part of the self-energy is found:

$$\text{Im}\Sigma_{k,\downarrow}(E) = -\frac{\pi U^2 n_\uparrow}{N} \sum_q (1 - f_{\epsilon_{k+q,\uparrow}} + n_{\omega_q}) \times \delta(E - \epsilon_{k+q,\uparrow} - \hbar\omega_q), \quad (5)$$

where $\omega_q \propto q^2$ is the magnon dispersion, f_ϵ denotes the Fermi-Dirac distribution, and n_ω is the Bose-Einstein distribution. As a consequence of the local approximation of DMFT, the momentum dispersion of the magnons is lost; nevertheless, there is a pole in the magnetic susceptibility corresponding to a local spin flip. We thus conclude that the DMFT solver includes the scattering of electrons at

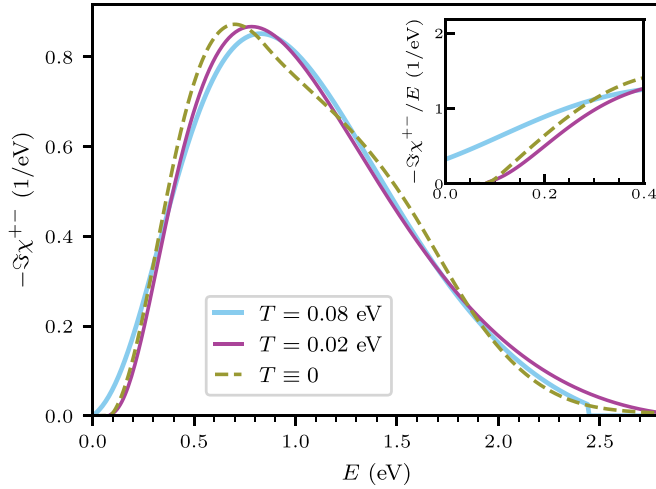


FIG. 3. Imaginary part of the local spin-flip susceptibility at zero temperature (dashed green line), and for a selection of finite temperatures ($T = 0.02$ and 0.08 eV; purple and blue solid lines). The inset shows the susceptibility divided by energy: $-\text{Im}\chi^{+-}(E)/E$.

virtual “magnons” (of purely electronic origin), which can be described by diagrams constructed from the local Green’s function, and that the (numerical) local self-energy describes the same type of effective low-energy physics as discussed earlier [2,10,11,15].

Figure 2 presents the self-energy for down-spin electrons corresponding to the spectral functions shown in Fig. 1(a). At zero ($T \equiv 0$) and low ($T = 0.02$ eV) temperature, the imaginary part of the self-energy $\text{Im}\Sigma_{\downarrow}$ vanishes at the Fermi level ($E = 0$); for high temperature ($T = 0.25$ eV), there is a finite tail, $-\text{Im}\Sigma_{\downarrow} > 0$, crossing the Fermi level. The minimum of $\text{Im}\Sigma(E)$ is located in the energy range 3 to 3.5 eV for the temperatures considered, slightly below the energies where the satellite in the spectral function is visible in Fig. 1(a). The satellite is located in the range $E - \text{Re}\Sigma_{\downarrow}(E) \in (\tilde{\epsilon}_{\downarrow} - D, \tilde{\epsilon}_{\downarrow} + D)$; this range is reduced further due to the peak in the imaginary part of the self-energy. As a consequence, the satellites in the spectral functions are found at energies slightly above the peak of the imaginary part of the self-energy.

Furthermore, we investigate the *local* spin-flip susceptibility which we calculate from the effective impurity model:

$$\begin{aligned} \chi^{+-}(\tau - \tau') &= \langle S^+(\tau) S^-(\tau') \rangle_{S_{\text{eff}}} \\ &= \langle c_{\uparrow}^+(\tau) c_{\downarrow}(\tau) c_{\downarrow}^+(\tau') c_{\uparrow}(\tau') \rangle_{S_{\text{eff}}}, \end{aligned} \quad (6)$$

where S_{eff} is the same effective impurity model action from DMFT as in Eq. (2). At zero temperature, the spin-flip susceptibility was obtained directly on the real axis by time evolving the matrix-product state $|\psi\rangle = \hat{c}_{\downarrow}^{\dagger} \hat{c}_{\uparrow} |GS\rangle$ using TEBD and then calculating the overlap $\chi^{+-}(\tau - \tau') = \langle \psi(\tau) | \psi(\tau') \rangle$. Finite-temperature results were sampled with worm-sampling in CT-HYB [62]; the analytic continuation to real frequencies was performed using a sparse modeling approach [63,64].

Figure 3 shows the imaginary part of the susceptibilities $\chi^{+-}(E)$ for different temperatures. For low and zero temperatures, the imaginary part is gapped; i.e., it vanishes for a finite region around $E = 0$, in correspondence with the gapped spectral function shown in Fig. 1(b). For high tem-

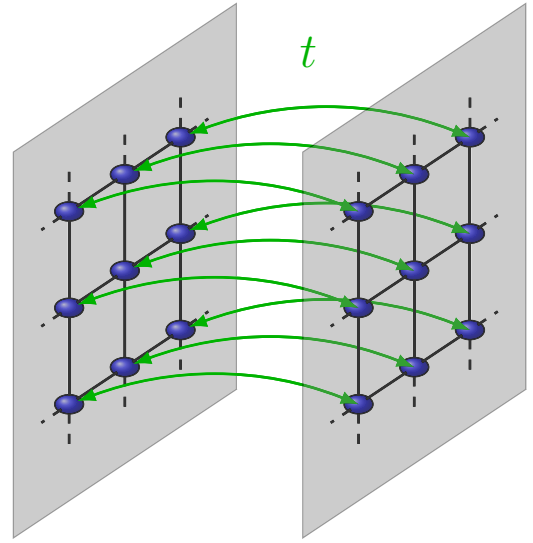


FIG. 4. Illustration of coupled monolayers of square lattices. The in- and interlayer hopping integrals are indicated.

peratures, on the other hand, we obtain a power-law behavior, $\lim_{E \rightarrow 0} (-\text{Im}\chi^{+-}(E)/E) > 0$, as visible in the inset of Fig. 3; this is in agreement with the closing of the gap in Fig. 1(b). All curves have one peak; the peak position (in energy) seems to slightly increase with temperature. The real-frequency results show an additional shoulder around $E \approx 1.5$ eV. In addition, a small satellite is found near $E \approx 3.5$ eV, outside the area shown.

B. Bi- and multilayers

The starting point is the formulation of the Hamiltonian for the coupled layers. For a given number of layers l it has the form

$$\begin{aligned} \hat{H} &= \sum_l \hat{H}_l + \sum_{\langle l, l' \rangle} \hat{H}_{ll'}, \\ \hat{H}_l &= \sum_{\alpha, \beta, \sigma} [t_{\alpha\beta}^l + \tilde{\epsilon}_{l\sigma} \delta_{\alpha\beta}] \hat{c}_{l\alpha\sigma}^{\dagger} \hat{c}_{l\beta\sigma} + U_l \sum_{\alpha} \hat{n}_{l\alpha\uparrow} \hat{n}_{l\alpha\downarrow}, \\ \hat{H}_{ll'} &= t_{ll'} \sum_{\alpha\sigma} \hat{c}_{l\alpha\sigma}^{\dagger} \hat{c}_{l'\alpha\sigma} + \frac{1}{2} \sum_{ll'} \tilde{V}_{ll'} \hat{n}_l \hat{n}_{l'}. \end{aligned} \quad (7)$$

The indices α, β denote sites within a given layer l . The first term in this Hamiltonian, containing \hat{H}_l , describes isolated layers; analogous to Eq. (1), this is a sum of single-band Hubbard Hamiltonians. The second term, a double sum over nearest-neighbor layers ($\hat{H}_{ll'}$), contains the hopping between adjacent layers as well as the interlayer Coulomb interaction. The latter is treated, for simplicity, within a mean-field approximation:

$$\frac{1}{2} \sum_{ll'} \tilde{V}_{ll'} \hat{n}_l \hat{n}_{l'} \approx \sum_l V_l \hat{n}_l. \quad (8)$$

This is equivalent to using Poisson’s equation [65,66] to determine the potential self-consistently. Within the layers, we consider a two-dimensional square lattices as depicted in Fig. 4. The density of states in a single layers has a

half-bandwidth of $D = 1$ eV, which corresponds to an in-plane hopping $t_{\alpha\beta}^l = 0.25$ eV for nearest neighbors α, β . The inter-layer hoppings are chosen as $t_{l,l+1} = 0.5$ eV. For the remainder of Sec. III B, we fix the temperature at $T = 0.16$ eV.

1. Bilayers

The systems studied next consist of two coupled layers; one of the layers ($l = 1$) is half-metallic and the other ($l = 2$) is either a metal, a band insulator, or a Mott insulator. The half-metallic layers have the same parameters as in Sec. III A: $h_l = 0.5$ eV, $\epsilon_l = -1.5$ eV, and $U_l = 2$ eV. We fix the filling of the bilayer to match the sum of the fillings of the isolated layers n_l^{iso} ; the HMF layer contributes a filling of $n_1^{\text{iso}} = 0.355$. The nearest-neighbor interlayer hopping $t_{12} = t_{21} = t$ couples the layers.

In the absence of interactions, $U_l = 0$ and $V_l = 0$, and in the presence of a splitting field h_1 acting only on the HMF layer $l = 1$, the energy spectrum shows bonding $[E_{\sigma}^-(k_{\parallel})]$ and antibonding $[E_{\sigma}^+(k_{\parallel})]$ subbands:

$$\begin{aligned} E_{\sigma}^{\pm}(k_{\parallel}) &= \epsilon(k_{\parallel}) + \bar{\epsilon}_{\sigma} \pm \sqrt{\bar{\epsilon}_{\sigma}^2 + \Delta_{\sigma}^2} =: \epsilon(k_{\parallel}) + \epsilon_{\sigma}^{\pm}, \\ \epsilon(k_{\parallel}) &= -2t(\cos k_x + \cos k_y), \\ \bar{\epsilon}_{\sigma} &= (\bar{\epsilon}_{1\sigma} + \bar{\epsilon}_2)/2, \\ \Delta_{\sigma}^2 &= t^2 - \bar{\epsilon}_{1\sigma}\bar{\epsilon}_2, \\ \bar{\epsilon}_{1\sigma} &= \bar{\epsilon}_1 + \sigma h_1. \end{aligned} \quad (9)$$

For the Green's functions of the layers $l = 1, 2$, we get

$$\begin{aligned} G_{ll\sigma}^0(z, \epsilon(k_{\parallel})) \\ = \frac{1}{\epsilon_{\sigma}^+ - \epsilon_{\sigma}^-} \left[\frac{\bar{\epsilon}_{l\sigma} - \epsilon_{\sigma}^-}{(z - \epsilon(k_{\parallel}) - \epsilon_{\sigma}^+)} - \frac{\bar{\epsilon}_{l\sigma} - \epsilon_{\sigma}^+}{(z - \epsilon(k_{\parallel}) - \epsilon_{\sigma}^-)} \right]. \end{aligned} \quad (10)$$

The magnetic field (h_1) splits the two spin channels.

Figure 5 shows the spectral functions of the bilayer heterostructure with one HMF layer coupled to a metallic layer (M). The metallic layer $l = 2$ is noninteracting, $U_2 = 0$, nonmagnetic, $h_2 = 0$, and half-filled, $\epsilon_2 = 0$, $n_2^{\text{iso}} = 1$; these values imply a chemical potential of $\mu = -0.078$ eV. Both layer spectral functions $A_{l\sigma}(E)$, $l = 1, 2$ are metallic; the gap in the minority channel of the HMF layer $l = 1$ closes. The essential physics is the charge transfer between the half-metallic and the metallic layer, which increases the filling in the minority spin channel of the half-metal that closes the gap. This effect also occurs in the absence of interactions.

Figure 6 shows the spectral function of a bilayer structure of a HMF layer interfaced with a band-insulating (BI) layer. The band-insulating layer $l = 2$ is noninteracting, $U_2 = 0$, nonmagnetic, $h_2 = 0$, and completely empty, $\epsilon_2 = -2.25$ eV, $n_2^{\text{iso}} = 5 \times 10^{-5}$; these values imply a chemical potential of $\mu = -0.129$ eV. The layer-resolved spectral functions show that the disappearance of the minority spin half-metallic gap is due to the interactions in the half-metallic layer. According to the HF solution of the bilayer, both layers show a gap for down-spin electrons; cf. the dotted lines in Figs. 6(a) and 6(b). The proximity to the correlated HMF layer causes the appearance of electronic states around the Fermi level of the band insulator. The many-body induced tail in the HMF

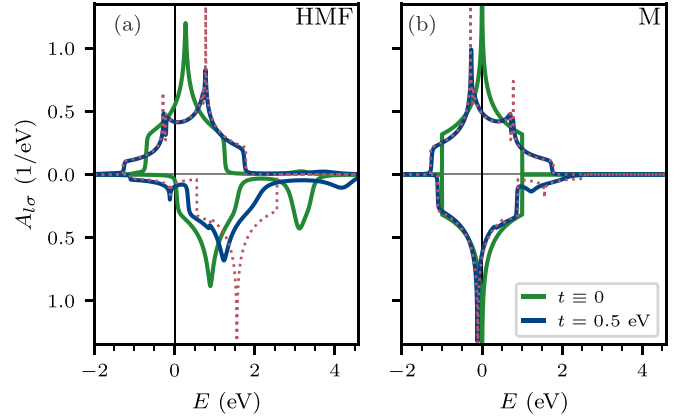


FIG. 5. Spin-resolved spectral function $A_{l\sigma}(E)$ for one HMF layer (a) interfaced with one metallic (M) layer (b). The solid lines are DMFT (CT-HYB), and the dotted lines the HF results ($t = 0.5$ eV). The green lines show the spectral function for isolated layers ($t = 0$).

is enhanced, decreasing the polarization of the HMF layer further.

Figure 7 shows the spectral functions of the bilayer formed by interfacing the HMF layer and a Mott insulating (MI) layer. Electrons in the MI layer are subject to a considerable interaction, $U_2 = 5$ eV, no magnetic splitting, $h_2 = 0$, and for the layer occupation the half-filled case ($\epsilon_2 = 0$, $n_2^{\text{iso}} = 1$) is considered; for these parameters, the chemical potential is $\mu = 0.013$ eV. At the level of HF, this corresponds to the interface between the half-metallic and the ordinary metallic layer as both spectral functions show states at and around the Fermi level. Within the insulating layer, Fig. 7(b), the splitting into lower and upper Hubbard bands is visible (separated by $\approx U_2$). The proximity to the HMF layer induces a slightly spin-polarized quasiparticle peak (QP) located at the Fermi level of the MI layer. In contrast, the isolated Mott layer, $t_{ll'} = 0$, shows no QP peak for these parameters [67,68]. In order to study the polarization of the QP peak, we performed

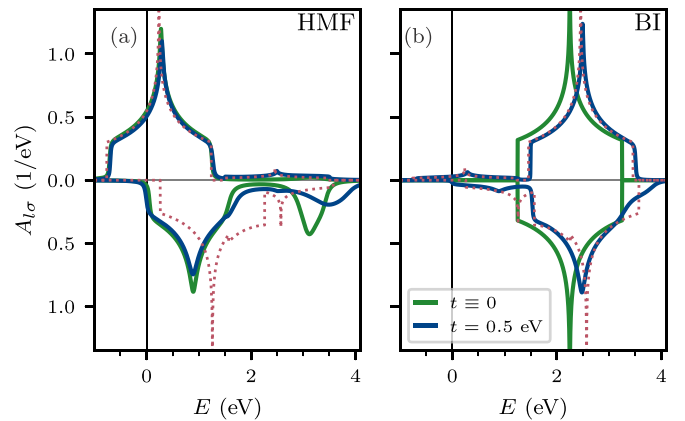


FIG. 6. Spin-resolved spectral function $A_{l\sigma}(E)$ for one HMF layer (a) interfaced with one band insulating (BI) layer (b). The solid lines are the DMFT (CT-HYB) and the dotted lines show the HF results ($t = 0.5$ eV). The green lines show the spectral function for isolated layers ($t = 0$).

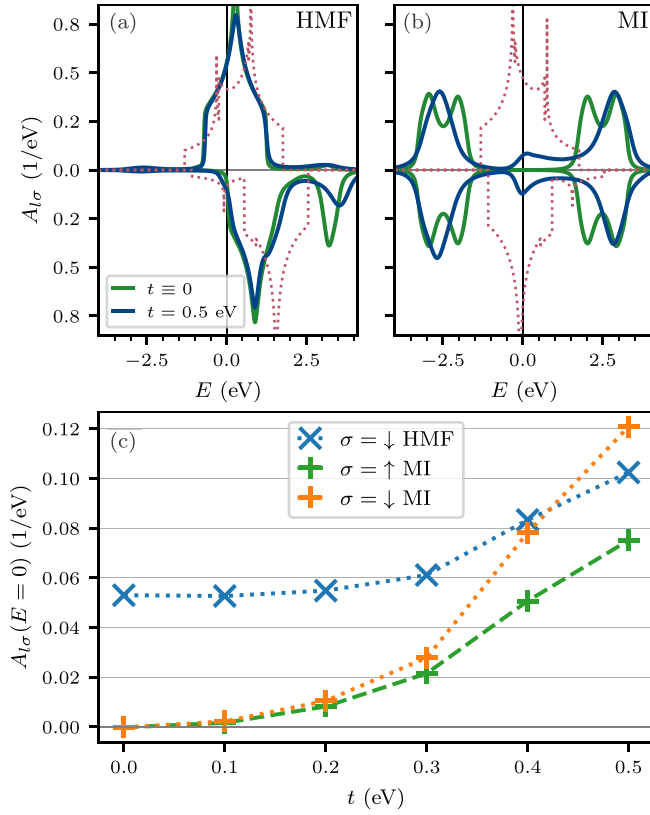


FIG. 7. Spin-resolved spectral function $A_{l\sigma}(E)$ for one HMF layer (a) interfaced with one Mott insulator (MI) layer (b). The solid lines are the DMFT (CT-HYB), and the dotted lines the HF results ($t = 0.5$ eV). The green lines show the spectral functions for isolated layers ($t \equiv 0$). (c) Spectral weight at the Fermi level $A_{l\sigma}(E = 0)$ as function of the hopping t between the layers.

calculations increasing the magnitude of U_2 starting from $U_2 = 1$ eV.

In Fig. 8, we present the spectral function obtained for fixed parameters of the HMF layer ($U_1 = 2$ eV, $\epsilon_1 = -1.5$ eV, $h_1 = 0.5$ eV), while increasing the strength of the Hubbard parameter $U_2 = 1, 2, 3$ eV toward a Mott insulator in the adjacent layer, $l = 2$ ($\epsilon_2 = 0$, $h_2 = 0$). The quasiparticle peak and the lower and upper Hubbard bands are already seen for $U_2 = 2$ eV in Fig. 8(b), and their separation increases with increasing U_2 . The spectral function of the HMF layer shows, besides the expected satellite at about 3.5 eV, some additional spectral weight corresponding to the position of the lower Hubbard band of the Mott insulating layer. Likewise, at higher energies at the position of the upper Hubbard band a shoulder in the spectral function of the HMF layer is visible. Contrary to the homogeneous single layer, where increasing U_2 leads to a sharpening of the QP feature, the spectral weight induced by the charge transfer seems to overlay the QP. While the spectral weight around the Fermi level decreases with increasing U_2 , it persists even for values as large as $U_2 = 10$ eV. Accordingly, the double occupation of the MI layer is not completely suppressed in the bilayer case: While increasing the interaction U_2 reduces it, the double occupation is larger than in the isolated MI layer case.

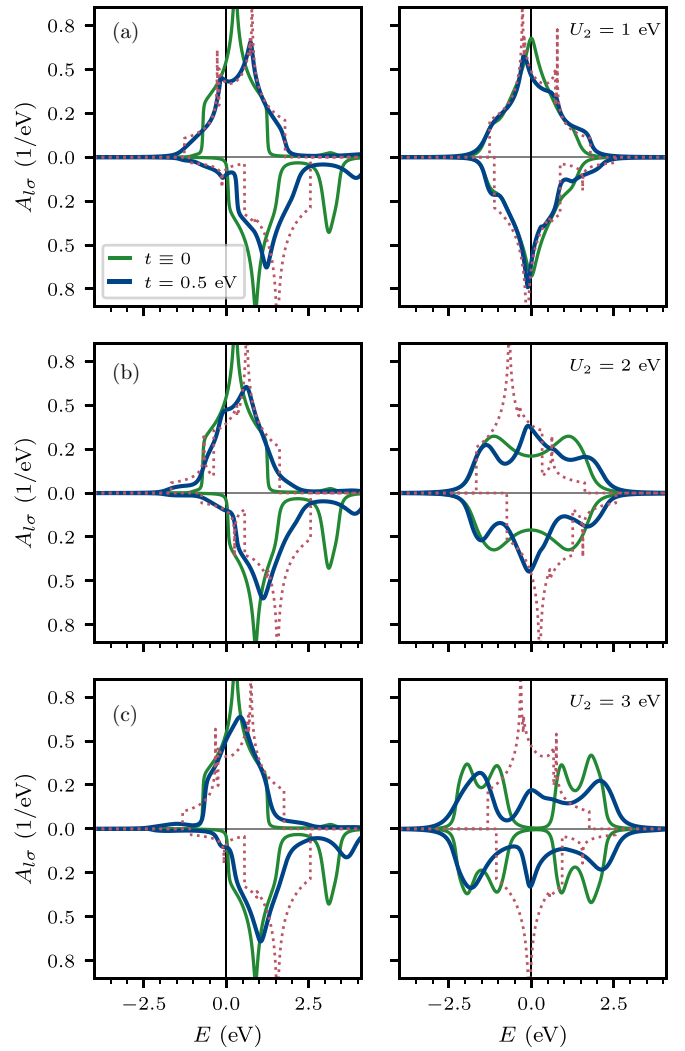


FIG. 8. Spin-resolved spectral function $A_{l\sigma}(E)$ for one HMF layer interfaced with one layer of different interacting strengths U_2 . The solid lines are the DMFT (CT-HYB), and the dotted lines the HF results ($t = 0.5$ eV). The green lines show the spectral function for isolated layers $t \equiv 0$.

We point out that we do not expect a strict Mott transition in the sense of a vanishing quasiparticle weight, respectively of a divergent effective mass. Instead, the mutual doping of Mott and HMF layer leads to metallic behavior of the whole bilayer, similar to that discussed previously [69,70]. Thus, the system favors a certain amount of charge fluctuations, and the hopping between the layers is never renormalized to zero. Such a behavior has been coined “electronic reconstruction” [71]. The common feature of these results indicates that the transfer of charge between the layers is a general phenomenon that produces metallic interfaces.

2. Half-metallic and Mott insulating multilayers

In the following, we scale up the system size and consider a heterostructure made up of five HMF layers coupled to five Mott insulator layers. We consider open boundary conditions. In order to preserve the half-metallic gap, we scale the on-site parameters of the half-metallic layers by a

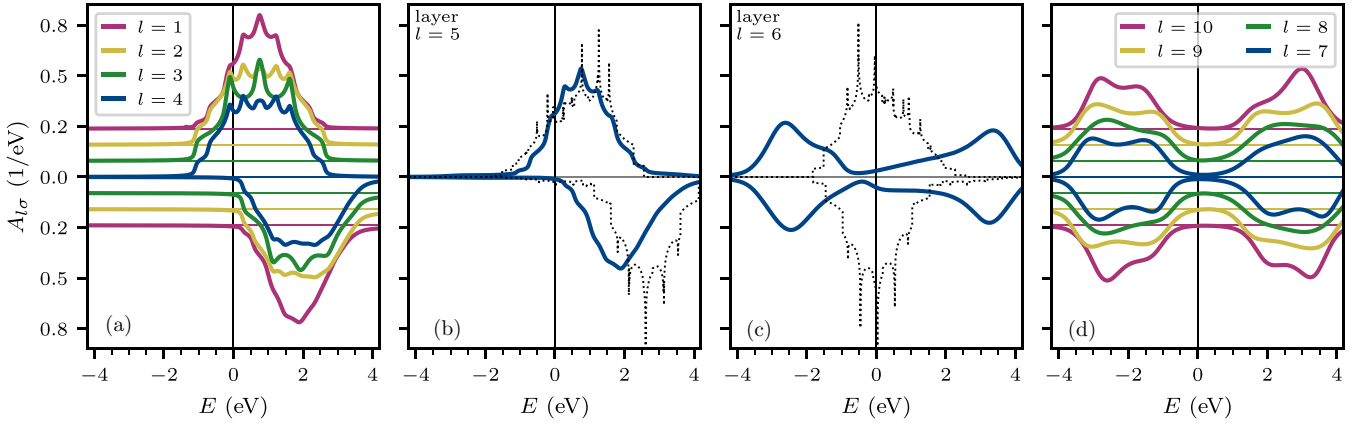


FIG. 9. Spin-resolved spectral function, $A_{l\sigma}(E)$, for five HMF layers interfaced with five MI layers. Panel (a) shows the results for the first four layers (HMF); the spectra are shifted, their respective baselines are plotted in the same color. Panels (b) and (c) represent the HMF interface layer, $l = 5$, and the MI interface layer, $l = 6$, respectively; in both cases, the HF results are included as dotted lines for easy reference. The results for the last four MI layers are shown in panel (d); again the spectra are shifted. The spectral functions are evaluated by analytic continuation, $E \rightarrow E + 0.04i$ eV.

factor of 2 in comparison to the previous bilayer calculations, Sec. III B 1: $U_l = 4$ eV, $h_l = 1$ eV, and $\epsilon_l - \mu = -3$ eV for all layers $l \in \{1, \dots, 5\}$. For the Mott insulating layers, we choose the same Hubbard interaction, $U_l = 5$ eV, for all remaining layers $l \in \{6, \dots, 10\}$.

Figure 9 shows the layer-resolved spectral function, $A_{l\sigma}(E)$, for this setup. The many-body effects in the half-metallic layers [Figs. 9(a) and 9(b)] are qualitatively the same as in bulk: We observe a dynamical reduction of the Hartree part of self-energy, a tail crossing the Fermi level, and a satellite at $E \approx 7$ eV. Approaching the interface, the satellite shifts to slightly higher energy, $E \approx 7.2$ eV. Within the HF approximation, the layers $l = 6, \dots, 10$ [i.e., on the MI side, Figs. 9(c) and 9(d)] are found to be metallic, as to be expected; in addition, the charge transfer at the interface introduces small weight at the gap in the interface layer on the HMF side, $l = 5$ [Fig. 9(b)].

Within DMFT, we see that the spectral weight in the MI surface layer, $l = 6$, is strongly suppressed around the Fermi level; however, the layer remains metallic despite the strong interaction. On the other hand, a significant shift of spectral weight toward the Fermi level is apparent in the down-spin channel of the HMF interface layer, $l = 5$. Nevertheless, the polarization in this layer ($l = 5$) is close to the polarization obtained within HF. The closing of the Mott gap observed in the interface layer on the MI side is similar to the bilayer; cf. Fig. 7. This effect has the range of two layers; at $l = 8$ the gap is apparent again. The short range of penetration is in agreement with the paramagnetic case for a metal-MI interface [69]. The minimum of the spectral function $A_{6\sigma}$, Fig. 9(c), of the MI interface layer shifts from zero energy to roughly $E \approx -1$ eV for both spin channels. Contrary to the bilayer result, Fig. 7, there is no QP peak at $E = 0$, neither at the interface nor in the subsequent MI layers. Surprisingly, the spectral function shows a shoulder at the Fermi level for the down-spin only.

Next we include the long-ranged Coulomb repulsion in mean-field approximation for this multilayer setup [65,66,72–74]. We apply the algorithm described in Refs. [65,66]; the

formula for the potential reads

$$V_l(\{n_l\}) = - \sum_m (n_m - n_m^{\text{bulk}}) \sum_{n=\min(m,l)+1}^{\max(m,l)} (e_n^s + e_{n-1}^s) \quad (11)$$

with the layer occupation $n_l = n_{l\downarrow} + n_{l\uparrow}$; the material parameter, e^s , can be related to the screening length, as discussed previously [65,66]. We use, however, a different update scheme to solve the Poisson equation, which avoids the thousands of iterations [65,66] necessary with a naive mixing scheme. Instead, after every DMFT iteration, we temporarily fix the self-energy, $\Sigma_{l\sigma}(i\omega_n)$, to a self-consistent potential V_l . We start from the occupation numbers n_l (e.g., given by the last DMFT iteration, or the noninteracting result). From the occupations, we calculate the potential using the above equation,

$$\mathbf{V} = \mathbf{V}(\mathbf{n}), \quad (12)$$

where we introduce the vector notation $\mathbf{V} = \{V_l\}$, $\mathbf{n} = \{n_l\}$. Given the potential and the self-energy, we can calculate a new Green's function,

$$\mathbf{G}(i\omega_n) = \mathbf{G}(\mathbf{V}, \mathbf{\Sigma}(i\omega_n), i\omega_n), \quad (13)$$

with the vectors $\mathbf{G}(i\omega_n) = \{G_{ll\sigma}(i\omega_n)\}$ and $\mathbf{\Sigma}(i\omega_n) = \{\Sigma_{l\sigma}(i\omega_n)\}$. From the Matsubara sum of the Green's function, we then calculate new occupations, giving us the self-consistency equation

$$\mathbf{n} = \mathbf{n}[\mathbf{G}] = \mathbf{n}[\mathbf{n}, \mathbf{\Sigma}]. \quad (14)$$

After every DMFT step, we solve for the self-consistent charge n_l , Eq. (14), and therefore for a self-consistent potential V_l for the given self-energy. This method significantly reduces the number of required DMFT iteration; however, it introduces costs for solving Eq. (14) after every iteration. The main cost of Eq. (14) is the evaluation of the Green's function matrix. Numerically, it is more efficient to solve the equivalent root-search problem, $\mathbf{r}(\mathbf{n}^*) = 0$, for the function

$$\mathbf{r}(\mathbf{n}) = \mathbf{n}[\mathbf{n}, \mathbf{\Sigma}] - \mathbf{n}. \quad (15)$$

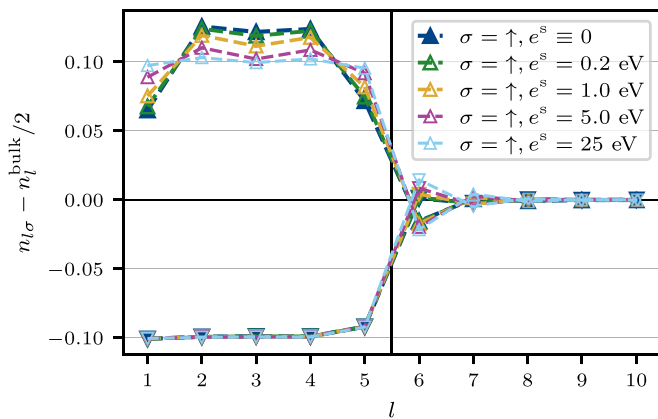


FIG. 10. Change in spin-resolved occupations due to interlayer Coulomb mean-field potential, V_l , Eq. (11). The graph shows the deviation of the spin-resolved occupation of the layers from half the bulk occupation $n_l^{\text{bulk}}/2$. The blue markers show the occupations for $e^s \equiv 0$ and therefore $V_l \equiv 0$, while for the other markers ($e^s \neq 0$) the self-consistent mean-field potential is included. The vertical bar indicates the interface between the HMF region ($l \in \{0, \dots, 5\}$) and the MI region ($l \in \{6, \dots, 10\}$). The upward triangles represent the up-spin $\sigma = \uparrow$, and the downward triangles indicate the down-spin $\sigma = \downarrow$.

A Newton-Krylov solver [75], as implemented in Ref. [76], is found to be most suitable for this problem. Furthermore, we also include the search for the chemical potential, μ , necessary for fixing the total charge and therefore guaranteeing charge neutrality, $\sum_l n_l = \sum_l n_l^{\text{bulk}}$, when performing the root search, Eq. (15). This is easily implemented using the modified equation

$$\tilde{\mathbf{r}}(\mathbf{n}, \mu) = \left(\sum_l \begin{pmatrix} \mathbf{r}(\mathbf{n}) \\ n_l[\mathbf{n}, \Sigma, \mu] - n_l^{\text{bulk}} \end{pmatrix} \right), \quad (16)$$

where we append a row for the difference in total charge to the vector-valued function $\mathbf{r}(\mathbf{n})$ [77].

We fix the material parameter to the following selection of representative values: $e_l^s = 0.2, 1.0, 5.0$, and 25 eV. The bulk occupations are $n_l = 0.205$ for the HMF layers, $l \in \{1, \dots, 5\}$, and half-filling ($n_l = 1$) for the MI layers, $l \in \{6, \dots, 10\}$.

Figure 10 shows the spin-resolved occupation for the multilayer, without (blue) and including the long-ranged Coulomb repulsion. The magnitude of e^s mainly affects the occupation of the metallic spin channel $\sigma = \uparrow$, due to charge fluctuations in this channel, while the rest is nearly invariant with respect to inclusion of long-ranged effects. Likewise, the spectral function is nearly identical to Fig. 9. We see, however, an increase of the magnitude of the proximity-induced local magnetic moment $n_{l\uparrow} - n_{l\downarrow}$ in the Mott layer at the interface ($l = 6$).

IV. CONCLUSION

In summary, we have presented detailed model studies for the spectral properties of bulk half-metallic ferromagnets (HMFs) as well as for bi- and multilayers containing half-metallic ferromagnets. Dynamical mean-field theory has been

employed to describe the local correlations between charge carriers, while a mean-field approach was used to include the long-ranged Coulomb interactions.

Our numerical results show that the correlation-induced tails in the vicinity of the Fermi level in bulk HMFs are significantly reduced at zero temperature, in agreement with analytical predictions [2]. On the other hand, for bi- and multilayers we find an enhancement of the tail contribution at the half-metallic side, as well as coherent quasiparticle states on the Mott insulating side. In the multilayers, these mobile carriers are confined to a relatively narrow region at the interface. Furthermore, the Fermi liquid states at the interface reduce the full spin polarization characteristic for bulk HMFs. Note that the formation of Fermi liquid states at such interfaces is similar to the lanthanum aluminate-strontium titanate ($\text{LaAlO}_3/\text{SrTiO}_3$) interfaces, which have been theoretically [78–81] studied and experimentally observed [82,83] some time ago; however, to the best of our knowledge, such effects have not been studied for heterostructures containing HMFs.

On the technical side, we have demonstrated that the real-space DMFT allows, in a rather transparent way, the inclusion of long-ranged Coulomb interactions via the Poisson equation. In this approach, the charge distribution in the presence of strong short-range interactions and spatially inhomogeneous hoppings is determined self-consistently. In contrast to previous implementations of the R-DMFT [36], we use the Hubbard model and a state-of-the-art CT-QMC [39] implementation for the impurity solver. The Poisson equation is solved as an effective one-dimensional problem in combination with the R-DMFT self-consistency condition as discussed above. For the bi- and the multilayer setup, we have considered the case where the layers can be modeled as square lattices. For our bilayer setup, we have considered a half-metallic monolayer in contact with either a metal, a band, or a Mott insulator. We have seen that charge reconstruction at the interface causes the existence of metallicity, even in the presence of large Hubbard U parameters at the Mott insulator layer. In the R-DMFT analysis, the HMF/MI bilayers are Fermi liquids with well-defined quasiparticles, and thus the present approach offers a way to access Fermi liquid quantities on the basis of a microscopic model.

On the experimental side, most studies have concentrated on the question of whether the half-metallic properties extend to the surface or interface. Using DFT calculations, a genuine half-metallic interface of NiMnSb with InP and CdS has been obtained only for the anion terminated (111) direction [84]. Interfaces of semi-Heuslers NiMnSb or NiMnSi with large gap insulators such as MgO have been also studied [85]. A high spin polarization has been obtained only under the prerequisite of structural optimization [85].

However, the microscopic origin of the HMF/Mott insulator interface has never been addressed. In this context, we thus considered a minimal model in which half-metallic layers are in contact with correlated insulator layers. We solved the corresponding Hubbard Hamiltonian in Hartree-Fock (HF) approximation and beyond using dynamical mean-field theory (DMFT). Within the HF approximation, when crossing the interface from the HMF side into the metallic side, we find a sharp transition, i.e., the half-metallic layer is followed directly by a metallic layer. In contrast, by including dynamical

TABLE I. Residues $w_{\sigma j}$ and poles $\epsilon_{\sigma j}$ of Eq. (A1).

	$w_{\sigma 0}(\text{eV}^2)$	$\epsilon_{\sigma 0}(\text{eV})$	$w_{\sigma 1}(\text{eV}^2)$	$\epsilon_{\sigma 1}(\text{eV})$
$\sigma = \uparrow$	$0.01066442 - 0.01755259i$	$-1.00707761 - 0.95609594i$	$0.22879782 + 0.01755259i$	$2.87718127 - 0.23207868i$
$\sigma = \downarrow$	$-0.00282778 - 0.09524875i$	$0.19827565 - 1.61153127i$	$0.89041685 + 0.09524875i$	$2.86888131 - 0.29918925i$

correlations within DMFT, we find a continuous transition from the half-metallic region through a pseudo-gapped interface into an insulating region. Our simplified model thus indicates that a high spin-polarization within the interface region can be preserved in the presence of correlated Mott insulators.

ACKNOWLEDGMENTS

The zero-temperature calculations were performed at the Vienna Scientific Cluster (VSC). A. Weh thanks K. Held for the kind hospitality at TU Vienna. H. Schnait acknowledges financial support by the Austrian Science Fund (FWF), Project No. Y746. J. Otsuki was supported by JSPS KAKENHI Grants No. 18H01158 and No. 18H04301 (J-Physics). Financial support offered by the Augsburg Center for Innovative Technologies and by the Deutsche Forschungsgemeinschaft (Project No. 107745057, TRR 80) is gratefully acknowledged.

APPENDIX A: PADÉ ANALYTIC CONTINUATION

In the following, we show that a Padé analytic continuation of the Matsubara Green's function instead of the self-energy leads to artifacts in the spectrum. The self-energy, Eq. (3) in Sec. III A, for $T = 0.25$ eV can be fitted by the two-pole function

$$\Sigma_{\sigma}(z) = \Sigma_{\sigma}^{HF} + \sum_{j=0}^1 \frac{w_{\sigma j}}{z - \epsilon_{\sigma j}} \quad (\text{A1})$$

with the residues $w_{\sigma j}$ and poles $\epsilon_{\sigma j}$ given in Table I, as shown in Fig. 11. Below, we will use this analytic expression as a realistic test case for the quality of analytic continuation.

First, we need to fit the parameters in Eq. (A1). They can be obtained using Padé analytic continuation of the self-energy Eq. (3), as it yields an analytic formula (with numerical coefficients) in form of a rational polynomial $f(z) = p(z)/q(z)$, with polynomials p and q [59]. The poles $\epsilon_{\sigma j}$ can be calculated as the zeros of the denominator q . Instead of using Thiele's reciprocal difference method to determine the rational polynomial, we directly calculate the poles in Eq. (A1) employing the algorithm presented in Ref. [86]. We write the linearized Padé approximation $f(z)q(z) = p(z)$ in matrix form,

$$\mathbf{FV}_q \mathbf{q} = \mathbf{V}_p \mathbf{p}, \quad (\text{A2})$$

where $(\mathbf{F})_{ij} = f(z_i)\delta_{ij}$ is the diagonal matrix of function values, \mathbf{V}_q and \mathbf{V}_p are the Vandermonde matrices corresponding to q and p , and \mathbf{q} and \mathbf{p} are the polynomial coefficients. We rewrite the equation as

$$0 = (\mathbf{FV}_q, \mathbf{V}_p)(\mathbf{q}, -\mathbf{p})^T =: \mathbf{C}\mathbf{x}. \quad (\text{A3})$$

The number of poles M is then determined such that the numerical null dimension of the matrix \mathbf{C} is one. To calculate the

poles, we rewrite the rational polynomial $f(z) = p(z)/q(z)$ by factorizing a pole ϵ_m from $q(z) = (z - \epsilon_m)\tilde{q}_m(z)$, which leads to

$$zf(z)\tilde{q}_m(z) - p(z) = \epsilon_m f(z)\tilde{q}_m(z). \quad (\text{A4})$$

Again, we rewrite this set of equations in matrix form:

$$(\mathbf{zFV}_{\tilde{q}}, \mathbf{V}_p)(\tilde{\mathbf{q}}, -\mathbf{p})^T = \epsilon_m (\mathbf{FV}_{\tilde{q}}, 0)(\tilde{\mathbf{q}}, -\mathbf{p})^T. \quad (\text{A5})$$

This is a generalized eigenvalue problem, where the eigenvalues are the poles ϵ_m , and the eigenvectors are the coefficients of the polynomials p and \tilde{q} . Using the knowledge of the poles $\epsilon_{\sigma j}$, the residues $w_{\sigma j}$ can be obtained solving the linear equation in $w_{\sigma j}$. To reproduce noisy input, Padé places artificial poles along the imaginary axis. We verify that the residues of these poles are small and neglect them subsequently, and recalculate the residues including physical poles only [87]. It is necessary to verify that the contribution of unphysical poles is small. In the case of a pole close to or on the real axis, like, e.g., in the Mott insulating phase, Padé might incorrectly place such poles in the upper complex plane. However, it is essential not to neglect these poles.

Using Eq. (A1), we can evaluate the spectral function directly on the real axis

$$\begin{aligned} A_{\sigma}^{\text{analytic}}(E) &= -\frac{1}{\pi} \text{Im} \int_{-D}^D dE' \frac{\rho(E')}{E - E' - \tilde{\epsilon}_{\sigma} - \Sigma_{\sigma}(E)} \\ &= -\frac{1}{\pi} \text{Im} g(E - \tilde{\epsilon}_{\sigma} - \Sigma_{\sigma}(E)), \end{aligned} \quad (\text{A6})$$

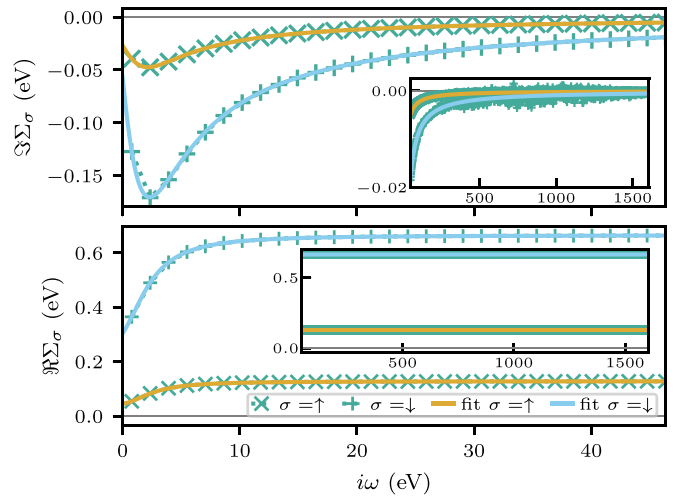


FIG. 11. Imaginary (top) and real (bottom) part of the self-energy for $T = 0.25$ eV. The main plots show the data (markers) of the first 30 Matsubara frequencies; the continuous line is the fit Eq. (A1). The insets show the remaining Matsubara frequencies (31–1024); note the different scale for the imaginary part.

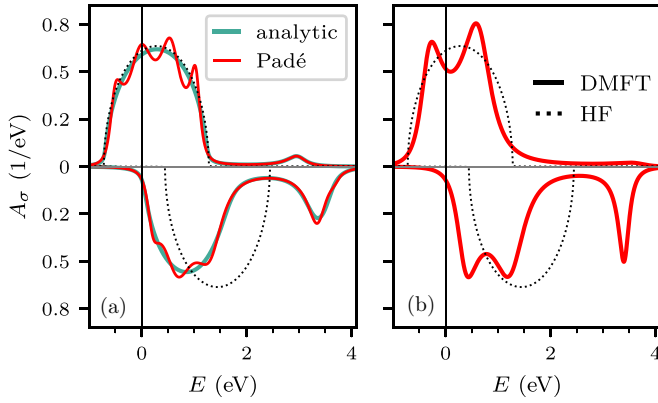


FIG. 12. (a) Comparison of the Padé analytic continuation of the Matsubara Green's function, Eq. (A8), with the direct evaluation of Eq. (A6), using the fit Eq. (A1) as input to both. (b) Padé analytic continuation of the *raw data* of the Matsubara Green's function *not* employing the fit Eq. (A1). The HF approximation is given as reference (dotted line).

where the integral evaluates for the Bethe lattice with infinite coordination number to

$$g(z) := \int_{-D}^D dE \frac{\rho(E)}{z - E} = \frac{2z}{D^2} \left[1 - \sqrt{1 - \left(\frac{z}{D}\right)^2} \right]. \quad (\text{A7})$$

We compare it with the Padé analytic continuation $A_\sigma^{\text{Padé}}(E) = -\text{Im}\tilde{G}_\sigma(E)/\pi$ of the Green's function evaluated on the imaginary axis,

$$G_\sigma(i\omega_n) = \int_{-D}^D dE' \frac{\rho(E')}{i\omega_n - E' - \tilde{\epsilon}_\sigma - \Sigma_\sigma(i\omega_n)} = g(i\omega_n - \tilde{\epsilon}_\sigma - \Sigma_\sigma(i\omega_n)). \quad (\text{A8})$$

In Fig. 12(a), we use the fitted $\Sigma_\sigma(z)$ as input to Eq. (A8). The figure shows that the analytic continuation of the Matsubara Green's function Eq. (A8) leads to spurious features similar to those in Ref. [24], in stark contrast to the analytic continuation of the self-energy used in Fig. 1. Figure 12(b) shows the Padé continuation using the noisy raw data Eq. (3) as input to Eq. (A8). The result qualitatively agrees with the previous results [24].

We conclude that, independent of the presence of noise, Padé is unable to reproduce the branch cut of the noninteracting Bethe DOS $\rho(E)$ from Matsubara frequency data Eq. (A8), as it approximates the function with a finite number of poles. The sharp band edges cannot be resolved, and oscillations similar to the Gibbs phenomenon in Fourier transform occur. We can further support this argument by looking into the analytic continuation of the hybridization function. From Eqs. (A1) and (A8), we can calculate the hybridization function on the Matsubara axis,

$$\Delta_\sigma(i\omega_n) = i\omega_n - \tilde{\epsilon}_\sigma - \Sigma_\sigma(i\omega_n) - 1/G_\sigma(i\omega_n). \quad (\text{A9})$$

This function encapsulates the effect of the DOS $\rho(E)$; if we perform the Padé analytic continuation $\tilde{\Delta}_\sigma(E)$, we get the spectral function

$$A_\sigma^{\text{Padé hyb}}(E) = -\frac{1}{\pi} \text{Im} \frac{1}{E - \tilde{\epsilon}_\sigma - \tilde{\Delta}_\sigma(E) - \Sigma_\sigma(E)}, \quad (\text{A10})$$

which shows the same features as $A_\sigma^{\text{Padé}}(E) = -\text{Im}\tilde{G}_\sigma(E)/\pi$ in Fig. 12.

An analytic continuation of the self-energy avoids this problem; the analytic expression for $\rho(E)$ is used directly, and the self-energy lacks such sharp features.

APPENDIX B: R-DMFT

In the following, we derive the R-DMFT equations [35,36] used in Sec. III B. We use an expansion in the coupling between the layers in the action formalism.

We start from the action S of the multilayer heterostructure, which we split into two parts,

$$S = \sum_l S_l + \Delta S. \quad (\text{B1})$$

S_l is the action of the isolated layer l , and ΔS contains the hopping in between the layers. To ease the notation, we introduce the convention that indices with a bar are summed over: \bar{l} is summed over layers, $\bar{\alpha}, \bar{\beta}$ over sites within a layer, and $\bar{\sigma}$ over spins. The contributions to the action Eq. (B1) read

$$S_l = \int_0^\beta d\tau (c_{l\bar{\alpha}\bar{\sigma}}^+ [(\partial_\tau + \tilde{\epsilon}_l)\delta_{\bar{\alpha}\bar{\beta}} + t_{\bar{\alpha}\bar{\beta}}^l] c_{l\bar{\beta}\bar{\sigma}} + U_l n_{l\bar{\alpha}\uparrow} n_{l\bar{\alpha}\downarrow}), \quad (\text{B2})$$

$$\Delta S = \int_0^\beta d\tau c_{l\bar{\alpha}\bar{\sigma}}^+ t_{l\bar{l}'} c_{l\bar{l}'\bar{\sigma}}. \quad (\text{B3})$$

We suppress the τ dependence of the Grassmann fields $c^+(\tau), c(\tau)$. The action S_l and ΔS correspond to the parts H_l and $\hat{H}_{l\bar{l}'}$ of the Hamiltonian, Eq. (7), neglecting the interlayer Coulomb interaction. The corresponding partition function reads

$$\mathcal{Z} = \int \mathcal{D}[c^+, c] e^{-S[c^+, c]} = \left[\prod_{l'} \mathcal{Z}_{l'} \right] \langle e^{-\Delta S} \rangle_{\sum_l S_l}. \quad (\text{B4})$$

Next we introduce auxiliary fields and expand the contributions of the isolated layers in cumulants. We truncate this expansion after the first order, keeping only the quadratic part in the auxiliary fields. This approximation results in a self-energy which is diagonal in the layers, $\Sigma_{l\alpha; l'\beta} = \Sigma_{\alpha\beta}^l \delta_{ll'}$.

We perform the *Grassmannian Hubbard-Stratonovich* transformation following Ref. [88]. We rewrite the exponential $e^{-\Delta S}$ as Gaussian integral over auxiliary Grassmann fields $\psi_{l\alpha\sigma}(\tau)$ and $\psi_{l\alpha\sigma}^+(\tau)$:

$$e^{-\Delta S} = \frac{1}{\mathcal{Z}_0} \int \mathcal{D}[\psi^+, \psi] e^{-\mathcal{S}_0 - \int_0^\beta d\tau (\psi_{l\bar{\alpha}\bar{\sigma}}^+ c_{l\bar{\alpha}\bar{\sigma}} + c_{l\bar{\alpha}\bar{\sigma}}^+ \psi_{l\bar{\alpha}\bar{\sigma}})}, \quad (\text{B5})$$

where we introduce the noninteracting auxiliary action

$$\mathcal{S}_0[\psi^+, \psi] = - \int_0^\beta d\tau \psi_{l\bar{\alpha}\bar{\sigma}}^+ (\mathbf{T}^{-1})_{\bar{l}\bar{\alpha}; \bar{l}'\bar{\beta}} \psi_{l\bar{l}'\bar{\sigma}}, \quad (\text{B6})$$

with the matrix $(\mathbf{T})_{l\alpha; l'\beta} = t_{ll'} \delta_{\alpha\beta}$. The corresponding partition function \mathcal{Z}_0 is

$$\mathcal{Z}_0 = \int \mathcal{D}[\psi^+, \psi] e^{-\mathcal{S}_0}. \quad (\text{B7})$$

Using Eq. (B5), we rewrite the partition function \mathcal{Z} as a field integral over auxiliary fields. The average $\langle \cdot \rangle_{\sum_l S_l}$ in

Eq. (B4) can be split into the contributions of the isolated layers, yielding

$$\mathcal{Z} = \frac{\prod_{l'} \mathcal{Z}_{l'}}{\mathcal{Z}_0} \int \mathcal{D}[\psi^+, \psi] e^{-\mathcal{S}_0[\psi^+, \psi]} \prod_l \left\langle \exp \left(- \int_0^\beta d\tau (\psi_{l\bar{\alpha}\bar{\sigma}}^+ c_{l\bar{\alpha}\bar{\sigma}} + c_{l\bar{\alpha}\bar{\sigma}}^+ \psi_{l\bar{\alpha}\bar{\sigma}}) \right) \right\rangle_{S_l}. \quad (\text{B8})$$

We re-exponentiate the average $\langle \cdot \rangle_{S_l}$ and expand the logarithm of the averages $\langle \cdot \rangle_{S_l}$ in terms of connected Green's functions,

$$\ln \left\langle \exp \left(- \int_0^\beta d\tau (\psi_{l\bar{\alpha}\bar{\sigma}}^+ c_{l\bar{\alpha}\bar{\sigma}} + c_{l\bar{\alpha}\bar{\sigma}}^+ \psi_{l\bar{\alpha}\bar{\sigma}}) \right) \right\rangle_{S_l} = - \sum_{n=1}^{\infty} \sum'_{\alpha_1 \dots \beta_n} \int d\tau_1 \dots \int d\tau_n \psi_{l\beta_1 \dots}^+ \psi_{l\alpha_1 \dots} G_{c \alpha_1 \dots \beta_n}^l, \quad (\text{B9})$$

with the connected Green's function

$$G_{c \alpha_1 \dots \beta_n}^l = - \langle c_{l\alpha_1} \dots c_{l\alpha_n} c_{l\beta_1}^+ \dots c_{l\beta_n}^+ \rangle_{S_l c}; \quad (\text{B10})$$

we use the abbreviation $\psi_{l\beta_1 \dots}^+ = \psi_{l\beta_1}^+ \dots \psi_{l\beta_n}^+$, and the prime at the sum denotes an ordered sum. The σ indices are suppressed. The next step is to establish a relation between the fermionic Green's functions G of the full lattice and the auxiliary field Green's functions \mathcal{G} . To shorten the notation, we introduce new indices a and b which denote sets $(l, \alpha, \sigma, \tau)$. Evidently a fermionic n -particle Green's function can be generated by differentiating the average $\langle \cdot \rangle_{(\sum_l S_l)}$ in Eq. (B8) with respect to the auxiliary fields:

$$G_{a_1 \dots a_n b_1 \dots b_n}^{(n)} = - \langle c_{a_1} \dots c_{a_n} c_{b_1}^+ \dots c_{b_n}^+ \rangle_S = - \frac{1}{\mathcal{Z}} \int \mathcal{D}[\psi^+, \psi] e^{-\mathcal{S}_0} \frac{\delta^{2n}}{\delta \psi_{b_1} \dots \delta \psi_{b_n} \delta \psi_{a_1}^+ \dots \delta \psi_{a_n}^+} \langle e^{-\sum_a (\psi_a^+ c_a + c_a^+ \psi_a)} \rangle_{\sum_l S_l}. \quad (\text{B11})$$

Using integration by parts [89], we can relate the fermionic G to the auxiliary fields Green's functions:

$$G_{a_1 \dots a_n b_1 \dots b_n}^{(n)} = - \frac{1}{\mathcal{Z}} \int \mathcal{D}[\psi^+, \psi] \left(e^{-\mathcal{S}_0} \frac{\overleftarrow{\delta}^{2n}}{\delta \psi_{b_1} \dots \delta \psi_{b_n} \delta \psi_{a_1}^+ \dots \delta \psi_{a_n}^+} \right) \langle e^{-\sum_a (\psi_a^+ c_a + c_a^+ \psi_a)} \rangle_{\sum_l S_l}. \quad (\text{B12})$$

The arrow in this equation indicates that the right derivative [89] is used, which means that the derivative acts from the right side on the Grassmann fields. We explicitly calculate the expression for the one-particle Green's function. The differentiation yields

$$e^{-\mathcal{S}_0} \frac{\overleftarrow{\delta}^2}{\delta \psi_a \delta \psi_b^+} = e^{-\mathcal{S}_0} \left[(T^{-1})_{ab} + \sum_{a'b'} (T^{-1})_{ab'} \psi_{b'} \psi_{a'}^+ (T^{-1})_{a'b} \right], \quad (\text{B13})$$

and thus the one-particle Green's function is

$$G_{ab} \equiv G_{ab}^{(1)} = -(T^{-1})_{ba} + \sum_{a'b'} (T^{-1})_{ba'} \mathcal{G}_{a'b'} (T^{-1})_{b'a}. \quad (\text{B14})$$

We still need to calculate the auxiliary field Green's function \mathcal{G} . At this point, we truncate the expansion Eq. (B9), keeping only keep the first order, $n = 1$, and hence the action is quadratic in the auxiliary field:

$$\mathcal{S} = \int_0^\beta d\tau \psi_{l\bar{\alpha}\bar{\sigma}}^+ (- (T^{-1})_{l\bar{\alpha}; l\bar{\tau}\bar{\beta}} + \delta_{l\bar{\alpha} l\bar{\tau}} G_{\bar{\alpha}\bar{\beta}\bar{\sigma}}^l) \psi_{l\bar{\tau}\bar{\beta}\bar{\sigma}}. \quad (\text{B15})$$

Then a Gaussian integration yields the auxiliary field Green's function \mathcal{G} :

$$\mathcal{G}_{ab} = (T^{-1} - \text{diag}(G^l))_{ab}^{-1}. \quad (\text{B16})$$

We plug this back into Eq. (B14) and obtain the matrix equation

$$\mathbf{G} = -\mathbf{T}^{-1} + \mathbf{T}^{-1} (\mathbf{T}^{-1} - \text{diag}(G^l))^{-1} \mathbf{T}^{-1} = (\text{diag}(G^l)^{-1} - \mathbf{T})^{-1}. \quad (\text{B17})$$

Here the second equality is the Woodbury matrix identity [90]. Thus, we can calculate the Green's function G of the full heterostructure from the Green's functions of the isolated layers G^l . Written in terms of the self-energy, we get

$$\mathbf{G}^{-1} = \text{diag}(i\omega_n - \epsilon_l - \Sigma_l'(i\omega_n)) - \mathbf{T}, \quad (\text{B18})$$

where the self-energies Σ_l' are determined by the Dyson equations of the isolated layers,

$$\Sigma_l' = G_0^{l-1} - G^{l-1}. \quad (\text{B19})$$

We determine these self-energies Σ_l' by using DMFT for every distinct isolated layer. This approximation is evidently correct

in the limit of isolated layers, $T = 0$, and in the limit of noninteracting layers, $U_l = 0$. This approximation is supplemented by self-consistency.

Self-consistent R-DMFT equations. We are going to replace the self-energy of the isolated layers, Σ'_l , by a self-consistently determined self-energy. We can also write Eq. (B18) in the form

$$\mathbf{G}^{-1} = \text{diag}((\mathbf{G}^{-1})_{ll}) - \mathbf{T}; \quad (\text{B20})$$

i.e., the inverse Green's function is written as sum over the diagonal and the off-diagonal elements. The Green's function

then reads

$$\mathbf{G} = [\text{diag}((\mathbf{G}^{-1})_{ll}) - \mathbf{T}]^{-1}. \quad (\text{B21})$$

This looks like a self-consistency equation, because it involves the same Green's function \mathbf{G} on the left- and right-hand sides of the equation. Finally, the Dyson equation for the self-energy reads

$$\Sigma_l = G_{0ll}^{-1} - G_{ll}^{-1}. \quad (\text{B22})$$

We determine the self-energy Σ_l by a DMFT scheme [35], instead of using Σ'_l from Eq. (B19).

-
- [1] I. Žutić, J. Fabian, and S. Das Sarma, *Rev. Mod. Phys.* **76**, 323 (2004).
- [2] M. I. Katsnelson, V. Y. Irkhin, L. Chioncel, A. I. Lichtenstein, and R. A. de Groot, *Rev. Mod. Phys.* **80**, 315 (2008).
- [3] P. Hohenberg and W. Kohn, *Phys. Rev.* **136**, B864 (1964).
- [4] W. Kohn, *Rev. Mod. Phys.* **71**, 1253 (1999).
- [5] R. Jones and O. Gunnarsson, *Rev. Mod. Phys.* **61**, 689 (1989).
- [6] R. Jones, *Rev. Mod. Phys.* **87**, 897 (2015).
- [7] R. A. de Groot, F. M. Mueller, P. G. van Engen, and K. H. J. Buschow, *Phys. Rev. Lett.* **50**, 2024 (1983).
- [8] T. Oka and N. Nagaosa, *Phys. Rev. Lett.* **95**, 266403 (2005).
- [9] T. Moriya, *Spin Fluctuations in Itinerant Electron Magnetism*, Springer Series in Solid-State Sciences (Springer, Berlin, 1985).
- [10] D. M. Edwards and J. A. Hertz, *J. Phys. F: Met. Phys.* **3**, 2191 (1973).
- [11] V. Yu. Irkhin and M. I. Katsnelson, *Fiz. Tverd. Tela (Leningrad)* **25**, 3383 (1983) [*Sov. Phys. Solid State* **25**, 1947 (1983)].
- [12] V. Y. Irkhin and M. I. Katsnelson, *J. Phys.: Condens. Matter* **2**, 7151 (1990).
- [13] V. Y. Irkhin and M. I. Katsnel'son, *Phys.-Usp.* **37**, 659 (1994).
- [14] Z. Wen, Z. Qiu, S. Tölle, C. Gorini, T. Seki, D. Hou, T. Kubota, U. Eckern, E. Saitoh, and K. Takanashi, *Sci. Adv.* **5**, eaaw9337 (2019).
- [15] V. Y. Irkhin and M. I. Katsnelson, *J. Phys. C: Solid State Phys.* **18**, 4173 (1985).
- [16] W. v. d. Linden and D. M. Edwards, *J. Phys.: Condens. Matter* **3**, 4917 (1991).
- [17] T. Obermeier, T. Pruschke, and J. Keller, *Phys. Rev. B* **56**, R8479 (1997).
- [18] W. Metzner and D. Vollhardt, *Phys. Rev. Lett.* **62**, 324 (1989).
- [19] A. Georges and G. Kotliar, *Phys. Rev. B* **45**, 6479 (1992).
- [20] A. Georges, G. Kotliar, W. Krauth, and M. J. Rozenberg, *Rev. Mod. Phys.* **68**, 13 (1996).
- [21] G. Kotliar and D. Vollhardt, *Phys. Today* **57**, 53 (2004).
- [22] K. Held, *Adv. Phys.* **56**, 829 (2007).
- [23] G. Kotliar, S. Y. Savrasov, K. Haule, V. S. Oudovenko, O. Parcollet, and C. A. Marianetti, *Rev. Mod. Phys.* **78**, 865 (2006).
- [24] L. Chioncel, M. I. Katsnelson, R. A. de Groot, and A. I. Lichtenstein, *Phys. Rev. B* **68**, 144425 (2003).
- [25] L. Chioncel, E. Arrigoni, M. I. Katsnelson, and A. I. Lichtenstein, *Phys. Rev. Lett.* **96**, 137203 (2006).
- [26] L. Chioncel, E. Arrigoni, M. I. Katsnelson, and A. I. Lichtenstein, *Phys. Rev. B* **79**, 125123 (2009).
- [27] L. Chioncel, M. I. Katsnelson, G. A. de Wijs, R. A. de Groot, and A. I. Lichtenstein, *Phys. Rev. B* **71**, 085111 (2005).
- [28] L. Chioncel, P. Mavropoulos, M. Lezaic, S. Blugel, E. Arrigoni, M. I. Katsnelson, and A. I. Lichtenstein, *Phys. Rev. Lett.* **96**, 197203 (2006).
- [29] L. Chioncel, H. Allmaier, E. Arrigoni, A. Yamasaki, M. Daghofer, M. I. Katsnelson, and A. I. Lichtenstein, *Phys. Rev. B* **75**, 140406(R) (2007).
- [30] H. Allmaier, L. Chioncel, E. Arrigoni, M. I. Katsnelson, and A. I. Lichtenstein, *Phys. Rev. B* **81**, 054422 (2010).
- [31] C. Morari, H. Allmaier, F. Beuiseanu, T. Jurcut, and L. Chioncel, *Phys. Rev. B* **85**, 085413 (2012).
- [32] L. Chioncel, I. Leonov, H. Allmaier, F. Beuiseanu, E. Arrigoni, T. Jurcut, and W. Potz, *Phys. Rev. B* **83**, 035307 (2011).
- [33] F. Beuiseanu, C. Horea, E.-V. Macocian, T. Jurcut, L. Vitos, and L. Chioncel, *Phys. Rev. B* **83**, 125107 (2011).
- [34] J. Hubbard, *Proc. R. Soc. London A* **276**, 238 (1963).
- [35] M. Potthoff and W. Nolting, *Phys. Rev. B* **60**, 7834 (1999).
- [36] J. K. Freericks, *Phys. Rev. B* **70**, 195342 (2004).
- [37] A. Weh, J. Otsuki, and L. Chioncel, *JPS Conf. Proc.* **30**, 011005 (2020).
- [38] V. E. Korepin and F. H. Eßler, in *Exactly Solvable Models of Strongly Correlated Electrons*, Advanced Series in Mathematical Physics Vol. 18 (World Scientific, Singapore, 1994), pp. 2–8.
- [39] E. Gull, A. J. Millis, A. I. Lichtenstein, A. N. Rubtsov, M. Troyer, and P. Werner, *Rev. Mod. Phys.* **83**, 349 (2011).
- [40] T. A. Maier, M. Jarrell, T. Pruschke, and M. Hettler, *Rev. Mod. Phys.* **77**, 1027 (2005).
- [41] A. N. Rubtsov, M. I. Katsnelson, and A. I. Lichtenstein, *Phys. Rev. B* **77**, 033101 (2008).
- [42] A. Toschi, A. A. Katanin, and K. Held, *Phys. Rev. B* **75**, 045118 (2007).
- [43] A. N. Rubtsov, V. V. Savkin, and A. I. Lichtenstein, *Phys. Rev. B* **72**, 035122 (2005).
- [44] E. Gull, P. Werner, O. Parcollet, and M. Troyer, *Europhys. Lett.* **82**, 57003 (2008).
- [45] P. Werner, A. Comanac, L. de' Medici, M. Troyer, and A. J. Millis, *Phys. Rev. Lett.* **97**, 076405 (2006).
- [46] L. Wang, J.-N. Zhuang, X. Dai, and X. C. Xie, *arXiv:1001.2943*.

- [47] F. A. Wolf, I. P. McCulloch, and U. Schollwöck, *Phys. Rev. B* **90**, 235131 (2014).
- [48] M. Ganahl, M. Aichhorn, H. G. Evertz, P. Thunstrom, K. Held, and F. Verstraete, *Phys. Rev. B* **92**, 155132 (2015).
- [49] D. Bauernfeind, M. Aichhorn, and H. G. Evertz, [arXiv:1906.09077](https://arxiv.org/abs/1906.09077).
- [50] D. Bauernfeind, M. Zingl, R. Triebl, M. Aichhorn, and H. G. Evertz, *Phys. Rev. X* **7**, 031013 (2017).
- [51] D. Bauernfeind, R. Triebl, M. Zingl, M. Aichhorn, and H. G. Evertz, *Phys. Rev. B* **97**, 115156 (2018).
- [52] D. Bauernfeind and M. Aichhorn, *SciPost Phys.* **8**, 024 (2020).
- [53] S. R. White, *Phys. Rev. Lett.* **69**, 2863 (1992).
- [54] U. Schollwöck, *Ann. Phys.* **326**, 96 (2011).
- [55] G. Vidal, *Phys. Rev. Lett.* **91**, 147902 (2003).
- [56] G. Vidal, *Phys. Rev. Lett.* **93**, 040502 (2004).
- [57] T. Barthel, U. Schollwöck, and S. R. White, *Phys. Rev. B* **79**, 245101 (2009).
- [58] R. Bulla, A. C. Hewson, and T. Pruschke, *J. Phys.: Condens. Matter* **10**, 8365 (1998).
- [59] G. A. Baker, *Essentials of Padé Approximants* (Academic Press, San Diego, 1975).
- [60] H. J. Vidberg and J. W. Serene, *J. Low Temp. Phys.* **29**, 179 (1977).
- [61] Y. Ohnuma, M. Matsuo, and S. Maekawa, *Phys. Rev. B* **94**, 184405 (2016).
- [62] M. Wallerberger, A. Hausoel, P. Gunacker, A. Kowalski, N. Parragh, F. Goth, K. Held, and G. Sangiovanni, *Comput. Phys. Commun.* **235**, 388 (2019).
- [63] J. Otsuki, M. Ohzeki, H. Shinaoka, and K. Yoshimi, *Phys. Rev. E* **95**, 061302(R) (2017).
- [64] K. Yoshimi, J. Otsuki, Y. Motoyama, M. Ohzeki, and H. Shinaoka, *Comput. Phys. Commun.* **244**, 319 (2019).
- [65] L. Chen and J. K. Freericks, *Phys. Rev. B* **75**, 125114 (2007).
- [66] S. T. F. Hale and J. K. Freericks, *Phys. Rev. B* **85**, 205444 (2012).
- [67] A. Fuhrmann, D. Heilmann, and H. Monien, *Phys. Rev. B* **73**, 245118 (2006).
- [68] S. S. Kancharla and S. Okamoto, *Phys. Rev. B* **75**, 193103 (2007).
- [69] R. W. Helmes, T. A. Costi, and A. Rosch, *Phys. Rev. Lett.* **101**, 066802 (2008).
- [70] R. Nourafkan and F. Marsiglio, *Phys. Rev. B* **83**, 155116 (2011).
- [71] S. Okamoto and A. J. Millis, *Phys. Rev. B* **70**, 075101 (2004).
- [72] S. Okamoto and A. J. Millis, *Phys. Rev. B* **70**, 241104(R) (2004).
- [73] S. S. Kancharla and E. Dagotto, *Phys. Rev. B* **74**, 195427 (2006).
- [74] S. Ueda, N. Kawakami, and M. Sigrist, *Phys. Rev. B* **85**, 235112 (2012).
- [75] D. A. Knoll and D. E. Keyes, *J. Comput. Phys.* **193**, 357 (2004).
- [76] P. Virtanen, R. Gommers, T. E. Oliphant, M. Haberland, T. Reddy, D. Cournapeau, E. Burovski, P. Peterson, W. Weckesser, J. Bright, S. J. van der Walt, M. Brett, J. Wilson, K. Jarrod Millman, N. Mayorov, A. R. Nelson, E. Jones, R. Kern, E. Larson, C. Carey, Í. Polat, Y. Feng, E. W. Moore, J. Vander Plas, D. Laxalde, J. Perktold, R. Cimrman, I. Henriksen, E. Quintero, C. R. Harris, A. M. Archibald, A. H. Ribeiro, F. Pedregosa, P. van Mulbregt, and SciPy 1.0 Contributors, *Nat. Methods* **17**, 261 (2020).
- [77] We can formulate an equivalent root-search $\tilde{r}(V, \mu)$ problem to Eq. (16) starting from the potential V instead of the occupation n .
- [78] M. Breitschaft, V. Tinkl, N. Pavlenko, S. Paetel, C. Richter, J. R. Kirtley, Y. C. Liao, G. Hammerl, V. Eyert, T. Kopp, and J. Mannhart, *Phys. Rev. B* **81**, 153414 (2010).
- [79] N. Pavlenko, T. Kopp, E. Y. Tsymbal, G. A. Sawatzky, and J. Mannhart, *Phys. Rev. B* **85**, 020407(R) (2012).
- [80] N. Pavlenko, T. Kopp, E. Y. Tsymbal, J. Mannhart, and G. A. Sawatzky, *Phys. Rev. B* **86**, 064431 (2012).
- [81] N. Pavlenko, T. Kopp, and J. Mannhart, *Phys. Rev. B* **88**, 201104(R) (2013).
- [82] A. Ohtomo, D. A. Muller, J. L. Grazul, and H. Y. Hwang, *Nature (London)* **419**, 378 (2002).
- [83] A. Ohtomo and H. Y. Hwang, *Nature (London)* **427**, 423 (2004).
- [84] G. A. de Wijs and R. A. de Groot, *Phys. Rev. B* **64**, 020402(R) (2001).
- [85] R.-J. Zhang, U. Eckern, and U. Schwingenschlögl, *ACS Appl. Mater. Interfaces* **6**, 14516 (2014).
- [86] S. Ito and Y. Nakatsukasa, *Numer. Math.* **139**, 633 (2018).
- [87] It is necessary to verify that the contribution of unphysical poles is small. In case of a pole close to or on the real axis, like, e.g., in the Mott insulating phase, Padé might incorrectly place such poles in the upper complex plane. However, it is essential to not neglect these poles.
- [88] S. Pairault, D. Sénéchal, and A.-M. Tremblay, *Eur. Phys. J. B* **16**, 85 (2000).
- [89] F. A. Berezin, *The Method of Second Quantization* (Academic Press Inc., New York, London, 1966).
- [90] N. J. Higham, *Accuracy and Stability of Numerical Algorithms*, Other Titles in Applied Mathematics (Society for Industrial and Applied Mathematics, Philadelphia, PA, 2002).