Signatures of Quantum Phase Transitions after Quenches in Quantum Chaotic One-Dimensional Systems

Asmi Haldar[®], ^{1,2} Krishnanand Mallayya, ^{3,4} Markus Heyl[®], ² Frank Pollmann, ⁵ Marcos Rigol[®], ³ and Arnab Das¹ ¹Indian Association for the Cultivation of Science (School of Physical Sciences), 2A and 2B Raja S. C. Mullick Road, Kolkata 700032, India ²Max Planck Institute for the Physics of Complex Systems, Nöthnitzer Straße 38, D-01187, Dresden, Germany ³Department of Physics, The Pennsylvania State University, University Park, Pennsylvania 16802, USA ⁴Department of Physics, Cornell University, Ithaca, New York 14850, USA ⁵Department of Physics, Technische Universität München, James-Franck-Straße 1/I 85748 Garching b. München, Germany

(Received 10 April 2020; revised 10 May 2021; accepted 13 July 2021; published 20 September 2021)

Quantum phase transitions are central to our understanding of why matter at very low temperatures can exhibit starkly different properties upon small changes of microscopic parameters. Accurately locating those transitions is challenging experimentally and theoretically. Here, we show that the antithetic strategy of forcing systems out of equilibrium via sudden quenches provides a route to locate quantum phase transitions. Specifically, we show that such transitions imprint distinctive features in the intermediate-time dynamics, and results after equilibration, of local observables in quantum chaotic spin chains. Furthermore, we show that the effective temperature in the expected thermal-like states after equilibration can exhibit minima in the vicinity of the quantum critical points. We discuss how to test our results in experiments with Rydberg atoms and explore nonequilibrium signatures of quantum critical points in models with topological transitions.

DOI: 10.1103/PhysRevX.11.031062 Subject Areas: Condensed Matter Physics, **Quantum Physics**

I. INTRODUCTION

Quantum phase transitions are key to our perception of quantum matter across fields in physics, from quark-gluon plasma and neutron stars to quantum magnets and hightemperature superconductors [1,2]. At those transitions, different quantities in completely different systems can exhibit universal behavior, something that we understand thanks to the development of the renormalization group theory. Among the challenges that remain for each specific system is to (if possible) find experimentally where quantum phase transitions occur, as well as theoretically predict their locations using simplified models. Quantum simulators promise to overcome the latter challenge by experimental means, as they provide pristine and controllable realizations of theoretical models [3,4].

Quantum simulators also provide access to real-time dynamics, which is something that can be used to explore

Published by the American Physical Society under the terms of the Creative Commons Attribution 4.0 International license. Further distribution of this work must maintain attribution to the author(s) and the published article's title, journal citation, and DOI. Open access publication funded by the Max Planck Society.

unique aspects of crossing a quantum phase transition in real time. For example, recently, a Rydberg-atom quantum simulator was used to probe the Kibble-Zurek mechanism of universal defect production for slow parameter sweeps [5]. On the theoretical side, recent works have provided evidence that nonequilibrium quantum evolution can be used to probe quantum phase transitions in integrable systems [6,7], in prethermal states for models close to integrability [8], or through out-of-time-order correlators [9]. However, identifying real-time signatures of quantum phase transitions in generic (quantum chaotic) many-body systems has remained a challenge.

In this work, we show that generic quantum matter can exhibit dynamical signatures of quantum phase transitions by the antithetic strategy of forcing these systems out of equilibrium and, therefore, beyond the ground-state manifold. We find that the intermediate-time dynamics of local observables and of the entanglement entropy exhibit distinct features after quantum quenches in the anisotropic next-nearest-neighbor Ising (ANNNI) chain upon tuning the quench parameter across an underlying quantum phase transition. Specifically, we find that the derivatives of local observables with respect to the quench parameter develop prominent dips and peaks in the vicinity of the quantum phase transition. We determine the quantum real-time evolution by means of the infinite-time-evolved block decimation (iTEBD), which provides numerically exact results for the transient to intermediate-time dynamics in the thermodynamic limit [10–12].

In order to access the long-time (asymptotic) properties of the considered quantum chaotic system after the expected thermalization, we employ a numerical linked cluster expansion (NLCE) for thermal equilibrium states [13]. We again find distinct signatures of the quantum phase transition in derivatives of the correlation functions. Also, the effective temperature exhibits a marked minimum as a function of the quench parameter in the close vicinity of the quantum phase transition. Since the considered onedimensional system does not support singular behavior after equilibration, upon assuming that eigenstate thermalization occurs [14–17], these prominent features are not associated with nonanalytic properties (in contrast to the integrable systems studied in Refs. [6,7]) but, nevertheless, represent distinct signatures of quantum phase transitions. Finally, we discuss similar phenomena for quantum phase transitions involving topologically different quantum states. We also discuss how our findings can be tested in current experiments with Rydberg atoms.

The presentation is organized as follows. In Sec. II, we introduce the Hamiltonian of the ANNNI chain and introduce the protocol used to probe the ferromagnetic to paramagnetic quantum phase transition via dynamics following quantum quenches. The results obtained for dynamics after the quenches are presented in Sec. III, while the results after thermalization are presented in Sec. IV. Combining results from the dynamics and thermalization, in Sec. V, we report the estimated phase diagram for the ferromagnetic to paramagnetic quantum phase transition for a wide range of parameters of the ANNNI chain. In Sec. VI, we discuss the feasibility of testing our results experimentally, while in Sec. VII we discuss the applicability of our protocol to detect topological quantum phase transitions. In Sec. VIII, we summarize our results and discuss their implications.

II. ANNNI HAMILTONIAN AND QUENCH PROTOCOL

The ANNNI chain is a very well-studied spin model (see, e.g., Ref. [18]). Its Hamiltonian in a chain with L sites can be written as

$$\hat{H} \doteq -\sum_{i}^{L} \sigma_{i}^{x} \sigma_{i+1}^{x} + \kappa \sum_{i}^{L} \sigma_{i}^{x} \sigma_{i+2}^{x} - \Gamma \sum_{i}^{L} \sigma_{i}^{z}. \tag{1}$$

When mapped onto a fermionic Hamiltonian using the Jordan-Wigner transformation [19], the next-nearest-neighbor term (with strength κ) maps onto a four-fermion interaction. At T=0, this model has a rich (and still partly controversial) phase diagram in the κ - Γ plane. The quantum

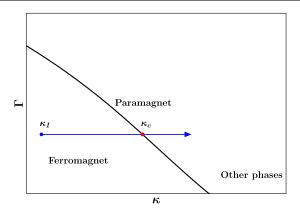


FIG. 1. Schematic representation of our quench protocol, superimposed on a schematic ground-state phase diagram of the ANNNI chain.

phase transition line from the ferromagnetic to the paramagnetic phase, which occurs as the antiferromagnetic next-nearest-neighbor coupling $\kappa > 0$ crosses a critical value for a fixed $|\Gamma| < 1$, is a second-order phase transition (see, e.g., Ref. [20]). In the quadrant ($\kappa > 0$, $\Gamma > 0$), this line is well described using second-order perturbation theory, with the critical parameters satisfying (see Fig. 11) [20]

$$1 - 2\kappa_c = \Gamma_c - \Gamma_c^2 \frac{\kappa_c}{2(1 - \kappa_c)}.$$
 (2)

To probe this ferromagnetic to paramagnetic quantum phase transition at a fixed value of Γ , we generate a family of Hamiltonians $\hat{H}(\kappa)$. We then generate a family of nonequilibrium states via quenches with $\hat{H}(\kappa)$. The protocol (straightforward to generalize to other models) consists of following steps (see Fig. 1).

- (i) The initial state is fixed to be the ground state $|\psi(\kappa_I)\rangle$ of $\hat{H}(\kappa_I)$, where κ_I is deep in the ferromagnetic phase.
- (ii) We suddenly change (quench) $\kappa_I \to \kappa$ at t=0 and study the unitary time evolution of the system under the time-independent Hamiltonian $\hat{H}(\kappa)$, i.e., $|\psi(t,\kappa)\rangle = \exp[-i\hat{H}(\kappa)t]|\psi(\kappa_I)\rangle$ (we set $\hbar=1$).
- (iii) We compute expectation values of observables $\mathcal{O}(t,\kappa) = \langle \psi(t,\kappa) | \hat{\mathcal{O}} | \psi(t,\kappa) \rangle$.
- (iv) For a fixed value of t, we study how $\mathcal{O}(t,\kappa)$ changes with κ , focusing on the behavior in the vicinity of κ_c , where κ_c is the critical value of κ for the transition given the selected value of Γ .

III. QUANTUM DYNAMICS

We study the time evolution of observables after quantum quenches in an infinite ANNNI chain using iTEBD (see the Appendix A) [10–12]. Following the protocol introduced in Sec. II (see Fig. 1), we fix Γ (we take $\Gamma=0.2$) and then fix κ_I so that the initial state is a ground state of the ANNNI chain deep in the ferromagnetic phase

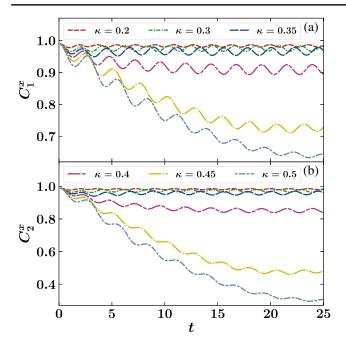


FIG. 2. Time evolution of (a) C_1^x and (b) C_2^x for six values of κ after quenches starting from the ground state of the ANNNI Hamiltonian with $\Gamma = 0.2$ and $\kappa_I = 0$.

(we take $\kappa_I=0$). In our iTEBD calculations, we introduce a very small (approximately 10^{-6}) longitudinal field to pin one of the two degenerate maximally polarized ground states. The critical value of κ for the ferromagnetic to paramagnetic quantum phase transition for $\Gamma=0.2$ is $\kappa_c\approx0.41$.

We first focus on the dynamics of two local observables, the nearest- and next-nearest-neighbor longitudinal correlators

$$C_{1(2)}^{x} = \frac{1}{L} \sum_{i=1}^{L} \langle \sigma_i^x \sigma_{i+1(2)}^x \rangle.$$
 (3)

In Fig. 2, we show results for the time evolution of C_1^x [Fig. 2(a)] and C_2^{κ} [Fig. 2(b)] for six values of κ after the quench. The dynamics of both longitudinal correlators is qualitatively similar for the values of κ shown. Their decrease with time speeds up as κ increases about κ_c . How the closeness to κ_c affects the dynamics is better seen by plotting the correlations for fixed times t after the quench as functions of κ [step (iv) in the protocol introduced in Sec. II]. This plotting is done in Fig. 3, where we show results for C_1^x [Fig. 3(a)] and C_2^x [Fig. 3(b)]. At all times reported, C_1^x and C_2^x decrease rapidly with increasing the value of κ for $\kappa \gtrsim \kappa_c$. In addition, with increasing time, the decrease in the correlators becomes more prominent when $\kappa \approx \kappa_c$. This fact is apparent in the insets, where we show the derivative of the correlators. They develop sharper dips close to κ_c as the evolution time

In Refs. [6,7], it is proven that following the same protocol discussed here but for noninteracting models (or

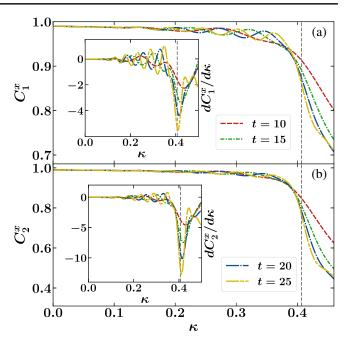


FIG. 3. Ferromagnetic to paramagnetic quantum phase transition in the ANNNI chain as revealed via real-time dynamics of local observables. (a) C_1^x and (b) C_2^x at different times plotted as functions of κ after the quench (the legend is the same for both observables). Insets: derivative with respect to κ of the results shown in the main figure. The initial state is the ground state of the ANNNI Hamiltonian with $\Gamma=0.2$ and $\kappa_I=0$. The vertical dashed lines mark the critical $\kappa_c\approx 0.41$.

models mappable to them) results in nonanalytic behavior of local observables at the quantum phase transition in the limit $t \to \infty$ (after having taken the thermodynamic limit first). While such is not the case in the quenches in generic models studied here (see Sec. IV), the prominent features seen in Fig. 3 at finite times are promising for an experimental determination of κ_c .

We also study the dynamics of the half-chain entanglement entropy $S_{1/2} = -\text{Tr}[\rho_{1/2} \ln \rho_{1/2}]$, where $\rho_{1/2}$ is the density matrix of the half chain (obtained by tracing out the other half). This nonlocal observable is expected to increase linearly with time in quantum chaotic systems [21]. In Fig. 4(a), we plot the time evolution of $S_{1/2}$ for six values of κ . As for the local operators in Fig. 2(a), the change of $S_{1/2}$ with time speeds up as κ increases about κ_c . Figure 4(b) shows $S_{1/2}$ at fixed times t after the quench plotted versus κ , and the inset in Fig. 4(b) shows the derivative with respect to κ of the results in the main figure. Like the local operators in Fig. 3, the behavior of the half-chain entanglement entropy carries a marker of the quantum phase transition.

A. Changing κ_I

In Fig. 5, we show the derivative of C_1^x with respect to κ at a fixed time after the quench, plotted as a function of κ ,

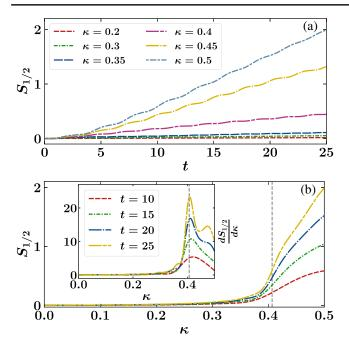


FIG. 4. Ferromagnetic to paramagnetic quantum phase transition in the ANNNI chain as revealed via real-time dynamics of the half-chain entanglement entropy $S_{1/2}$. (a) Time evolution of $S_{1/2}$ for six values of κ . (b) $S_{1/2}$ at different times plotted as a function of κ . Inset: derivative with respect to κ of the results shown in the main figure. The initial state for the dynamics is the ground state of the ANNNI Hamiltonian with $\Gamma=0.2$ and $\kappa_I=0$. The vertical dashed lines mark the critical $\kappa_c\approx0.41$.

for different values of κ_I in the initial ground state. We recall that as κ_I departs from κ_c , for $\kappa_I < \kappa_c$, the ground state of the system is deeper in the ferromagnetic phase. The results in Fig. 5 show that starting deeper in the ferromagnetic phase results in a slightly shallower dip in $dC_1^x/d\kappa$, while its position remains unchanged. This result

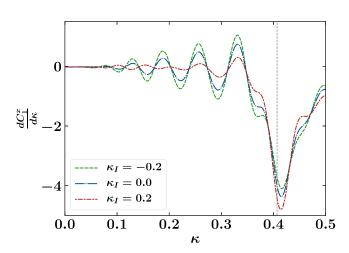


FIG. 5. Results for $dC_1^x/d\kappa$, as those in the inset in Fig. 3(a), obtained at a fixed time t=15 after the quench for different values of κ_I (= -0.2, 0, 0.2) in the initial ground state. The vertical dashed line marks the critical $\kappa_c \approx 0.41$.

might be expected as the departure of κ_I from κ_c increases the magnitude of the quench, and, hence, increases the final energy density, thereby blunting the signature of the quantum phase transition. This result is consistent with the ones in Sec. IV C, where we discuss the effect that the increase in the magnitude of the quench has in observables after thermalization.

IV. RESULTS AFTER THERMALIZATION

Because of the linear growth of the entanglement entropy seen in Fig. 4, the iTEBD technique allows one to study dynamics only at short and intermediate times. To explore the fate of observables after thermalization, we use a NLCE [13]. We broaden the class of initial states to explore how initial nonzero temperatures modify the behavior of observables after thermalization.

Here, we consider more general quenches within the ANNNI Hamiltonian involving initial states $\hat{\rho}_I$ that are thermal equilibrium states of the initial Hamiltonian $\hat{H}(\kappa_I)$. For an initial temperature T_I , $\hat{\rho}_I$ has the form

$$\hat{\rho}_I = \frac{e^{-\hat{H}(\kappa_I)/T_I}}{\text{Tr}[e^{-\hat{H}(\kappa_I)/T_I}]}.$$
(4)

When $T_I = 0$, $\hat{\rho}_I$ is the ground state of $\hat{H}(\kappa_I)$. As in the previous section, we quench $\kappa_I \to \kappa$, while Γ is kept unchanged ($\Gamma = 0.2$). In Secs. IVA and IVB, we fix $\kappa_I = 0$. In Sec. IVC, we explore what changes when κ_I is varied within the ferromagnetic phase ($\kappa_I < \kappa_c \approx 0.41$).

Since the energy after the quench is the only conserved quantity, at sufficiently long times in the thermodynamic limit, observables are expected to be described by a Gibbs ensemble (GE) [17]:

$$\hat{\rho}_{GE}(\kappa) = \frac{e^{-\hat{H}(\kappa)/T(\kappa)}}{\text{Tr}[e^{-\hat{H}(\kappa)/T(\kappa)}]},$$
(5)

with a temperature $T(\kappa) > 0$ (which is nonzero even when $T_I = 0$) determined by the energy $E(\kappa)$ set by the initial state $\hat{\rho}_I$, as dictated by

$$\operatorname{Tr}[\hat{\rho}_{GE}(\kappa)\hat{H}(\kappa)] = \operatorname{Tr}[\hat{\rho}_{I}\hat{H}(\kappa)]. \tag{6}$$

We use the NLCE technique introduced in Refs. [13] to study the thermal expectation values of observables in the thermodynamic limit (see Appendix A for details). All the NLCE results for the ANNNI chain are obtained using 15 orders of the maximally connected cluster expansion introduced in Ref. [22]. To gauge how well the series converges, we estimate the convergence error for an observable by computing the relative difference between the last two orders (14 and 15) of the NLCE [22]. We report only results whose convergence error for the energy is less than 10^{-5} . $T(\kappa)$ is obtained by numerically matching the

energies in the left and right sides in Eq. (6). Both energies are evaluated using NLCE to 15 orders, and $T(\kappa)$ is computed by enforcing that their relative difference be less than 10^{-11} (see Ref. [22]). For observables other than the energy, we report only results whose convergence errors are less than 5×10^{-5} (except for the entropy, for which we set the cutoff to be 7×10^{-5}). Those errors are small enough to be unimportant for the discussions that follow.

A. Observables

As mentioned before, in the thermodynamic limit at sufficiently long times after the quench, thermalization is expected to occur in the nonintegrable systems considered here [17]. Next, we study the expected thermal equilibrium results that observables \hat{O} reach after equilibration following the quench.

In the space of all possible thermal equilibrium ensembles parameterized by the coordinates (T, κ) , the initial state $\hat{\rho}_I$ sets a trajectory $T(\kappa)$ determined by Eq. (6). One can then write

$$\frac{dO}{d\kappa} = \frac{dT}{d\kappa} \left(\frac{\partial O}{\partial T} \right)_{\kappa} + \left(\frac{\partial O}{\partial \kappa} \right)_{T}. \tag{7}$$

Since $O(T, \kappa)$ is an analytic function whenever T > 0 and since $dT/d\kappa$ is expected to be a smooth function of κ (we discuss this expectation in Sec. IV B), $dO/d\kappa$ must be a smooth function of κ after equilibration following the quench. Still, for observables that are indicators of the quantum phase transition in nonintegrable systems (e.g., order parameters and related observables), $(\partial O/\partial T)_{\kappa}$ and $(\partial O/\partial \kappa)_T$ can be large if T is low when κ is close to κ_c (we show the latter to be the case for our quenches in Sec. IV B). This conclusion means that, even in thermal equilibrium, it is possible to have prominent (but smooth) features in $dO/d\kappa$ as observed at intermediate times in the previous section. In integrable systems, in which all possible states after equilibration are described by generalized Gibbs ensembles that are parameterized by extensive numbers of quantities [23,24], nonanalytic behavior is possible and is, in fact, observed in Refs. [6,7].

In Fig. 6, we show the thermal equilibrium results obtained for the nearest-neighbor (C_1^x) and the next-nearest-neighbor (C_2^x) longitudinal spin correlations per site [see Eq. (3)] as functions of κ after the quench, as well as their expectation values in the ground state of $\hat{H}(\kappa)$ computed with iTEBD. The main figures show $dC_{1(2)}/d\kappa$, while the insets show $C_{1(2)}(\kappa)$, for various initial temperatures T_I and in the ground state (dotted lines, computed with iTEBD). In the ground state, C_1^x and C_2^x are nearly one in the ferromagnetic phase and exhibit a rapid decrease when crossing the quantum phase transition (prominent minima can be seen in $dC_{1(2)}/d\kappa$ at κ_c); i.e., they serve as indicators of the quantum phase transition. (They also serve

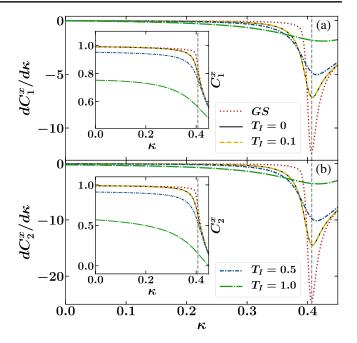


FIG. 6. The nearest- (next-nearest-) neighbor longitudinal spin-spin correlation per site C_1^x (C_2^x) [see Eq. (3)], evaluated in thermal equilibrium using NLCE following quenches $\kappa_I=0\to\kappa$, with $T_I=0$, 0.1, 0.5, and 1.0. We also show C_1^x and C_2^x in the ground state of $\hat{H}(\kappa)$ (dotted lines) computed using iTEBD. The main figures in (a) and (b) show $dC_1/d\kappa$ and $dC_2/d\kappa$, respectively, while the corresponding insets show C_1^x and C_2^x . The vertical dashed lines mark the critical $\kappa_c\approx 0.41$.

as indicators of the ferromagnetic to paramagnetic quantum phase transition in the integrable transverse field Ising model; see Appendix B.) This zero-temperature behavior is the precursor of the behavior of C_1^x and C_2^x observed in the insets for low initial T_I , which, in turn, produces the prominent minima in $dC_{1(2)}/d\kappa$ near κ_c observed in the main figures. Figure 6 shows that the position of the minima drifts away from κ_c , and they become shallower, with increasing T_I . Note that the results for $T_I=0$ and $T_I=0.1$ overlap in the plots.

Qualitatively similar results are obtained for other local observables, such as the transverse magnetization per site $m^z = \sum_i \sigma_i^z / L$, shown in Fig. 7(a), and for the (von Neumann) entropy per site $s=-{\rm tr}(\hat{\rho}_{\rm GE}\ln\hat{\rho}_{\rm GE})/L$ of the thermal state $\hat{\rho}_{GE}(\kappa)$, shown in Fig. 7(b). In the ground state, m^z increases rapidly when transitioning from the ferromagnetic to the paramagnetic phase, as shown in Fig. 7(a) (dotted lines, computed with iTEBD). Hence, m^z serves as an indicator of the quantum phase transition, and its behavior at zero temperature is the reason there are prominent maxima in $dm^z/d\kappa$ near κ_c for quenches at low T_I . (See Appendix B for ground-state results of m^z across the ferromagnetic to paramagnetic quantum phase transition in the integrable transverse field Ising model.) The entropy, on the other hand, is strictly zero at zero temperature; i.e., it does not change at the phase transition [the

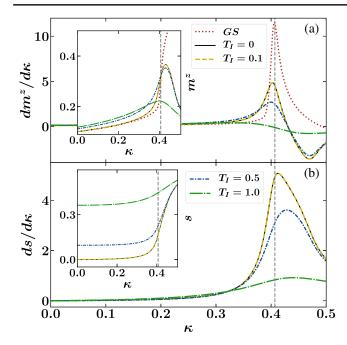


FIG. 7. The transverse spin magnetization (m^z) and the von Neumann entropy (s), per site (see the text), evaluated using NLCE in thermal equilibrium following quenches $\kappa_I = 0 \rightarrow \kappa$ with $T_I = 0$, 0.1, 0.5, and 1.0. The main figures in (a) and (b) show $dm^z/d\kappa$ and $ds/d\kappa$, respectively, while the corresponding insets show m^z and s. In (a), we also show results for m^z in the ground state of $\hat{H}(\kappa)$ (dotted lines) computed using iTEBD. The vertical dashed line marks the critical $\kappa_c \approx 0.41$.

entanglement entropy does change, as shown in Fig. 4(b)]. However, as we show in Sec. IV B, when T_I is low, the temperature after quench increases rapidly when κ crosses κ_c , and this increase produces the rapid increase of s seen in Fig. 7(b).

B. Temperature

Let us now show that $dT/d\kappa$ is a smooth function of κ . The ANNNI Hamiltonian can be written as $\hat{H}(\kappa) = \hat{H}_0 + \kappa \hat{V}$, so that keeping the initial state $\hat{\rho}_I$ fixed and changing κ after the quench results in $E(\kappa)$ being a linear function of κ :

$$E(\kappa) = (\text{Tr}[\hat{\rho}_I \hat{H}_0]) + \kappa(\text{Tr}[\hat{\rho}_I \hat{V}]), \tag{8}$$

with a slope $A \equiv dE(\kappa)/d\kappa = \text{Tr}[\hat{\rho}_I \hat{V}].$

As in the previous section for $dO/d\kappa$, for the energy, one can write

$$\frac{dE}{d\kappa} = \frac{dT}{d\kappa} \left(\frac{\partial E}{\partial T} \right)_{\kappa} + \left(\frac{\partial E}{\partial \kappa} \right)_{T}, \tag{9}$$

where $(\partial E/\partial T)_{\kappa} = C_{\kappa}(T)$ is the specific heat. Combining Eqs. (8) and (9), we have that

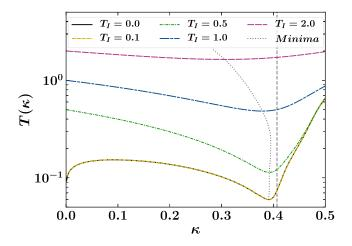


FIG. 8. NLCE results for the temperature of the Gibbs ensemble describing observables after equilibration, following quantum quenches $\kappa_I = 0 \rightarrow \kappa$ within the ANNNI Hamiltonian, for initial thermal states at temperatures $T_I = 0.0, 0.1, 0.5, 1.0,$ and 2.0. For those initial temperatures, minima in $T(\kappa)$ occur at $\kappa_m \approx 0.391, 0.391, 0.392, 0.379,$ and 0.306, respectively. The locus of minima $[\kappa_m, T(\kappa_m)]$ for a large number of initial temperatures T_I is also shown. The vertical dashed lines mark the critical $\kappa_c \approx 0.41$.

$$\frac{dT(\kappa)}{d\kappa} = \frac{A - (\frac{\partial E}{\partial \kappa})_{T(\kappa)}}{C_{\kappa}[T(\kappa)]}.$$
 (10)

All functions in the rhs of Eq. (10) are smooth, and $C_{\kappa}[T(\kappa)] > 0$, because $T(\kappa) > 0$ after the quench. This result shows that $T(\kappa)$ is also a smooth function. Next, we use numerical calculations to explore whether quenches $\kappa_I \to \kappa$ spanning across κ_c produce temperatures $T(\kappa)$ with signatures of the quantum phase transition, as shown to be the case in Sec. IV A for local observables.

Figure 8 shows $T(\kappa)$ for quenches with $\kappa_I = 0 \rightarrow \kappa$ for various initial temperatures T_I , including the ground state of $\hat{H}(\kappa_I)$. For very low initial temperatures $T_I \lesssim 0.1$, the temperatures $T(\kappa)$ after the quench are essentially indistinguishable from those for $T_I = 0$. This fact explains why all the results reported in Sec. IVA are indistinguishable for $T_I = 0$ and $T_I = 0.1$. For those very low T_I , the temperatures $T(\kappa)$ exhibit a low-temperature minimum in the vicinity of κ_c [at $\kappa_m \approx 0.39$, for which $T(\kappa_m) \approx 0.06$]. At $T_I = 0.5$, a temperature at which $T(\kappa)$ after the quench departs from the $T_I = 0$ result, a minimum in $T(\kappa)$ still remains visible close to κ_c . The locus of minima in $T(\kappa)$, shown as a dotted line for a large number of T_I , makes apparent that the minima remain close to κ_c as long as T_I remains low ($T_I \lesssim 1.0$). At higher initial temperatures, the minima depart from κ_c , indicating that the information about κ_c is washed out.

Overall, it is remarkable that, due to the presence of the phase transition (and the corresponding closing of the gap above the ground state), when quenching to the same (ordered) side of the critical point, the effective temperature decreases as the size of the quench increases and κ approaches the critical point. This trend sharply reverses as κ crosses the critical point. Examining Eq. (10) in the context of our numerical results allows us to understand why a minimum develops near κ_c at very low $(T_I \lesssim 0.1)$ and low $(T_I \lesssim 1.0)$ initial temperatures. At the minimum, we have that

$$a = \left(\frac{\partial e}{\partial \kappa}\right)_T,\tag{11}$$

where we define the intensive counterparts of the extensive quantities in Eq. (10) as a = A/L and e = E/L.

The main figure in Fig. 9 shows $(\partial e/\partial \kappa)_T$ versus κ at different temperatures [the inset Fig. 9(a) shows e versus κ at the same temperatures]. For T=0, we also show iTEBD results (the NLCE results do not converge close to $\kappa = \kappa_c$). Notice that, in the region in which the NLCE results converge to the precision mentioned in the introduction of this section, they are indistinguishable from the iTEBD ones. The iTEBD results for $(\partial e/\partial \kappa)_{T=0}$ exhibit a rapid decrease about κ_c [resulting in a singularity in $(\partial^2 e/\partial \kappa^2)_{T=0}$ at κ_c , as shown in the inset Fig. 9(b)], reflecting the nonanalytic behavior of the energy at the (second-order) quantum phase transition. That rapid decrease leaves its signature in the low-temperature behavior of $(\partial e/\partial \kappa)_{T>0}$, and this fact is what makes possible for Eq. (11) to be satisfied close to κ_c for low initial temperatures.

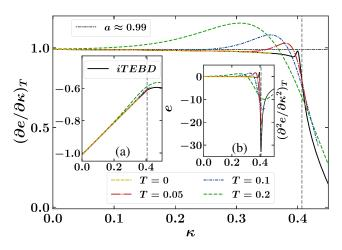


FIG. 9. Thermal equilibrium energy per site e and its derivatives at different T. The main figure shows $(\partial e/\partial \kappa)_T$, inset (a) shows e versus κ at constant temperature, and inset (b) shows $(\partial^2 e/\partial \kappa^2)_T$. Results are shown for different values of T (the main figure and the insets share the legend). The solid (black) curve (T=0) shows the iTEBD results for the ground state, while the other curves show NLCE results. Also depicted in the main figure is $a=\langle \sigma_i^x\sigma_{i+2}^x\rangle_{\hat{\rho}_I}/L\approx 0.99$ for $T_I\lesssim 0.1$. The vertical dashed lines mark the critical $\kappa_c\approx 0.41$.

In Fig. 9, $a = \langle \sigma_i^x \sigma_{i+2}^x \rangle_{\hat{\rho}_i} / L$ is shown as a horizontal line for $T_I \lesssim 0.1$. For those very low initial temperatures, a is very close to 1 ($a \approx 0.99$), since $\kappa_I = 0$ is deep in the ferromagnetic phase, and Fig. 9 shows that the condition $(\partial e/\partial \kappa)_T = a$ is satisfied at $\kappa = 0.39$ for T = 0.05 and at $\kappa = 0.37$ for T = 0.1. Those two temperatures approximately bound the range of effective temperatures after the quench for κ close to κ_c when $T_I \lesssim 0.1$; see Fig. 8. This result explains why the minimum in $T(\kappa)$ versus κ occurs very close to κ_c for $T_I \lesssim 0.1$. Increasing the initial temperature beyond $T_I = 0.1$ increases T but also reduces the value of a. This fact results in the minimum remaining close (and actually slightly approaching) κ_c in Fig. 8 when T_I departs from 0.1 but still remains low ($T_I \lesssim 1.0$). Since the slope of $(\partial e/\partial \kappa)_T$ at the crossing point near κ_c is negative, it follows from Eq. (10) that the extremum in $T(\kappa)$ near κ_c is a minimum.

C. Changing κ_I

Motivated by the results discussed in Sec. III A, we explore next what happens to the thermal equilibrium results after equilibration when one changes κ_I within the ferromagnetic regime, keeping $T_I=0$ fixed. In Fig. 10(a), we show $T(\kappa)$ versus κ for $\kappa_I=-0.2$, 0, and 0.2. As expected from the fact that the initial state remains a nearly perfect ferromagnet, the minima in $T(\kappa)$ close κ_c are robust to the choice of initial κ_I . However, the minimum value of $T(\kappa)$ attained decreases as κ_I approaches κ_c . As a result, the signature of the presence of a quantum critical point in observables after thermalization becomes sharper as $\kappa_I \to \kappa_c$. This fact is apparent in Fig. 10(b), in which we plot $dC_1^{\kappa}/d\kappa$.

Note that, in Fig. 10(a), there is a singularity in $T(\kappa)$ at $\kappa = 0.2$ for $\kappa_I = 0.2$, as well as at $\kappa = 0$ for $\kappa_I = 0$. These are trivial consequences of performing no quench, which

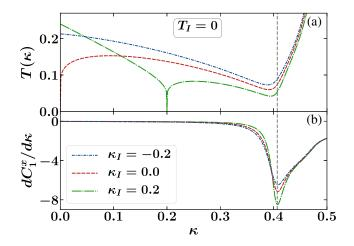


FIG. 10. (a) Equilibrium temperature $T(\kappa)$ and (b) $dC_1^x/d\kappa$ in thermal equilibrium, after quenches $\kappa_I \to \kappa$ from initial ground states of $\hat{H}(\kappa_I)$ for three different values of κ_I . The vertical dashed lines mark the critical $\kappa_c \approx 0.41$.

means that the system remains in the ground state. The fact that $|dT/d\kappa| \to \infty$ at those points follows from Eq. (10) due to specific heat $C_{\kappa}(T \to 0) \to 0$ in the denominator. These singularities have no consequence in the expectation values of observables.

V. PHASE DIAGRAM

Here, we combine results obtained for C_1^x at intermediate times after the quench (from iTEBD calculations), and after equilibration (from NLCE calculations), to identify, in the (κ, Γ) plane, the phase boundary separating the ferromagnetic and paramagnetic phases in the ground state. We estimate κ_c by carrying out quenches $\kappa_I = 0 \rightarrow \kappa$ for different values of Γ (Γ is not changed during the quench). Qualitatively similar results are obtained for other local observables such as C_2^x and m^z and are not reported here.

In Fig. 11, we show κ_c extracted from the extrema of $dC_1^x/d\kappa$ obtained using iTEBD results at t=25 after quenches starting from the ground state and NLCE thermal equilibrium results after quenches starting from the ground state ($T_I=0$) and from an initial temperature $T_I=0.3$. As Γ increases, the NLCE convergence errors are higher for quenches starting from the ground state because the critical point gets closer to $\kappa_I=0$ and the effective temperature after the quench becomes too small (see Fig. 10 and related discussion). This fact is the reason no NLCE points are

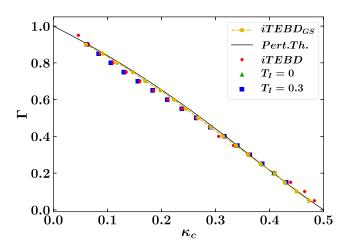


FIG. 11. Phase boundary for the ground-state quantum phase transition separating the ferromagnetic and paramagnetic phases in the (κ, Γ) plane. Unbiased results for the boundary are obtained using ground-state iTEBD [iTEBD_{GS} in the legend, obtained locating the singularity in $(\partial^2 e/\partial \kappa^2)_{T=0}$] and are closely followed by the predictions of second-order perturbation theory (continuous line). The phase boundary is well described by κ_c estimated from the extrema of $dC_1^x/d\kappa$ obtained in finite-time iTEBD calculations after the quench (for t=25) and in the (expected) long-time thermal results obtained using NLCE. In all quenches $\kappa_I=0\to\kappa$, Γ is not changed during the quench, and we show results for $T_I=0$ (iTEBD and NLCE) and for $T_I=0.3$ (NLCE).

reported for quenches with $\Gamma \geq 0.4$ and $T_I = 0$. On the other side of the phase diagram, when Γ is small, the quenches in κ result in fewer excitations ($\Gamma \rightarrow 0$ becomes the classical Ising chain), thereby bringing the thermal equilibrium ensemble about κ_c close to the ground-state critical point. This fact also affects the NLCE convergence, resulting in no NLCE data points for $\Gamma \lesssim 0.2$. The results in Fig. 11 show that both the intermediate-time and (expected) long-time extrema follow very closely the phase boundary calculated using iTEBD for the ground state [locating the singularity in $(\partial^2 e/\partial \kappa^2)_{T=0}$], which is well described by the second-order perturbation theory results.

VI. EXPERIMENTAL TESTS

It is a central aspect of this work that the reported signatures of the quantum phase transitions in the ANNNI model are accessible in state-of-the-art quantum simulator platforms with Rydberg atoms. The ANNNI Hamiltonian (1) can be straightforwardly realized using Rydberg dressing in ultracold atoms in optical lattices [25,26]. Rydberg-dressed atoms exhibit a soft-core interaction potential $J_{i,j}$ = $J_0/[1+(R_{ii}/R_c)^6]$, which is approximately constant below a threshold distance R_c between two atoms and decays quickly beyond the threshold R_c (in a R_{ij}^{-6} fashion as a function of distance $R_{ij} = a|i-j|$, where a is the lattice spacing between the involved spins) [25]. Realizing approximately the ANNNI model with such a soft-core interaction potential requires one to choose the tunable threshold R_c such that $(R_{i,i+3}/R_c)^6 \gg (R_{i,i+2}/R_c)^6$, $(R_{i,i+1}/R_c)^6$ so that $J_{i,i+3} \sim J_0(R_{i,i+2}/R_c)^{-6} \ll J_{i+1}, J_{i+2}$. In such a regime, only nearest- and next-nearest-neighbor couplings have to be taken into account, while further distant ones can be neglected. The relative strength of nearest- and next-nearestneighbor interactions, quantified by $\kappa = J_{i,i+2}/J_{i,i+1} =$ $[1 + (a/R_c)^6]/[1 + (2a/R_c)^6]$ in Eq. (1), can also be varied by tuning R_c relative to the lattice spacing a with the only limitation that $\kappa < 1$. As the targeted quantum critical point $\kappa_c \approx 0.41 < 1$, the reported signatures, therefore, lie within the tunability of the couplings. Let us note that the interaction in the experiment would be of antiferromagnetic nature and not directly of the type required in Eq. (1). However, by performing a rotation $\sigma_l^x \to -\sigma_l^x$ on every other lattice site, e.g., even ones, the Hamiltonian in Eq. (1) maps onto a purely antiferromagnetic spin model and, therefore, to the one which can be realized experimentally. Furthermore, transverse fields can be straightforwardly generated, implying that the full Hamiltonian can be modeled with high accuracy.

It remains to clarify whether also the dynamics of this system can be accessed in the desired regimes, which we now answer in the affirmative. First, Rydberg-dressed atom systems with a large number of spins ($L \approx 200$) were already created in Ref. [25]. The trapping potential for the ultracold quantum gas has only a minor impact when considering Rydberg dressing; it affects the preparation of

the initial condition by limiting the maximal number of spins which can be controllably initialized [25]. Specifically, the fully polarized initial condition we are considering in our work can be prepared with high fidelity as demonstrated in Ref. [26]. Hence, the main point that remains to be addressed is the coherence time, i.e., whether it is possible to identify the proposed signatures before decoherence sets in. In a recent experiment with Rydberg-dressed atoms, timescales $Jt \gtrsim 10$ were achieved, where J denotes the strength of the nearest-neighbor couplings. Consequently, the timescales discussed in Sec. III are in the experimentally accessible regime. We note that also the desired spin-spin correlation functions in Eq. (3) can be measured in the aforementioned experimental systems [26].

VII. TOPOLOGICAL TRANSITIONS

A final question we address next is how generally one can use the previously introduced protocol to locate quantum phase transitions in one-dimensional models. Given the results obtained and insights gained within the ANNNI chain (notice that in Fig. 11 we report results for an entire phase boundary), we expect this protocol to be widely applicable to one-dimensional models with traditional quantum phase transitions. A different question is whether such signatures in local quantities can be used to locate topological quantum phase transitions, as shown for noninteracting models in Ref. [7] (nonlocal quantities can, of course, retain such information in the noninteracting case—see, e.g., Refs. [27,28]). In what follows, we report results from a preliminary exploration of dynamics after quantum quenches about topological transitions in two quantum chaotic models.

First, we explore the quantum phase transition from the Néel to the symmetry-protected topological "Haldane" phase in the spin-1 anisotropic (*XXZ*) Heisenberg chain model. The Hamiltonian for this model reads

$$\hat{H}_{XXZ} = \sum_{i}^{L} (\hat{S}_{i}^{x} \hat{S}_{i+1}^{x} + \hat{S}_{i}^{y} \hat{S}_{i+1}^{y} + \Delta \hat{S}_{i}^{z} \hat{S}_{i+1}^{z}), \quad (12)$$

where $\hat{S}_i^{x,y,z}$ denote the x,y, and z components, respectively, of the spin-1 operator at site i. Four different phases occur in this model when one changes the anisotropy parameter Δ (see, e.g., Refs. [29,30], and references therein). Here, we focus on the transition that occurs upon decreasing Δ from $\Delta\gg 1$, a limit in which \hat{H}_{XXZ} reduces to the spin-1 Ising antiferromagnet. With decreasing Δ , the ground state of \hat{H}_{XXZ} undergoes a quantum phase transition from the antiferromagnet to the Haldane phase at $\Delta_c\approx 1.183$. The Haldane phase is a topological phase, protected by any one of the following three global symmetries: D_2 spin rotation, time reversal, and bond-centered inversion [31]. This transition is of second order and belongs to the 2D Ising universality class [32,33].

In Fig. 12, we show ground-state results for $dC_1^x/d\Delta$, where

$$C_1^x = \frac{1}{L} \sum_{i=1}^L \langle \hat{S}_i^x \hat{S}_{i+1}^x \rangle, \tag{13}$$

and for $dC_1^z/d\Delta$, where

$$C_1^z = \frac{1}{L} \sum_{i=1}^L \langle \hat{S}_i^z \hat{S}_{i+1}^z \rangle, \tag{14}$$

plotted as functions of Δ . As for the local observables shown in Fig. 6 for the ANNNI model, $dC_1^x/d\Delta$ in Fig. 12(a) $[dC_1^z/d\Delta$ in Fig. 12(b)] exhibits a sharp maximum (minimum) at the transition point. We expect this maximum (minimum) to be the precursor of a peak (dip) close to Δ_c after the quantum dynamics generated following the protocol introduced in Sec. II. To test this expectation, we take as the initial state the ground state at large $\Delta_I = 2$ and quench Δ across the neighborhood of Δ_c . Because of the high computational cost of the iTEBD calculations for the spin-1 anisotropic Heisenberg chain, we are able to study dynamics only at short times ($t \le 7$) after the quench. Still, for these short times, Fig. 12(a) [Fig. 12(b)] shows that a peak (dip) appears to develop in $dC_1^x/d\Delta$ ($dC_1^z/d\Delta$) about a Δ^* greater than, but close to, the transition point Δ_c . As t increases, those peaks

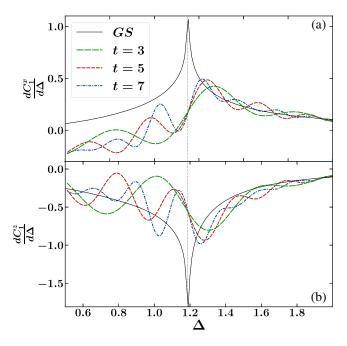


FIG. 12. Signatures of the Néel to Haldane quantum phase transition in the anisotropic XXZ chain. Derivatives with respect to Δ of (a) C_1^x [see Eq. (3)] and (b) C_1^z [see Eq. (14)] at different fixed times after the quench and of the results in the ground state (black solid line). The gray vertical line shows the critical $\Delta_c \approx 1.183$.

sharpen and move toward Δ_c . This result suggests that our protocol can be used to locate this phase transition.

In the spin-1 anisotropic (*XXZ*) Heisenberg chain model, like in the ANNNI model, to locate the phase transition using our protocol we rely on the rapid change of local correlations close to the transition point. Next, we study a model in which at the transition point in equilibrium, due to a symmetry, there is a vanishing change in local correlations. The question then is whether something similar occurs in the quantum dynamics and can be used to locate the transition point.

The model is the bond-alternating Heisenberg model [34]

$$\hat{H} \doteq \sum_{i=1}^{L} (\vec{\sigma}_{2i-1} \vec{\sigma}_{2i} + \eta \vec{\sigma}_{2i} \vec{\sigma}_{2i+1}), \tag{15}$$

where $\vec{\sigma_i}$ are the Pauli matrices (periodic boundary condition implied). This model exhibits a topological transition between two dimerized phases at $\eta_c = 1$, which can be located using a nonlocal string order parameter. Because of

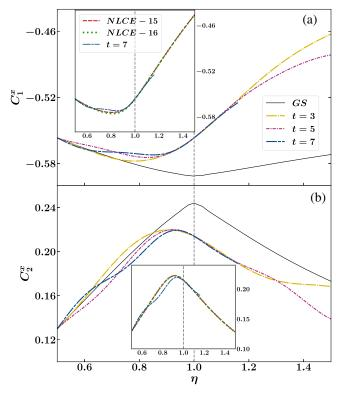


FIG. 13. Behavior of local operators (a) C_1^x and (b) C_2^x about the topological transition at $\eta_c = 1$ in the bond-alternating Heisenberg chain. The main figures display results of the short-time dynamics (obtained using iTEBD) following quantum quenches (see the text for details about the quenches) as well as in the ground state (obtained using iTEBD). The insets show the expected long-time thermal equilibrium results after the quenches evaluated using NLCE to 15 orders (NLCE-15) and 16 orders (NLCE-16), as well as the longest-time result reported in the main figure. All the results exhibit extrema close to the critical point.

the invariance (up to a rescaling) of Hamiltonian (15) under $\eta \to 1/\eta$, one can see that in thermal equilibrium local correlations are symmetric about $\eta_c = 1$. This symmetry means that, so long as the correlations depend on η , they must exhibit a maximum or a minimum at $\eta_c = 1$. In Fig. 13, we show that such is indeed the case for C_1^x and C_2^x , defined in Eq. (3), in the ground state. At $\eta_c = 1$, C_1^x exhibits a minimum in Fig. 13(a), and C_2^x exhibits a maximum in Fig. 13(b). Next, we explore the fate of those extrema in the quantum dynamics.

We quench the parameter η following our protocol in Sec. II, namely, taking the initial state to be the ground state of Hamiltonian (15) for $\eta^I = 0.5$ and studying the time evolution under Hamiltonian (15) with different values of η . Figure 13 shows that extrema occur at η^* close to η_c , both in the short-time dynamics (studied using iTEBD and shown in the main figures) and after thermalization (studied using NLCE and shown in the insets). We note that the position η^* of the minimum in C_1^x (maximum in C_2^x) relative to η_c depends on whether the initial state chosen is the ground state for η^I greater or smaller than η_c . The minimum (maximum) develops at $\eta^* < \eta_c$ for $\eta^I < \eta_c$, as seen in Fig. 13(a) [Fig. 13(b)] and would develop at $\eta^* > \eta_c$ for $\eta^{I} > \eta_{c}$. This behavior is also a result of the invariance (up to a rescaling) of Hamiltonian (15) under $\eta \to 1/\eta$. Hence, our protocol can also be used in this model for which the transition is located directly using the local observables, as opposed to the earlier models for which it was located using derivatives of the local observables.

VIII. SUMMARY AND DISCUSSION

In summary, we have shown that local observables can be used to locate the ferromagnetic to paramagnetic quantum phase transition in the ANNNI chain (a non-integrable model) both at intermediate times after a quench and at long times after thermalization. The initial states for our quenches were chosen to be ground states of the ANNNI chain deep in the ferromagnetic phase. We explored the effect that changing the magnitude of the quench and starting from initial finite-temperature states has in many of our conclusions and showed that our conclusions are robust against those changes. We also discussed potential experimental tests, as well as the applicability of our protocol to detect topological quantum phase transitions.

More generally, the fact that intermediate-time dynamics, following quenches whose initial states are ground states far from a quantum phase transition, provide a way to locate the quantum phase transition is promising for experiments with ultracold quantum gases [3,4] and ions [35,36]. In those experiments, it is usually straightforward to prepare ground states far away from quantum phase transitions, but it is much more challenging to prepare them close to the transitions. The latter is needed to locate the

quantum critical point via traditional measurements of the system in equilibrium. Also, not needing to wait long times to observe signatures of the quantum phase transition in the dynamics after the quench is important, because, due to heating and other undesirable effects, keeping the dynamics coherent in the experiments becomes increasingly challenging as the evolution time increases.

ACKNOWLEDGMENTS

We thank F. Essler and R. Moessner for useful discussions. A. D. thanks S. Bhattacharyya, S. Dasgupta, R. Moessner, and S. Roy for earlier collaborations in related works. A. D. and A. H. acknowledge support from DST-MPI partner group program "Spin liquids: correlations, dynamics and disorder" between MPI-PKS (Dresden) and IACS (Kolkata), and the visitor's program of MPI-PKS. K. M. and M. R. were supported by the National Science Foundation under Grants No. PHY-1707482 and No. PHY-2012145. F. P. is funded by the European Research Council (ERC) under the European Union's Horizon 2020 research and innovation program (Grant Agreement No. 771537). F. P. acknowledges the support of the DFG Research Unit FOR 1807 through Grants No. PO 1370/2-1 and No. TRR80 and the Deutsche Forschungsgemeinschaft (DFG, German Research Foundation) under Germanys Excellence Strategy EXC-2111- 390814868. This project has also received funding from the ERC under the European Union's Horizon 2020 research and innovation program (Grant Agreement No. 853443), and M. H. further acknowledges support by the Deutsche Forschungsgemeinschaft via the Gottfried Wilhelm Leibniz Prize program. This research was also supported in part by the International Centre for Theoretical Sciences (ICTS) during a visit for the program Thermalization, Many body localization and Hydrodynamics (code: ICTS/hydrodynamics2019/11).

APPENDIX A: NUMERICAL CALCULATIONS

1. Infinite-time-evolving block decimation

In this section, we briefly outline details about the iTEBD method. The iTEBD algorithm is based on the infinite matrix-product state (iMPS) representation, which can efficiently represent many-body wave functions with the accuracy controlled by the bond dimension χ (the error decreases rapidly with increasing χ). A general quantum state $|\Psi\rangle$ on a chain with L sites can be written in the following MPS form [10,11]:

$$|\Psi\rangle = \sum_{s_1,...,s_L} A[1]^{s_1} A[2]^{s_2} ... A[N]^{s_L} |s_1,...,s_L\rangle,$$
 (A1)

where $A[n]^{s_n}$ is a $\chi_{n-1} \times \chi_n$ -dimensional matrix and $|s_n\rangle$ with $s_n = 1, ..., d$ is a basis of local states at site n. For any arbitrary state $|\Psi\rangle$ represented in this product basis $|s_1\rangle \otimes \cdots \otimes |s_L\rangle$, one can write

$$|\Psi\rangle = \sum_{s_1,...,s_L} c_{s_1,...s_L} |s_1,...,s_L\rangle.$$

Doing repeated Schmidt decomposition on the state $|\Psi\rangle$, one can get the form for the coefficients $c_{s_1...s_t}$:

$$c_{s_1...s_L} = \sum_{s_1,...,s_N} \Gamma^{[1]s_1} \Lambda^{[1]} \Gamma^{[2]s_2} \Lambda^{[2]} ... \Lambda^{[L-1]} \Gamma^{[L]s_L} , \quad (A2)$$

where Γ 's are rank-3 tensors and Λ 's are positive, real, square-diagonal matrices. After doing the tensor contractions, the structure obtained can be readily identified with a matrix product state as in Eq. (A1).

The size of the tensors χ_i required to represent a state can be shown to be related to the von Neumann entropy S_i of the partition 1...i:i+1...L, as $S_i \leq 2 \ln \chi_i$. If the entropy is area law (as is the case for ground states of one-dimensional gapped systems), χ_i remains finite in the thermodynamic limit.

Using the iTEBD algorithm, one can evaluate the time evolution of a quantum state:

$$|\psi(t)\rangle = \hat{U}(t)|\psi(0)\rangle$$
 (A3)

and use the imaginary time evolution $\hat{U}(\tau) = \exp(-\hat{H}\tau)$ to find the ground state of the Hamiltonian \hat{H} . Using the Trotter-Suzuki decomposition to the first order, one can write

$$e^{(\hat{A}+\hat{B})\delta} = e^{\hat{A}\delta}e^{\hat{B}\delta} + \mathcal{O}(\delta^2),$$
 (A4)

where \hat{A} and \hat{B} are operators and δ is a small parameter. To use this expression, we write the Hamiltonian as a sum of two-site operators of the form $\hat{H} = \sum_i \hat{h}^{[i,i+1]}$ and decompose it as a sum:

$$\begin{split} \hat{H} &= \hat{H}_{\text{odd}} + \hat{H}_{\text{even}} \\ &= \sum_{i \text{ odd}} \hat{h}^{[i,i+1]} + \sum_{i \text{ even}} \hat{h}^{[i,i+1]}. \end{split} \tag{A5}$$

The terms within one partition act on different sites and, thus, commute with each other: $[\hat{h}^{[i,i+1]},\hat{h}^{[i',i'+1]}] = [\hat{h}^{[2i-1,2i]},\hat{h}^{[2i'-1,2i']}] = 0.$

One can approximate the time evolution operator for a very small time slice $\delta t \ll 1$, to the first order, using Eq. (A4), as

$$\hat{U}(\delta t) \approx \left[\prod_{i \text{ odd}} \hat{U}^{[i,i+1]}(\delta t) \right] \left[\prod_{i \text{ even}} \hat{U}^{[i,i+1]}(\delta t) \right], \quad (A6)$$

where

$$\hat{U}^{[i,i+1]}(\delta t) = e^{-i\delta t \hat{h}^{[i,i+1]}}.$$
 (A7)

To determine the suitable δ , one can successively make it smaller to achieve convergence. We use the bond-link dimension $\chi=4000$ to ensure convergence for the longest real-time dynamics results, and the time step used is $\delta=0.01$. The time evolution in Eq. (A3) is obtained by applying the operators $e^{-i\hat{H}_{\rm odd}\delta}$ and $e^{-i\hat{H}_{\rm even}\delta}$ iteratively to the initial state $|\psi(0)\rangle$, which has been previously decomposed in the form of an MPS. After the application of each operator at sites i and i+1 the decomposition (A2) is updated, involving at each step only the transformation of the tensors $\Gamma^{[i]}$, $\lambda^{[i]}$, and $\Gamma^{[i+1]}$ [11,12].

For a translational invariant infinite chain, the state can be written in the form of Eq. (A2), where $\Gamma^{[i]}$ and $\lambda^{[i]}$ are independent of i. Thus, given that the time evolution is generated by two-site operators, only the tensors Γ^A , Γ^B , λ^A , and λ^B have to be updated, where $\Gamma^A = \Gamma^{[2i]}$, $\Gamma^B = \Gamma^{[2i+1]}$, $\lambda^A = \lambda^{[2i]}$, and $\lambda^B = \lambda^{[2i+1]}$.

In our case, in which we also have a next-nearest-neighbor interaction, one can group the sites (merge two neighboring site to one) and proceed with the same algorithm where the local Hamiltonian is now 16×16 instead of 4×4 .

2. Numerical linked cluster expansion

For lattice models in the thermodynamic limit $(L \to \infty)$, NLCE allows one calculate the expectation value of extensive observables \hat{O} per site, $\mathcal{O} = \langle \hat{O} \rangle / L$, as a sum over contributions from all connected clusters c that can be embedded on the lattice:

$$\mathcal{O} = \sum_{c} M(c) \times W_{O}(c), \tag{A8}$$

where $W_O(c)$ is the weight of cluster c and M(c) is the number of ways per site in which one can embed c on the lattice. $W_O(c)$ is computed for each cluster c using the inclusion exclusion principle:

$$W_O(c) = \langle \hat{O} \rangle_c - \sum_{s \in c} W_O(s), \tag{A9}$$

where $\langle \hat{O} \rangle_c$ is the expectation value of \hat{O} in the cluster c and the sum runs over all connected subclusters of c. For the smallest cluster c_0 , $W_O(c_0) = \langle \hat{O} \rangle_{c_0}$.

For each cluster, $\langle \hat{O} \rangle_c = \mathrm{Tr}[\hat{\rho}^c \hat{O}]$, where $\hat{\rho}^c$ is the relevant density matrix in the cluster. For the initial state $\hat{\rho}^c$ is of the form Eq. (4), and for the thermal state used to describe observables after equilibration $\hat{\rho}^c$ is of the form Eq. (5), with their respective Hamiltonians restricted to the cluster c. $\langle \hat{O} \rangle_c$ is calculated numerically using full exact diagonalization.

We use the maximally connected expansion introduced in Ref. [22], in which each cluster c contains all possible bonds between the sites as per the specific Hamiltonian considered. The order of the NLCE is then the number of lattice sites of the largest cluster c considered in the sum (A8). The series is convergent when errors in consecutive orders vanish exponentially fast with increasing order.

For the thermal equilibrium results in the bondalternating Heisenberg model in Sec. VII (Fig. 13), we calculate $\langle \hat{O} \rangle_c$ separately for the bond-alternating Hamiltonian and its reflected configuration in c and average them. This extra step is necessary to restore the translational invariance assumed to build the NLCE used. For this model, in order to calculate the temperatures of the thermal equilibrium ensembles used to describe observables after thermalization, we use energies after the quench that are obtained using iTEBD. With those energies, the temperatures are obtained using a 16-order NLCE calculation. The convergence errors in the calculation of the energy are smaller than 5×10^{-4} for all parameters considered (they are much smaller than 5×10^{-4} for most parameters considered).

APPENDIX B: TRANSVERSE-FIELD ISING CHAIN

The transverse field Ising chain is probably the most studied exactly solvable (integrable) model in the context of quantum phase transitions [1,18]. Its Hamiltonian reads

$$\hat{H} \doteq -\sum_{i}^{L} \sigma_{i}^{x} \sigma_{i+1}^{x} - \Gamma \sum_{i}^{L} \sigma_{i}^{z}.$$
 (B1)

It is the noninteracting limit ($\kappa = 0$) of our ANNNI Hamiltonian [Eq. (1)].

In Fig. 14, we report ground-state results for $C_{1(2)}$ and m_z [Fig. 14(a)] and their derivatives [Fig. 14(b)], across the ferromagnetic to paramagnetic phase transition, which occurs in this model at $\Gamma=1$.

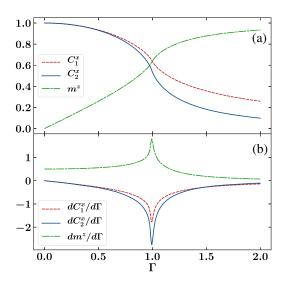


FIG. 14. Ground-state results for (a) $C_{1(2)}^x$ and m_z and (b) their derivatives, as functions of the strength of the transverse magnetic field.

- [1] S. Sachdev, *Quantum Phase Transitions* (Cambridge University Press, Cambridge, England, 2011).
- [2] L. D. E. Carr, *Understanding Quantum Phase Transitions*, 1st ed. (Taylor & Francis, London, 2010).
- [3] I. Bloch, J. Dalibard, and W. Zwerger, *Many-Body Physics with Ultracold Gases*, Rev. Mod. Phys. **80**, 885 (2008).
- [4] T. Esslinger, Fermi-Hubbard Physics with Atoms in an Optical Lattice, Annu. Rev. Condens. Matter Phys. 1, 129 (2010).
- [5] A. Keesling, A. Omran, H. Levine, H. Bernien, H. Pichler, S. Choi, R. Samajdar, S. Schwartz, P. Silvi, S. Sachdev, P. Zoller, M. Endres, M. Greiner, V. Vuletić, and M. D. Lukin, Quantum Kibble-Zurek Mechanism and Critical Dynamics on a Programmable Rydberg Simulator, Nature (London) 568, 207 (2019).
- [6] S. Bhattacharyya, S. Dasgupta, and A. Das, Signature of a Continuous Quantum Phase Transition in Non-equilibrium Energy Absorption: Footprints of Criticality on Higher Excited States, Sci. Rep. 5, 16490 (2015).
- [7] S. Roy, R. Moessner, and A. Das, Locating Topological Phase Transitions Using Nonequilibrium Signatures in Local Bulk Observables, Phys. Rev. B 95, 041105(R) (2017).
- [8] P. Titum, J. T. Iosue, J. R. Garrison, A. V. Gorshkov, and Z.-X. Gong, *Probing Ground-State Phase Transitions through Quench Dynamics*, Phys. Rev. Lett. 123, 115701 (2019).
- [9] M. Heyl, F. Pollmann, and B. Dora, *Detecting Equilibrium* and Dynamical Quantum Phase Transitions in Ising Chains via Out-of-Time-Ordered Correlators, Phys. Rev. Lett. **121**, 016801 (2018).
- [10] G. Vidal, Efficient Classical Simulation of Slightly Entangled Quantum Computations, Phys. Rev. Lett. 91, 147902 (2003); Efficient Simulation of One-Dimensional Quantum Many-Body Systems, Phys. Rev. Lett. 93, 040502 (2004); Classical Simulation of Infinite-Size Quantum Lattice Systems in One Spatial Dimension, Phys. Rev. Lett. 98, 070201 (2007).
- [11] U. Schollwock, *The Density-Matrix Renormalization Group in the Age of Matrix Product States*, Ann. Phys. (Amsterdam) **326**, 96 (2011).
- [12] J. Hauschild and F. Pollmann, Efficient Numerical Simulations with Tensor Networks: Tensor Network Python, SciPost Phys. Lect. Notes 5 (2018).
- [13] M. Rigol, T. Bryant, and R. R. P. Singh, Numerical Linked-Cluster Approach to Quantum Lattice Models, Phys. Rev. Lett. 97, 187202 (2006); Numerical Linked-Cluster Algorithms. I. Spin Systems on Square, Triangular, and Kagome Lattices, Phys. Rev. E 75, 061118 (2007).
- [14] J. M. Deutsch, Quantum Statistical Mechanics in a Closed System, Phys. Rev. A 43, 2046 (1991).
- [15] M. Srednicki, Chaos and Quantum Thermalization, Phys. Rev. E 50, 888 (1994).
- [16] M. Rigol, V. Dunjko, and M. Olshanii, *Thermalization and Its Mechanism for Generic Isolated Quantum Systems*, Nature (London) **452**, 854 (2008).
- [17] L. D'Alessio, Y. Kafri, A. Polkovnikov, and M. Rigol, From Quantum Chaos and Eigenstate Thermalization to Statistical Mechanics and Thermodynamics, Adv. Phys. 65, 239 (2016).

- [18] S. Suzuki, J.-I. Inoue, and B. K. Chakrabarti, *Quantum Ising Phases and Transitions in Transverse Ising Models* (Springer, Heidelberg, 2013).
- [19] M. A. Cazalilla, R. Citro, T. Giamarchi, E. Orignac, and M. Rigol, One-Dimensional Bosons: From Condensed Matter Systems to Ultracold Gases, Rev. Mod. Phys. 83, 1405 (2011).
- [20] M. Beccaria, M. Campostrini, and A. Feo, *Density-Matrix Renormalization-Group Study of the Disorder Line in the Quantum Axial Next-Nearest-Neighbor Ising Model*, Phys. Rev. B 73, 052402 (2006).
- [21] H. Kim and D. A. Huse, *Ballistic Spreading of Entanglement in a Diffusive Nonintegrable System*, Phys. Rev. Lett. **111**, 127205 (2013).
- [22] M. Rigol, Quantum Quenches in the Thermodynamic Limit, Phys. Rev. Lett. 112, 170601 (2014); Fundamental Asymmetry in Quenches between Integrable and Nonintegrable Systems, Phys. Rev. Lett. 116, 100601 (2016).
- [23] M. Rigol, V. Dunjko, V. Yurovsky, and M. Olshanii, Relaxation in a Completely Integrable Many-Body Quantum System: An Ab Initio Study of the Dynamics of the Highly Excited States of 1D Lattice Hard-Core Bosons, Phys. Rev. Lett. 98, 050405 (2007).
- [24] L. Vidmar and M. Rigol, *Generalized Gibbs Ensemble in Integrable Lattice Models*, J. Stat. Mech. (2016) 064007.
- [25] J. Zeiher, R. van Bijnen, P. Schau, S. Hild, J.-Y. Choi, T. Pohl, I. Bloch, and C. Gross, *Many-Body Interferometry* of a Rydberg-Dressed Spin Lattice, Nat. Phys. 12, 1095 (2016).
- [26] J. Zeiher, J.-y. Choi, A. Rubio-Abadal, T. Pohl, R. van Bijnen, I. Bloch, and C. Gross, *Coherent Many-Body Spin Dynamics in a Long-Range Interacting Ising Chain*, Phys. Rev. X 7, 041063 (2017).
- [27] Q. Wang and H. T. Quan, Probing the Excited-State Quantum Phase Transition through Statistics of Loschmidt Echo and Quantum Work, Phys. Rev. E 96, 032142 (2017).
- [28] C. B. Dağ, L.-M. Duan, and K. Sun, *Topologically Induced Prescrambling and Dynamical Detection of Topological Phase Transitions at Infinite Temperature*, Phys. Rev. B **101**, 104415 (2020).
- [29] W. Chen, K. Hida, and B. C. Sanctuary, *Ground-State Phase Diagram of s* = 1 *XXZ Chains with Uniaxial Single-Ion-Type Anisotropy*, Phys. Rev. B **67**, 104401 (2003).
- [30] Y. Heng Su, S. Y. Cho, B. Li, H.-L. Wang, and H.-Q. Zhou, Non-local Correlations in the Haldane Phase for an XXZ Spin-1 Chain: A Perspective from Infinite Matrix Product State Representation, J. Phys. Soc. Jpn. 81, 074003 (2012).
- [31] F. Pollmann, E. Berg, A. M. Turner, and M. Oshikawa, Symmetry Protection of Topological Phases in One-Dimensional Quantum Spin Systems, Phys. Rev. B 85, 075125 (2012).
- [32] T. Sakai and M. Takahashi, *Finite-Size Scaling Study of s* = 1 *XXZ Spin Chain*, J. Phys. Soc. Jpn. **59**, 2688 (1990).
- [33] K. Nomura, Spin-Correlation Functions of the s = 1 Heisenberg-Ising Chain by the Large-Cluster-Decomposition Monte Carlo Method, Phys. Rev. B **40**, 9142 (1989).

- [34] K. Hida, Crossover between the Haldane-Gap Phase and the Dimer Phase in the Spin-1/2 Alternating Heisenberg Chain, Phys. Rev. B **45**, 2207 (1992).
- [35] D. Leibfried, R. Blatt, C. Monroe, and D. Wineland, *Quantum Dynamics of Single Trapped Ions*, Rev. Mod. Phys. **75**, 281 (2003).
- [36] R. Islam, E. E. Edwards, K. Kim, S. Korenblit, C. Noh, H. Carmichael, G.-D. Lin, L.-M. Duan, C.-C. J. Wang, J. K. Freericks, and C. Monroe, *Onset of a Quantum Phase Transition with a Trapped Ion Quantum Simulator*, Nat. Commun. **2**, 377 (2011).